





QUESTIONNAIRES FOR WAVE 1 OF THE NINE-YEAR COHORT OF GROWING UP IN IRELAND

Table of Contents

Introduction	1
Mother / Lone Father Questionnaire	7
Prompt cards for Mother / Lone Father's Questionnaire	
Mother / Lone Father – Supplementary Questionnaire	91
Father / Partner Questionnaire	96
Prompt cards for Father/Partner's Questionnaire	
Father /Partner – Supplementary Questionnaire	114
Mother/ Lone Father Questionnaire – Twin Module	120
Father / Partner Questionnaire Twin Module	
Child Main Questionnaire	139
Prompt cards for - Child's Questionnaire	
Child Core Sensitive Questionnaire	
Self-Complete Questionnaire for 9 year olds (Mum)	158
Self-Complete Questionnaire for 9 year olds (Dad)	161
Self-Complete Questionnaire for 9 year olds - (Mum's Partner)	164
Self-Complete Questionnaire for 9 year olds - (Dad's Partner)	167
Teacher-On-Pupil Questionnaire	170
Teacher-On-Self Questionnaire	174
Principal's Questionnaire	179
Consistency checks in the Mother / Lone Father Questionnaire	185
Consistency checks in the Father / Partner Questionnaire	189
Consistency checks in the Child Main Questionnaire	190

1. Introduction

Interviews were carried out using a mixture of CAPI (Computer Assisted Personal Interviewing) and PAPI (Paper and Pencil Personal Interview). This document includes all the questionnaires used in the Study (both household and school) in their original paper format. The question numbers in the questionnaires refer to the numbers in the main nine year data file which accompanies this documentation.

The main household interviews for this study were carried out in respondents' homes by trained interviewers and were administered using a laptop, otherwise known as Computer Assisted Personal Interviewing, or CAPI (computer model: IBM Thinkpad, Lenovo X60). Each question appeared on the computer screen for the interviewer to read out with space for an answer option to be recorded. Answers are principally recorded by entering the number associated with the selected answer option using the keyboard. Answers can, however, also be recorded using an integral mouse or by entering free text where appropriate. The questionnaire was programmed using BLAISE software. This program facilitated the routing of questions (skipping non-applicable questions etc.) and the inclusion of hard and soft cross-variable and range checks to alert interviewers to improbable or impossible answers or conflicts between answers. The full list of hard and soft checks is given in Section XX of this document.

Respondents were shown an extensive range of prompt cards with the available answer options. These were important for longer lists of options or items in a scale, and were particularly important for more sensitive questions.

Interviews could also be suspended and returned to at later time according to the requirements of the respondent, for example if an unexpected visitor called to the house during an interview. Completed interviews were outputted as ASCII files from BLAISE, were encrypted and uploaded to a dedicated server in the ESRI by the interviewers across the phone line. They were then de-crypted and rebuilt to produce an SPSS file for preliminary analysis of the data.

All school questionnaires, the Principal, Teacher on Self and Teacher on Pupil were completed on a PAPI basis with the questionnaires being left with the relevant respondents and collected by the interviewer at an agreed date.

Thirteen questionnaires for the nine year phase of the *Growing Up in Ireland* are discussed in the current document. Some questionnaires are divided into modules of questions according to topic. A short description is given for each of the questionnaires below along with their related modules and then the questionnaires themselves are given in full.

1

Some variables appear in the data file that are not in the questionnaires. These variables are discussed in another document, the *Derived Variables Report*, and are variables that were derived by the study team, after data collection was complete, for the purposes of analysis.

Mother/Lone Father Questionnaire

Interviews were conducted with both parents/guardians of the Study Child (where resident). The mother was usually the 'main' respondent and the father or mother's partner was usually the 'Father/Partner' respondent. The bulk of the questions were asked in the Mother/Lone Father questionnaire as this was deemed to be the person with most knowledge about the child. Such questions pertained to the household composition, child's birth, child's health, household income etc. The Mother/Lone Father questionnaire consists of 11 sections with each module broadly equating to a domain of interest. Each section is further decomposed into general areas of interest based on constellations of questions:

Section A - Household information

Background information which includes the Household Grid with information (sex, DOB, relationship to main caregiver, relationship to child, principal economic status) on each member of the household.

Section B - Child's Health

This module focuses on the current and past health of the Study Child, including prenatal care and details of the birth.

Section C - Child's Use of Health Services

This section addresses the Study Child's healthcare utilisation including healthcare requirements and perceived barriers to access, hospital visits and contact with healthcare professionals.

Section D – Child's Diet and Exercise

This section asks the parent/guardian about the Study Child's eating and exercise habits.

Section E – Respondent's Health

This section focuses on the respondent's own health, in particular any chronic health conditions

Section F – Respondent's Lifestyle

This section focuses on the respondent's smoking and drinking habits

Section G - Child's Activities

This section focuses on the amount of time spent engaged in leisure-time activities.

Section H - Child's Emotional Health and Wellbeing

This section focuses on important aspects of the Study Child's emotional health and wellbeing. Firstly, the section explores (negative) life events *ever* experienced by the Study Child, parental perceptions of different aspects of the Study Child's behaviour, with a focus on both strengths and difficulties, and a measure of the Study Child's temperament.

Section J – Child's Education; Past and Current

This section focuses on childcare, education (as well as parental knowledge of and involvement in); parental perceptions of Study Child's school performance and future expectations; knowledge of Study Child being bullied; identification and diagnosis of specific learning difficulty, communication or coordination disorder experienced by the Study Child.

Section K – Family Context

This section deals with the family context in which the Study Child lives, including the parent relationship with the Study Child, discipline practices, time spent as a family doing activities, work-life balance, religiosity.

Section L – Socio-demographics

This section records details on background characteristics of the household and / or Mother/ Lone parent respondent, including information on household income.

Section M - Neighbourhood and Community

In this section we record some background details on the characteristics of the neighbourhood or community of the Study Family. And family/parent connections

Mother /Lone Father Questionnaire – Sensitive supplement

The questions in the supplementary section are considered more sensitive than those in the main questionnaire and are included in a separate module for the respondent to self-complete on a PAPI basis – though some respondents chose to have it administered by the interviewer. Interviewers were instructed that they could do so on request by the respondent provided no-one other than the respondent was present at the time of interview. The completed questionnaire was sealed in an envelope by the respondent and returned to the interviewer who passed it back, unopened to the Study Team. The questions cover issues about the marital relationship, marital conflict, experience of depression, feelings over the last week, use of drugs, and questions about a non-resident parent (if appropriate).

Father/Partner Questionnaire

This instrument was administered to the spouse or partner of the Mother / Lone Father. The questionnaire was a substantially reduced version of the Mother / Lone Father instrument, focusing exclusively on the factual information and characteristics of the father as well as the relationship between himself and the Study Child. The questionnaire comprises the following modules:

Section A – Introduction

Section B - Respondent's Health

This section asks some questions about the respondent's current health

Section C – Respondent's Lifestyle

Section D – Family Context

The main focus of this section is on the Father's relationship with the Study Child

Section E - Sociodemographics

This section records details on background characteristics of the Father/Partner, including educational attainment, literacy and numeracy skills, economic status, citizenship and ethnicity.

Father/Partner Questionnaire – Sensitive Supplement

The Father/Partner Sensitive supplementary questionnaire contains the same questions and is administered in exactly the same way as the Mother/Lone Father

Child Main Questionnaire

The main section of the child's questionnaire was administered to the Study Child by the interviewer, using CAPI, in the presence of the child's parent / guardian. The child's main questionnaire covered the following topics:

Section A - School

This section focuses on participants' perceptions of aspects of their current school life, such as academic performance and liking of various subjects.

Section B - Food

Section C - Activities

Section C is concerned with investigating how children spend their time away from school and whom they spend it with. It includes closed and open-ended questions so that some questions specifically ask, for example, about computer use or sports, while another allows the participant to specify his/her favourite pastime or hobby. The specific variables of interest for each question are listed below:

Section D - Likes and Dislikes

In addition to a number of closed questions, this section includes a number of open-ended questions that assess children's likes and dislikes. A wide range of interesting, mainly descriptive data, is gathered in this part of the questionnaire.

Child Core Sensitive Questionnaire

The second part of the child's questionnaire recorded more sensitive information and as with the caregiver sensitive questionnaires, was done on a PAPI basis. The purpose of the self-completion format was to allow the child to complete the instrument in confidence and privacy, whilst always being in the presence of the parent / guardian. The parent / guardian was shown a blank copy of the questionnaire to allow him/her to see the questions being asked of the child. Completed questionnaires were not shown to the parent / guardian. As with the adult sensitive questionnaires they were placed in an envelope by the respondent (child), sealed and handed to the interviewer. It was made clear in the information sheets provided in advance of recruitment (as well as by the interviewer before the interview took place) that the completed questionnaire would not be shown to the parent / guardian. The Study Child (and parent/guardian) were however, told in advance of the child's questionnaire being completed that if the interviewer identified or recorded something which caused the concern about the child's safety or well-being the Study Team might have to discuss it with someone who could help.

Section A - Where You Live

Section B - School

This section initially focuses on participants' feelings towards school and teacher and experience of bullying.

Section C - Family

Child Sensitive Supplements – Mum, Dad, Mum's Partner and Dad's Partner

Further sensitive questions pertaining to a participant's mum, dad, mum's partner (if living in the same home as the Study Child) and dad's partner (if living in the same home as the Study Child), where applicable, are contained in separate additional sheets. These are completed after the main and core sensitive questionnaires and the relevant sheets are provided to the Study Child after the interviewer consults with the main caregiver. The questions and format of each of these additional sheets is the same, apart from a slight variation in wording as it relates to the relevant caregiver. The child was asked (in respect of each relevant caregiver) about encouragement of performance at school, Getting along with that caregiver, Parenting Style Inventory II (Adapted), caregiver's reaction to 'bold' behaviour.

Teacher-on-Child Questionnaire

In addition to the teacher-on-self questionnaire, each teacher was asked to self-complete a separate questionnaire for each Study Child in his/her class. The teacher-on-pupil questionnaire focused on the individual Study Child including the Study Child's behaviour, and teacher's assessment of school preparedness and ability. In some cases, the Principal was also a teacher of the Study Child. The teacher was asked to complete the Strengths and Difficulties Questionnaire in respect of each child as well as questions around the individual child's characteristics, school attendance, educational performance relative to other pupils etc.

Teacher-on-Self Questionnaire

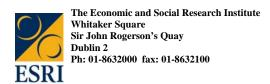
The teacher filled out only one of these questionnaires. The purpose was to record background details on the teacher him/herself such as age, gender, qualifications, teaching method adopted in class, etc. In addition, the teacher-on-self questionnaire recorded information at classroom-level on topics such as curriculum, teacher's homework policy, teaching methods and class composition. This questionnaire is filled out on a self-completion basis.

Principal's Questionnaire

The Principal was asked to complete one questionnaire which recorded details in respect of the school. In addition to capturing basic demographic information such as the number of pupils and the number of staff, the questionnaire measured a variety of important school-level variables such as the adequacy of facilities and resources, the prevailing value system and ethos of the school, as well as various aspects of school climate. This information will be of value in performing between-school comparisons of educational outcomes. Information collected from the Principals included personal information, staffing resources, classroom provision, adequacy of school facilities and resources, ethos of the school, school attendance levels, disciplinary policy in the school, perception of general school climate etc. The questionnaire was completed on a PAPI basis.

The complete set of questionnaires is laid out below. These should be used in conjunction with the dataset, taking account of the caveats laid out in other documents (e.g., where data has been anonymised and the answer categories are not as they appear in the questionnaire).

Mother / Lone Father Questionnaire







GROWING UP IN IRELAND - the national longitudinal study of children STRICTLY CONFIDENTIAL **MOTHER or LONE FATHER QUESTIONNAIRE**

AREA		НО	JSEHOLD		RESPONDENT	
Interviewe	er Name		Interv	iewer Numb	er	
Time Secti	on Started		(24 hour clo	ock) Da	te mth	year
you about governmenthrough the Family Aff represente Economic	Growing Up in Interest of the Maintenance of the Maintenance of the Maintenance of the Central of the Steering Social Researce	reland - the Nati hildren in Ireland dinister for Child entral Statistics ng Group which och Institute (ESI	ional Longitu The Depart Iren (OMC) in Office. Th oversees th RI) and The	udinal Study ment of Hea n association ne Departme ne study. A Children's F	of Children. The Ith & Children is nowith the Deparent of Education group of reseases arch Centre	I am contacting is is a major new funding the study tment of Social & and Science is chers led by the at Trinity College ear-olds and their
school. You seeking to him / herse	ou signed a conso interview the pa	ent form saying arents / guardiar terview with the	that you wou ns of <name parents / gua</name 	ıld be happy of 9-year-ol ardians and	to participate in d Study Child> a child will take ab	ough your child's the study. We are and also the child out 1 hour and 40
						dence and will not d with you or your
		A.	INTRODUC	TION		
A1. Are vou	ı the legal parent / g	guardian of the Stu	ıdv Child who	usually provi	ides the most care	to him / her.
, , , , , , , , , , , , , , , , , , , ,		□1	-			
A1a. Are yo	ou in a position to a	answer in respect	of the Study C	hild	iew, reschedule	
A2. Int: Reco	ord gender of parent	1 Male		Female	2	
Child? [Into A. Biological B. Adoptive C. Step-motl D. Foster mo E. Grand pa F. Aunt/unclo G. Other rela	Card A3] Looking at erviewer codes only I mother / father mother / father her / step-father / paother / father rent	if other persons are	present at the	time of intervi		to the Study

Household Composition

A4. Ho	section, I would w many peoplers of this house	le in	tota	•	ng yours		•								ly as
;] (each member a) their gender b) their Date of c) if DOB not a d) their relation e) tick one box	? f Birt <i>vailal</i> nship	h (I ble -	OOB) • their age l the child's	last birth mother /	day or lone	e father an		dy (Chilo	1?				
		(A))	(B)	(C)		(D)				(E) (Card	A5E		
No.	First name/Initial	Sex	х	Date of Birth	If DOB not available	TO mot	onship of each her/lone father ationship Codes A5D	and child.	loc	cation	aining	yed	_	ties	
Person No.	INT: Put respondent (mother / lone father) on line 1 and Study Child on line 2	М	F	dd mm yr	Age last birthday	Person No.	A5D1 R'SHIP TO: Mother/lone father	A5D2 R'SHIP TO: Study Child	Pre-school	School/Education	At Work / Training	Unemployed	Retired	Home Duties	Other
1		1	2		yrs	1	////				\square_3	□ 4	<u></u>	<u></u> 6	<u></u>
2		1	2		yrs	2		////	\square_1	\square_2	\square_3	□ 4	□ 5	\Box_6	□ 7
3		1	2		yrs	3			\square_1	\square_2	\square_3	□ 4	<u></u> 5	\Box_6	□ ₇
4		1	2		yrs	4			\square_1	\square_2	\square_3	□ 4	□ 5	\Box_6	□ 7
5		1	2		yrs	5			\square_1	\square_2	\square_3	□ 4	□ 5	\Box_6	\square_7
6		1	2		yrs	6			\square_1	\square_2	\square_3	□ 4	□ 5	\Box_6	\square_7
7		1	2		yrs	7			\square_1	\square_2	\square_3	□ 4	□ 5	\Box_6	□ 7
8		1	2		yrs	8			\square_1	\square_2	\square_3	□ 4	□ 5	\Box_6	□ 7
9		1	2		yrs	9			\square_1	\square_2	\square_3	□ 4	□ 5	\Box_6	\square_7
X1a. Wa	wer: Mother of thild should be of the study Child>	on lin	e 2 igle		triplet etc	. Singl			\dashv^-	<u> </u>	riple twin (— ⁻]₃ tionn	aire	
	es the twin or tr						/es)]]		2				
T	es <study and<="" child="" if="" name="" not,="" td=""><td></td><td></td><td></td><td></td><td></td><td></td><td>No </td><td></td><td></td><td></td><td></td><td></td><td></td><td></td></study>							No							
X1e. Co	uld I ask about t	the st	udy	child's twin	. Is he or	she: [Deceased	₁ Live	s els	ewhe	ere	□2	2		

Time Section Ended

(24 hour clock)

Now I would like to ask you a few questions regarding the Study Child's health.

B. CHILD'S HEALTH
B1. How much did the Study Child weigh at birth?PoundsOunces OR
KilosGrams Don't know . \square_{99}
B2. [Show Card B2] Looking at Card B2, was the Study Child born late, on time or early?
Late birth (42 weeks or more) □1 On time (37-41 weeks) □2 Somewhat early (33-36 weeks) □3 Very early (32 weeks or less) □4 Don't know □5
B3. [Show Card B3] Looking at Card B3, what was the mode of delivery? [Int. Use codes only]
A. Normal birth
B4a. Did the Study Child have to go to a Neonatal Intensive Care Unit or Special Care Nursery after he/she was born?
Yes
B4b. [Show Card B4b] Looking at Card B4b, how old was Study Child when he/she came home from hospital (care)?
Less than 1 week □1 3-6 months □5 1-4 weeks □2 7-12 months □6 5-8 weeks □3 More than 12 months □7 9-12 weeks □4 Don't Know □8
B5. [Int. If respondent is biological mother] Did you smoke during your pregnancy with the Study Child?
Never
B6. About how many did you smoke per day?
1-5 /day ☐₁ 6-10 /day ☐₂ 11-25/day ☐₃ 26 or more/day ☐₄
B7. [Int. If respondent is biological mother] Did you consume alcohol during your pregnancy with the Study Child
Never
B8. Was the Study Child ever breastfed, even if only for a short time?
Yes
B9. For how many months or weeks was the Study Child breastfed?
months weeks Don't Know / Can't Remember
B10. [Show Card B10] Looking at Card B10, In general, how would you describe the Study Child's health in the past year?
Very healthy, no problems

B11. Does the Study Child have any on-going chronic physical or mental health problem, illness or disability?
Yes
B12. What is the nature of this problem, illness or disability? Please describe as fully as possible. [Int Please record diagnosis, not symptoms of the problem]
B13. Since when has the Study Child had this problem, illness or disability?(mth)(year)
B14. Is the Study Child hampered in his/her daily activities by this problem, illness or disability?
Yes, severely ☐₁ Yes, to some extent ☐₂ No ☐₃
B15. In addition to what we have just discussed has the Study Child ever at any time in the past had any chronic physical or mental health problem, illness or disability? Yes
B16. What was the nature of this problem, illness or disability? Please describe as fully as possible. [Int please record diagnosis, not symptoms of the problem]
B17. Most children have accidents at some time. Has the Study Child ever had an accident or injury that required hospital treatment or admission? Yes
B18. How many separate accidents has the Study Child ever had that required hospital treatment or admission? accidents
B19. How many of these accidents involved bone fractures or breaks?
Time Section Ended (24 hour clock)
C. CHILD'S USE OF HEALTH SERVICES
Now I'd like to ask you some questions about the Study Child's use of health services, visits to the doctor, dentist and so on.
C1. About how many nights has the Study Child spent in hospital over his/her lifetime? (Exclude at time of birth) [Int. if none, write none do not leave blank]nights
C2. In the last 12months how many visits has <study child=""> made to the A&E (Accident and Emergency) department of a hospital? visits [Int. if 'none' write 'none' do not leave blank]</study>
C3. In the last 12 months, how many times have you seen, or talked on the telephone with any of the following about the Study Child's physical, emotional or mental health? [Int. if 'none' write '0' do not leave blank]
N times Don't know Refused A general practitioner (GP)
Another medical doctor e.g. in a hospital
Other professional, psychologist, psychiatrist, counsellor etc

C4. Was there any time in the treatment for a health proble			Study Child needed n	nedical care or
Yes N	O2	Don't know[₃ Refused	🗀 4
C5. Why did the Study Child [int: please tick yes or no in re		e or treatment? Was		
a) You couldn't afford to pay b) The necessary medical care c) You could not take time off of the could not take time of the could not take time of the could not take to pay the could not take the could not take to pay the could not take time off of the could not take time of the could no	e wasn't available or acces work to visit the doctor if the problem got better . doctor	ssible to you		
C6. Was there any time in the or treatment but he /she did	e last 12 months when, i not receive it?	in your opinion, the	Study Child needed a	dental examination
Yes	02	Don't know[_₃ Refused	🗀 4
C7. Why did the Study Child [Int: Please tick yes or no in re	not get the dental exam	ination or treatment	? Was this because	
a) You couldn't afford to pay b) The necessary dental care v c) You could not take time off v d) You wanted to wait and see e) Study child refused / fear of f) Study child still on the waitin g) Other (specify)	wasn't available or access work to visit the dentist if the problem got better . dentist	sible to you		
C8. Does the Study Child bru	ush his/her teeth at least	once per day?	Yes □1	No□2
C9. Which of the following b	est describes how regul	arly the Study Child	visits the dentist?	
At least once a year Once every two years Once every three years	<u></u>		lem[
C10. Does the Study Child correction?	urrently have, or at any t	time in the past had,	any sort of sight pro	blem requiring
Yes, currently		past	No	
C11. [Show Card C11] Lookin so, what? [Int. Tick all tha		Study Child ever bee	n given any treatmen	t for the problem? I
A. Laser treatment B. Surgical operation C. Patch	□₁ D. Glasses□₂ E. Other, pleas□₃ F. No treatmer	se specify		
C12. Does the Study Child correction?	urrently have, or at any t	time in the past had,	any sort of hearing p	roblem requiring
Yes, currently	Yes, in the	past	No3	
C13 [Show Card C13] Lookin so, what? [Int. Tick all that apply] A. Hearing aid	g at Card C13, has the S	tudy Child ever bee	n given any treatmen	
C. Cochlear implant		п		<u>L</u> b

yes a little or yes a lot?			
No Yes, a little	Yes, a lot	₃ Don't kr	now□4
C15. [Show Card C15] Looking at Card C15, in which are does the Study Child have? [Int: Tick all that apply. If child			speech proble
A. Reluctant to speak	F. Voice sounds ur	nusual	6
B. Speech not clear to the family		ers	
C. Speech not clear to others			
D. Difficulty finding words			
C16. Does the Study Child usually require ongoing sup			······□]99
Yes	port to be uble to if	iove urouna.	
C17. What supports does the Study Child require? [Int.	Tick ves or no for ea	chl	
Yes No			
A. Braces			
B. Crutches		dy Child need the get around in the	
	-		
D. Wheelchair	Yes	₁ No	🔲 2
E. Other (specify)			
C19. Is Study Child right or left-handed?	nt handed□₁	Left handed	2
D. O.I.II. DIO DIE	T AND EVED 010		
D1. [Show Card D1] Looking at Card D1, in the last 24 ho	T AND EXERCIS		wing foods one
drinks once, more than once, or not at all?	ours has the Study	Cilila fiad the folio	wing loous and
armito orios, moro than orios, or not at an	More	than Not	Don't
	Once On	ce At All	know
A. Fresh fruit		<u>2</u>	🗀₄
B. Fruit juice			🗀₄
C. Meat / Chicken / Fish]2]3	🔲 4
D. Eggs] ₂] ₃	🔲 4
E. Cooked vegetables		<u>]</u> 2	🗀 4
F. Raw vegetables or salad			
G. Meat pie, hamburger, hot dog, sausage or sausage roll		_	
H. Hot chips or French fries			
I. Crisps or savoury snacks			
J. Bread			— :
K. Potatoes/ Pasta/ Rice			
L. Cereals			
M. Biscuits, doughnuts, cake, pie or chocolate			
N. Cheese/yoghurt/ fromage frais			
O. Low fat Cheese/ low fat yoghurt			
P. Water (tap water / still water/ sparkling water)			
Q. Soft drinks / minerals / cordial / squash (not diet)			
R. Soft drinks / minerals / cordial / squash (diet)		<u> 2</u> 3	
S. Full cream milk or full cream milk products			🗀 4
T. Skimmed milk or skimmed milk products		<u> </u> 2	
D2. [Show Card D2] Looking at Card D2, If codes S or T a			
Approximately, how much milk did the Study Child drin of all milk full cream and skimmed that was drunk.	ik in the last 24 hou	rs? [Int: This refer	s to the total ar
Up to ½ pint (Approx ¼ litre)			
½ to 1 pint (Approx ¼ nite)			
1- ½ pints (Approx ½ - 1litre)			
1- /2 piillo (Appiox /2 - Iille)			

C14. Do you have any concerns about how the Study Child talks and makes speech sounds? Would you say no,

D3. Does the Study Child usually have something to eat before going to school? Yes _1 \ \ \ \ \ \ \ \ \ \ \ \ \ \ \ \ \ \
D4. [Show Card D4] Looking at Card D4, which of the following does he/she usually eat? [Int. Tick all that apply]
A. Cereal
D5. Does the Study Child usually have a meal in the evening during the week?
Yes
D6. [Show Card D6] Looking at Card D6, who would usually eat with the Study Child at that meal [Int. Tick all that apply]
A. Father
D7. Does the Study Child usually sit at a table for this meal? Yes No 2
D8. [Show Card D8] Looking at Card D8, is the Study Child on any type of special diet e.g. vegetarian, vegan, coeliac etc.? No
Yes, vegetarian
Yes, vegan
time of interview]
D10. [Show Card D10] Looking at Card D10, how many times in the past 14 days has the Study Child done at least 20 minutes of exercise hard enough to make him / her breathe heavily and make his / her heart beat faster? (Hard exercise includes, for example, playing football, jogging, or fast cycling). Include time in physical education class.
none □1 1 to 2 days□2
3 to 5 days
6 to 8 days
D11. [Show Card D11] Looking at Card D11, how many times in the past 14 days has the Study Child done at least 20 minutes of light exercise that was not hard enough to make him / her breathe heavily and make his / her heart beat fast? (Light exercise includes, walking or slow cycling) Include time in physical education class. none
9 or more days
D12. [Show Card D12] How far away is the school from the Study Child's home (one-way distance)?
Less than ½mile (1km)

D13. How does the Study Child usually (a) go to school and (b) come home from school? [Int tick one box in Col A and B]	
A. Going B. Coming home	
1. He/she walks	
2. By public transport	
3. School bus/coach	
4. By car	
5. Rides a bicycle	
6. Other (please describe)	
D14. How long does it usually take the Study Child (a) to go to school (b) to come home from school? [Int. tick one box on Col A and Col B]	
A. Going B. Coming home	
Less than 5 mins	
5-less 10 mins	
10-less 20 mins	
30 mins or more	
Time Section Ended (24 hour clock)	
E. RESPONDENT'S HEALTH	
Now I'd like to ask you some questions about your own health.	
E1.In general, how would you say your current health is?	
Excellent	
Very Good	
Good	
Poor	
E2. Do you have any on-going chronic physical or mental health problem, illness or disability?	
22. Do you have any on-going chrome physical of mental health problem, niness of disability:	
Yes № No	
E3. What is the nature of this problem, illness or disability? Please describe as fully as possible. [Int. please record diagnosis – not symptoms of the problem.]	
E4. Since when have you had this problem, illness or disability?(mth)(year)	
E5. Are you hampered in your daily activities by this problem, illness or disability?	
Yes, severely ☐₁ Yes, to some extent ☐₂ No ☐₃	
E6. Do you currently or have you in the past suffered from any chronic illness or disability which made it defor you to look after the Study Child?	<u>ifficult</u>
In the past□ ₁ Currently□ ₂ No□ ₃	
E7. Does anyone in your household CURRENTLY have any chronic illness or disability which adversely affected the Study Child?	<u>ects</u>
Yes No 2	
E8. What is the relationship of that person to the Study Child? [Tick all that apply]	
Parent 1 Brother / Sister 2 Other relative 3 Non relative 4	
E9. Is the family (you, your spouse/partner and child(ren)) covered by a medical card?	
Yes, full card	

E10. Does the family have priva	ite medicai insurance?		
Yes, in full □1	Yes, partially	No	Don't Know □₄
E11. Does that insurance include	de the cost of GP visits?		
Yes, in full	Yes, partially □ ₂	No3	Don't Know
E12. Can I just check, are you o	currently pregnant?	Yes □ ₁	No2
E13. Approximately how many	weeks?	weeks	
	F. RESPONDENT'S	LIFESTYLE	
Now I'd like to ask you some			
F1. Do you currently smoke dai			
Daily	Occasionally	. <u>_</u> ₂ Not at all <u></u>	3
		2. Have you ever smo	ked? Was it: nally □₂ Never □₃
			1411y3
F3. About how many cigarettes	•	a average each day? ss than 1 on average]	
	[int. enter o mes	s than I on average]	
F4. Does anyone smoke in the	same room as the Study Child	•	
Yes, on a regular basis \square_1	Yes, on an occasional basis	s□₂ Never .	3
F5. [Show Card F5] Looking at (alcohol?	Card F5, which of the following	best describes how	often you usually drink
Never		· 🔲 1	
Less than once a month		·	
1-2 times a month 1-2 times a week		=~1	
3-4 times a week		<u></u>	
5-6 times a week		= °1	
Every day			
If currently drink alcohol between F6. And in an average week, ho	everyday and once or twice a we w many pints of beer, glasses	eek ask: of wine, measures of	spirit would you drink?
Pints of Beer	Glasses of Wine	Measures of Spirits	
F7. [Show Card F7] Looking at C	card F7, do you think that you a	ire:	·
Very underweight			
Moderately underweight			
Slightly underweight About the right weight		— -	
Slightly overweight			
Moderately overweight		6	
Very overweight			
Don't know			
F8. How often do you try to lose Very often	• •	Rarely □	Never \square_{ϵ}
F9. What is your height without	<u> </u>	-	<u> </u>
. J. Trilat io Joan Holyin Williout			
F10. What is your weight withou	ut clothes and shoes?	stoneslbs	ORKilograms

G. CHILD'S ACTIVITIES

Now I would like to ask you about some of the Study Child's day-to-day activities.

G1. [Show Card G1] Looking at Card G1, on a normal weekday during term time, how many hours does the

	or DVDs? Please remember to include time before school as well
None	3 hours to less than 5 hours
Less than an hour	5 hours to less than 7 hours
1 hour to less than 3 hours $\boxed{\ }_3$	7 hours or more \Box_6
Study Child spend reading for pleasure [NOT	rmal weekday during term time, about how many hours does the during school hours]? Include time when the child reads to ot include time spent listening to books on audio tapes, records,
None	5 hours to less than 7 hours
Less than an hour	7 hours or more \square_5
1 hour to less than 3 hours	Child can't read
	ormal weekday, during term-time, about how much time does the include time before school as well as time after school. DO NOT
None	3 hours to less than 5 hours
Less than an hour	5 hours to less than 7 hours □ ₅
1 hour to less than 3 hours $_3$	7 hours or more \square_6
	mal weekday, during term-time, about how much time does the , Playstation, X-box, Nintendo etc? Please include time before ude time spent using computers in school.
None	3 hours to less than 5 hours
Less than an hour	5 hours to less than 7 hours □5
1 hour to less than 3 hours	7 hours or more \square_6
G5. Does the Study Child have the following in h Yes No Television	is/her bedroom? Yes No Computer or laptop
Video/DVD player 1 2	Games console (playstation etc)
· · · — —	· · · · — —
G6. On an average week how much money woul	d you say you give the Study Child to spend him/herself? €
Time Section Ended	(24 hour clock)
H. CHILD'S EMOTIC	ONAL HEALTH AND WELL-BEING
[Int - CODES ONLY IF CHILD IS PRESENT AT TIME	Study Child ever experienced any of the following: //E OF INTERVIEW)
A. Death of a parent	
B. Death of close family member (please specify) C. Death of close friend	
D. Divorce/separation of parents	
E. Moving house F. Moving country	
G. Stay in foster home/ residential care	
H. Serious illness/injury	
I. Serious illness/injury of a family member	
J. Drug taking/alcoholism in the immediate family	
K. Mental disorder in immediate family	
- ,	
L. Conflict between parents	
L. Conflict between parents	□ ₁₁ □ ₁₂
	□ ₁₁ □ ₁₂ □ ₁₃

H2. [Show Card H2] Listed on Card H2, is a set of statements which could be used to describe the Study Child's behaviour. For each item, please indicate whether it is Not True, Somewhat True or Certainly True. It would help us if you answered all items as best you can even if you are not absolutely certain. Please give answers on the basis of the Study Child's behaviour over the last six months. Use answers 1,2 or 3 as on the card if you like.

		Not	Some	what	Certainly
		True			True
A. Considerate of other people's feelings				2	🔲 3
B. Restless, overactive, cannot stay still for long]2	🔲 3
C. Often complains of headaches, stomach aches or sic	ckness]2	🔲 3
D. Shares readily with other children (treats, toys, penci	ls etc.)] ₂	🔲 3
E. Often has temper tantrums or hot tempers] ₂	🔲 3
F. Rather solitary, tends to play alone					
G. Generally obedient, usually does what adults reques					
H. Many worries, often seems worried			· · · · · · · · · · · · · · · · · · ·		 -
I. Helpful if someone is hurt, upset or feeling ill				_	
J. Constantly fidgeting or squirming				_	 -
K. Has at least one good friend			_	-	
				_	 -
L. Often fights with other children or bullies them				_	 -
M. Often unhappy, down-hearted or tearful					
N. Generally liked by other children					
O. Easily distracted, concentration wanders					
P. Nervous or clingy in new situations, easily loses conf	idence	□1]2	🔲 3
Q. Kind to younger children]2	🔲 3
R. Often lies or cheats]2	🔲 3
S. Picked on or bullied by other children				- - -	🗔
T. Often volunteers to help others (parents, teachers, ot				-	
U. Thinks things out before acting				-	 -
V. Steals from home, school or elsewhere			· · · · · · · · · · · · · · · · · · ·		 -
W. Gets on better with adults than with other children					
X. Many fears, easily scared Y. Sees tasks through to the end, good attention span					
H3. [Show Card H3] Looking at Card H3, thinking about Study Child are the following descriptions? Use contains:	des 1, 2, 3,		the card if yo	ou like	
	Characteristic	characteristic	characteristic		characteristic
A. Child tends to be shy.					
B. Child cries easily.	1	2	3		۶ <u>5</u>
C. Child likes to be with people.		2	3		٠ <u></u> 5
D. Child is always on the go		l b	l la	1 4	l 15
E. Child prefers playing with others rather than alone	·····-	2	3		↓ <u></u> 5
F. Child tends to be somewhat emotional	······ 🗀 1	<u>2</u>			∤5 □_
H. Child makes friends easily				4	⊦5 □-
I. Child is off and running as soon as he/she				4	·5
wakes up in the morning	□₁	\Box_2	\square_3		. \square_5
J. Child finds people more stimulating than anything else	e				·5
K. Child often fusses and cries			3		<u>5</u>
L. Child is very sociable. M. Child is very energetic. N. Child takes a long time to warm up to strangers.	🔲 1	2	3		۶ <u>5</u>
M. Child is very energetic.	1	2	3	🔲 4	۶ <u>5</u>
N. Child takes a long time to warm up to strangers			3	🔲 4	· <u></u> 5
O. Child gets upset easily	1	2	3		۶ <u></u> 5
P. Child is something of a loner.	🏻 1		3		·5
Q. Child prefers quiet, inactive games to more active on	ເຮຣ. ∐ ₁	<u> </u> 2	=		↓5
R. When alone, child feels isolated	·····	<u> </u> 2			∤5 □
T. Child is very friendly with strangers		 	3	4 	⊦5 □ □-
1. Simo is very inerially with strangers	1			4	·5
Time Section Ended	(24 hour	eloek)			
THIC SCCUOII PHUCU	(47 HUUI	CIUCK)			

J. CHILD'S EDUCATION – PAST AND CURRENT

PRIMARY SCHOOL. Was there ever a period of one year or 3 or more days per week by, for example, a minder (a releaschool, Naíonra etc?	more when he/she was minded on a regular basis for
Yes	No □₂
J2. [Show Card J2] Looking at Card J2, what is the MAIN tyluse during term time for the Study Child. In other word: holiday periods and weekends [Int: Tick 1 box only]	be of out-of-school care, if any, that you CURRENTLY
Child minded at home by me or resident partner1 Pa	id childminder in his/her own home
Looking after him/herself or cared for by a sibling Au	Pair / Nanny
Child minded by non-resident partner	id after-school care in group setting
Unpaid relative (or family friend) in your own home	mework club
Unpaid relative (or family friend) in his/her own home ☐₅ Aft	er-school activity-based facility
Paid relative (or family friend) in your own home	ecial needs facility
Paid relative (or family friend) in his/her own home Ac	tivity Camps (sport recreation arts/crafts etc) . ☐ ₁₅
Paid childminder in your own home	ner (specify)
J3. Approximately how many hours per week does the Stud	y Child spend in this main form of childcare
	hours per week ₁
J4. Approximately how many days per week does the Study	
	days per week₁
J5. [Int. Ask if NOT codes 1-5 at J2]: Approximately how muc cost you per week/fortnight/month etc.? [Int. Record only in period to which amount refers].	
€ per Week1 F	ortnight
J6. [Show Card J6] Looking at Card J6, during an average we	
organisations outside of school hours. If yes, does this acti	•
	Participate Pay for in activity? activity?
<u>Activity</u>	Yes No Yes No
Sports/Fitness club (gym., GAA, soccer, hockey etc)	
Cultural activities (dance, ballet, music, arts, drama et	,
Youth club Scouts/ Guides/ Boy's Brigade / Girl's Brigade	$egin{array}{cccccccccccccccccccccccccccccccccccc$
Homework club	<u> </u>
Other (specify)	
J7. Thinking of the last academic year, did you or your spou Child's teacher?	se/partner attend a formal meeting with the Study
_	2
J8. [Show Card J8] Looking at Card J8, during the last school from school for any reason?	ol year, about how many days was Study Child absent
0 days	ys
4 to 6 days	ys 20 days
7 to 10 days	ol last year
Problems with transportation	with childcare arrangements

J10. [Show Card J10] Looking at Card J10, how ofte	n is the Study Child given homework?
Never	Once a week
Less than once a month	A few times a week
Once a month	Daily
A few times a month	Don't Know
J11. [Show Card J11] Looking at Card J11, on days does he or she usually spend doing homework?	when the Study Child is given homework, how much time
· · · · <u> </u>	.5 to less than 2 hours
l <u> </u>	to less than 3 hours
	to less than 4 hours
1 to less than 1.5 hours4	hours or more
J12. How often do you or your spouse/partner prov	
Always/	Child rarely
	Again Rarely Never gets homework
including his/her report cards, how well in general, children of his/her age? Do you think he/she is:	ased on your knowledge of the Study Child's schoolwork, do you think he/she is doing in <u>mathematics</u> relative to other bove average
including his/her report cards, how well, in general	pased on your knowledge of the Study Child's schoolwork, , do you think he/she is doing in <i>reading</i> relative to other
children of his/her age?	
Poor	bove average□₄
	xcellent□₅
Average	
J15. About how many days a week does the Study	Child do things with friends outside of school hours?
Never \square_1 1 day a week \square_2 2-3 days a week .	.□₃ 4-5 days a week □₄ 6-7 days a week □₅
J16. About how many close friends does the Study	Child have?
None \Box_1 1 \Box_2 2 or 3	. □ ₃ 4 or 5 □ ₄ 6 or more □ ₅
will go in his/her education or training?	verything into account, how far do you <u>expect</u> the Study Child
Junior Certificate or equivalen	
Leaving Certificate or equivale	
An apprenticeship or trade Diploma/Certificate	
Degree	<u>—</u> ·
Postgraduate/higher degree	
Don't know	
J18. To your knowledge, has the Study Child been	_
Yes	No
J19. [Show Card J19] Looking at Card J19, what for	
A Physical bullying	
B. Verbal bullying	E. Exclusion
J20. [Show Card J20] Looking at Card J20, what was	
A. Ethnicity	E. Physical appearance (clothes, glasses, weight etc). ☐₅
B. Physical/Learning disability	F. Gender role
C. Religion	G. Teacher's pet
D. Class performance	H. Family background
	I. Other (specify)

J21. Do you think the Study Child has a Specific Learni	ng Difficulty, Communication or Co-ordinatio	n Disorder
Yes□₁ No	D	
J22. [Show Card J22] Looking at Card J22, what is the n [Int. tick all that apply]	ature of the difficulty or disorder?	
A. Dyslexia (incl. Dysgraphia, dyscalculia)	F. Dyspraxia	
J23. Was it diagnosed by a professional?		
Yes	Awaiting consultation □₃	
J24. How long ago was it diagnosed?		
	ars r than 2 years	
J25. About how many children's books does the Study library books? Would you estimate:	Child have access to in your home now, inclu	uding any
	30 than 30 ₅	
J26. Do you use the Public Library for the Study Child?	Yes No No 2	
Time Section Ended (2	4 hour clock)	
K: FAMIL	Y CONTEXT	
Now I'd like to ask you some general questions abo	ut your family as a whole.	
• • • •		
Now I'd like to ask you some general questions about 1. Do you feel you have fun with the Study Child every K2. [Show Card K2] Looking at Card K2, I am going to you and your child. Please listen to each statement statements currently applies.	y day? Yes□₁ No□₂ read out some statements about the relation	
K1. Do you feel you have fun with the Study Child every K2. [Show Card K2] Looking at Card K2, I am going to you and your child. Please listen to each statement statements currently applies.	y day? Yes No read out some statements about the relation and describe the degree to which each of finitely Not Neutral, not Applies Definitely	
K1. Do you feel you have fun with the Study Child every K2. [Show Card K2] Looking at Card K2, I am going to you and your child. Please listen to each statement statements currently applies. Def does n A. I share an affectionate, warm relationship with my child. B. My child and I always seem to be struggling	read out some statements about the relation and describe the degree to which each of really sure somewhat applies of appl	
K1. Do you feel you have fun with the Study Child every K2. [Show Card K2] Looking at Card K2, I am going to you and your child. Please listen to each statement statements currently applies. Def does n A. I share an affectionate, warm relationship with my child. B. My child and I always seem to be struggling with each other.	read out some statements about the relation and describe the degree to which each of finitely Not Neutral, not Applies Definitely not apply really sure somewhat applies 1	
K1. Do you feel you have fun with the Study Child every K2. [Show Card K2] Looking at Card K2, I am going to you and your child. Please listen to each statement statements currently applies. Def does in A. I share an affectionate, warm relationship with my child. B. My child and I always seem to be struggling with each other. C. If upset, my child will seek comfort from me	read out some statements about the relation and describe the degree to which each of finitely Not Neutral, not Applies Definitely not apply really sure somewhat applies 1	
K1. Do you feel you have fun with the Study Child every K2. [Show Card K2] Looking at Card K2, I am going to you and your child. Please listen to each statement statements currently applies. Def does r A. I share an affectionate, warm relationship with my child. B. My child and I always seem to be struggling with each other. C. If upset, my child will seek comfort from me	read out some statements about the relation and describe the degree to which each of finitely Not Neutral, not Applies Definitely not apply really sure somewhat applies 1	
K1. Do you feel you have fun with the Study Child every K2. [Show Card K2] Looking at Card K2, I am going to you and your child. Please listen to each statement statements currently applies. Def does in A. I share an affectionate, warm relationship with my child. B. My child and I always seem to be struggling with each other. C. If upset, my child will seek comfort from me. D. My child is uncomfortable with physical affection or touch from me. E. My child values his/her relationship with me. F. My child appears hurt or embarrassed when I correct	read out some statements about the relation and describe the degree to which each of finitely Not Neutral, not Applies Definitely not apply really sure somewhat applies 1	
K1. Do you feel you have fun with the Study Child every K2. [Show Card K2] Looking at Card K2, I am going to you and your child. Please listen to each statement statements currently applies. Def does in A. I share an affectionate, warm relationship with my child. B. My child and I always seem to be struggling with each other. C. If upset, my child will seek comfort from me. D. My child is uncomfortable with physical affection or touch from me. E. My child values his/her relationship with me. F. My child appears hurt or embarrassed when I correct him/her	read out some statements about the relation and describe the degree to which each of finitely Not Neutral, not Applies Definitely not apply really sure somewhat applies 1	
K1. Do you feel you have fun with the Study Child every K2. [Show Card K2] Looking at Card K2, I am going to you and your child. Please listen to each statement statements currently applies. Def does it A. I share an affectionate, warm relationship with my child. B. My child and I always seem to be struggling with each other. C. If upset, my child will seek comfort from me. D. My child is uncomfortable with physical affection or touch from me. E. My child values his/her relationship with me. F. My child appears hurt or embarrassed when I correct him/her	read out some statements about the relation and describe the degree to which each of finitely Not Neutral, not Applies Definitely not apply really sure somewhat applies 1	
K1. Do you feel you have fun with the Study Child every K2. [Show Card K2] Looking at Card K2, I am going to you and your child. Please listen to each statement statements currently applies. Defendance: A. I share an affectionate, warm relationship with my child. B. My child and I always seem to be struggling with each other. C. If upset, my child will seek comfort from me. D. My child is uncomfortable with physical affection or touch from me. E. My child values his/her relationship with me. F. My child appears hurt or embarrassed when I correct him/her. G. My child does not want to accept help when he/she needs it. H. When I praise my child, he/she beams with pride	y day? Yes 1 No 2 read out some statements about the relation and describe the degree to which each of initely not apply really sure somewhat applies Definitely sure somewhat applies 1 2 3 4 5 1 2 3 4 5 1 2 3 4 5 1 2 3 4 5 1 2 3 4 5 1 2 3 4 5 1 2 3 4 5 1 2 3 4 5 1 2 3 4 5	
K1. Do you feel you have fun with the Study Child every K2. [Show Card K2] Looking at Card K2, I am going to you and your child. Please listen to each statement statements currently applies. Defendance: A. I share an affectionate, warm relationship with my child. B. My child and I always seem to be struggling with each other. C. If upset, my child will seek comfort from me. D. My child is uncomfortable with physical affection or touch from me. E. My child values his/her relationship with me. F. My child appears hurt or embarrassed when I correct him/her. G. My child does not want to accept help when he/she needs it. H. When I praise my child, he/she beams with pride I. My child reacts strongly to separation from me. J. My child spontaneously shares information about	y day? Yes 1 No 2 read out some statements about the relation and describe the degree to which each of initely not apply really sure somewhat applies Definitely sure somewhat applies 1 2 3 4 5 1 2 3 4 5 1 2 3 4 5 1 2 3 4 5 1 2 3 4 5 1 2 3 4 5 1 2 3 4 5 1 2 3 4 5 1 2 3 4 5 1 2 3 4 5 1 2 3 4 5	
K1. Do you feel you have fun with the Study Child every K2. [Show Card K2] Looking at Card K2, I am going to you and your child. Please listen to each statement statements currently applies. Defendables I always seem to each statement with any child. B. My child and I always seem to be struggling with each other. C. If upset, my child will seek comfort from me. D. My child is uncomfortable with physical affection or touch from me. E. My child values his/her relationship with me. F. My child appears hurt or embarrassed when I correct him/her. G. My child does not want to accept help when he/she needs it. H. When I praise my child, he/she beams with pride. I. My child reacts strongly to separation from me. J. My child spontaneously shares information about himself/ herself. K. My child is overly dependent on me.	y day? Yes 1 No 2 read out some statements about the relation and describe the degree to which each of finitely not apply really sure somewhat applies Definitely somewhat applies 1 2 3 4 5 1 2 3 4 5 1 2 3 4 5 1 2 3 4 5 1 2 3 4 5 1 2 3 4 5 1 2 3 4 5 1 2 3 4 5 1 2 3 4 5 1 2 3 4 5 1 2 3 4 5 1 2 3 4 5	
K1. Do you feel you have fun with the Study Child every K2. [Show Card K2] Looking at Card K2, I am going to you and your child. Please listen to each statement statements currently applies. Defendables: A. I share an affectionate, warm relationship with my child. B. My child and I always seem to be struggling with each other. C. If upset, my child will seek comfort from me. D. My child is uncomfortable with physical affection or touch from me. E. My child values his/her relationship with me. F. My child appears hurt or embarrassed when I correct him/her. G. My child does not want to accept help when he/she needs it. H. When I praise my child, he/she beams with pride. I. My child reacts strongly to separation from me. J. My child spontaneously shares information about himself/ herself. K. My child is overly dependent on me. L. My child easily becomes angry at me.	y day? Yes 1 No 2 read out some statements about the relation and describe the degree to which each of initely not apply really sure somewhat applies Definitely sure somewhat applies 1 2 3 4 5 1 2 3 4 5 1 2 3 4 5 1 2 3 4 5 1 2 3 4 5 1 2 3 4 5 1 2 3 4 5 1 2 3 4 5 1 2 3 4 5 1 2 3 4 5 1 2 3 4 5 1 2 3 4 5	
K1. Do you feel you have fun with the Study Child every K2. [Show Card K2] Looking at Card K2, I am going to you and your child. Please listen to each statement statements currently applies. Def does it. A. I share an affectionate, warm relationship with my child. B. My child and I always seem to be struggling with each other. C. If upset, my child will seek comfort from me. D. My child is uncomfortable with physical affection or touch from me. E. My child values his/her relationship with me. F. My child appears hurt or embarrassed when I correct him/her. G. My child does not want to accept help when he/she needs it. H. When I praise my child, he/she beams with pride. I. My child reacts strongly to separation from me. J. My child spontaneously shares information about himself/ herself. K. My child is overly dependent on me. L. My child tries to please me. M. My child feels that I treat him/her unfairly.	y day? Yes 1 No 2 read out some statements about the relation and describe the degree to which each of initely not apply really sure somewhat applies Definitely somewhat applies 1 2 3 4 5 1 2 3 4 5 1 2 3 4 5 1 2 3 4 5 1 2 3 4 5 1 2 3 4 5 1 2 3 4 5 1 2 3 4 5 1 2 3 4 5 1 2 3 4 5 1 2 3 4 5 1 2 3 4 5 1 2 3 4 5 1 2 3 4 5 1 2 3 4 5	
K1. Do you feel you have fun with the Study Child every K2. [Show Card K2] Looking at Card K2, I am going to you and your child. Please listen to each statement statements currently applies. Defendance of the control of the control of the care of the care of the control of the care of the car	read out some statements about the relation and describe the degree to which each of finitely not apply really sure somewhat applies	
K1. Do you feel you have fun with the Study Child every K2. [Show Card K2] Looking at Card K2, I am going to you and your child. Please listen to each statement statements currently applies. Def does it. A. I share an affectionate, warm relationship with my child. B. My child and I always seem to be struggling with each other. C. If upset, my child will seek comfort from me. D. My child is uncomfortable with physical affection or touch from me. E. My child values his/her relationship with me. F. My child appears hurt or embarrassed when I correct him/her. G. My child does not want to accept help when he/she needs it. H. When I praise my child, he/she beams with pride. I. My child reacts strongly to separation from me. J. My child spontaneously shares information about himself/ herself. K. My child is overly dependent on me. L. My child tries to please me. M. My child feels that I treat him/her unfairly.	y day? Yes 1 No 2 read out some statements about the relation and describe the degree to which each of initely not apply really sure somewhat applies Definitely somewhat applies 1 2 3 4 5 1 2 3 4 5 1 2 3 4 5 1 2 3 4 5 1 2 3 4 5 1 2 3 4 5 1 2 3 4 5 1 2 3 4 5 1 2 3 4 5 1 2 3 4 5 1 2 3 4 5 1 2 3 4 5 1 2 3 4 5 1 2 3 4 5 1 2 3 4 5 1 2 3 4 5 1 2	

R. My child expresses nurt or jealousy when I spe						7	
with other children		∐ 1	2	3	Ll4L	_5	
S. My child remains angry or is resistant after bein	ng					1	
disciplined T. When my child is misbehaving, he/she respond		∐ 1	2	3	Ll4L	_ 5	
look or tone of voice	is to my					٦	
U. Dealing with my child drains my energy		∐1	<u> </u> 2	<u> </u> 3	4	5 ¬	
V. I've noticed my child copying my behaviour or			2	3	L14L	_ 5	
doing things.	ways or	П.	\Box	□.	П. Г	٦_	
W. When my child is in a bad mood, I know we're				L13	L14L_	_ 5	
long and difficult day.	iii ioi a	П.	\Box	\Box	П. Г	7_	
X. My child's feelings toward me can be unpredict	table or	<u> </u>		L13	L14L_	_ 5	
can change suddenly	table of	П.		3	\Box . \Box	٦۔	
Y. Despite my best efforts, I'm uncomfortable with				3	14	_5 <i>N.A</i>	1
child and I get along.	111011111	, □,		3		_ ′ \].
Z. I often think about my child when at work		<u>ال</u>		 			_lo
AA. My child whines or cries when he/she wants		<u> </u>			4	75	
something from me		\Box		3		7_	
something from me		Η'		 	<u></u>		
AC. My child openly shares his/her feelings and							
experiences with me.		□₁			П	75	
AD. My interactions with my child make me feel ef	fective		·····L			_5	
and confident as a parent		□₁		\square_3	П	75	
•			<u></u> _			_0	
K3. [Show Card K3] Looking at Card K3, how of	ten do v	vou do t	he followina	when the S	tudy Child i	nisbehave	s
			_		_		
		-	low and Again		•	•	
A. Discuss/Explain why behaviour was wrong	╣	<u> </u> 2	3	4	5	∐8	
B. Ignore him/her	╣	2	3			∐8	
D. Shout or yell at him/her	╣	<u> </u> 2		4	5	∟8	
E. Send him/her out of the room or to	1	2	3	4	5	∟8	
their hedroom	¬.	\Box	П.	П.		\Box	
their bedroom	╡¹					🗀 8	
G. Tell him/her off	╡¹	🗀 2				🗀 8	
H Bribe him/her	╣┈┈┈					<u> </u> "	
I. Ground him/her	╡゚┈┈┈	<u></u> 2		4	 	<u></u>	
						∟8	
K4. [Show Card K4] Looking at Card K4, now, I					ıdy Child sp	ends with	you
including times when others are present.					4.1.0	Б	
	EV	ery day /	7 3 to 6		1 to 2	Rarely or	
	C	days per	days per	days per		never	
A. Cit daying to not to not be not be no		_	week				
A. Sit down to eat together		1	<u></u> 2	<u></u> 3	<u></u> 4	<u></u> 5	
B. Play sports, cards or games together		\square_1	_2	3	<u></u> 4	5	
C. Talk about things together		\square_1	\square_2	□3	□ 4	□ 5	
D. Do household activities together (e.g.,							
gardening, cooking, cleaning, etc.)		\square_1	\square_2	□ 3	□ 4	□ 5	
E. Go on an outing together							
(including going shopping)		\square_1	\square_2	□ 3	□ 4	□ 5	
(33 3 11 37		<u> </u>					
K5. [Show Card K5] Looking at Card K5, how of			udy Child ge	t together v	vith, see or s	spend time	with
the following people (excluding those living in	your ho	-					
		Quite a		d Rarely			
		lot	a <u>ga</u> in		have		
A. Grandparents			_2	□3	7		
B. Uncles/Aunts		· 🔲 1	_2	3	7		
C. Cousins			 2	3	\square_7		
		٠	<u></u> _		<u> </u>		

				Strongly Disagree	Disagree	Neither Agree nor disagree	Agree	Strongly Agree	y NA
Because of	your work res	sponsibilities:		Disagree		noi disagree		Agree	IVA
		home or family a			_	_	_		_
you would h	ave liked to have	ve taken part in . enjoyable and mo	oro progurad			3		5	<u> </u> 6
Because of	vour family re	esponsibilities:	ore pressured.	1	2	3		5	<u></u> 6
		vork activities or	opportunities						
		1		1	2		🗀 4	5	<u>6</u>
D. The time	you spend wor	king is less enjoy	/able and						
more pressu	irea			1	2		4	5	Ll6
K7. Does th	e Study Child	belong to any r	eligious deno	mination	Yes	□₁ No	o	<u></u>	
K8. [Show C	Card K8/K12] L d	ooking at Card I	K8/K12, if yes	, which one	•				
		n							
		 Episcopalian							
		Episcopaliai							
Other (speci	fy)								
K9. How r	egularly does	the Study Child	d attend religion	ous service	?	<u> </u>			
Daily	Weekly	Monthly	Less	Spec	ial	Never Refu	used	N/a to	
	_	Often	Occasions				religion	_	
<u></u> 1	<u></u> 2	<u></u> 3	<u></u> 4	5		<u></u> 6	7	<u> </u>	
Not at all K11. Do you	u belong to an K1 Ch	y religious denoted by the second of the second sec	[8/K12] Lookin	ng at Card F	Yes	yes, which one 1 2)	mely	<u></u> 5
		her Protestant							
		wish							
		ıslim her (specify)							
	J Oil	ner (specify)	• • • • • • • • • • • • • • • • • • • •			∐7			
K13. How fa	airly or unfairly	y would you say	the househo	ld tasks ar	e distribut	ed between yo	u and y	our part	ner?
Very unfairly	/□1	Quite unfairly	2	Fairly	🗀3	Don't have p	artner		4
		ould now like to ether the follow				for him/her.	aviour	over the	last 12
A. Often star	rted fiahts or bu	ullies, threatens o	or intimidates o	thers					
	-	el to other people							
		r damaged prop							
D. Often lied	I to obtain good	ds or favours (i.e.	, 'cons' others)					
		e without confror		-					
		reaking and ente e overnight at lea			1	∟2			
living in pa	arental home (d	or once for a leng	thy period)			2			
G. Often trua	anted from scho	ool	•••••			2			
Time Secti	on Ended		(24 hour cl	ock)				

K6. Please tell me how strongly you agree or disagree with the following.

L: SOCIO-DEMOGRAPHICS

Now some questions about the circumstances of your household.

L1. For the following ite because you couldn't at			our household, ha	as the item	n and, if no	ot, if it is
because you couldn't al	nord it or for anoth	iei ieasoii:			No,	No,
				Voo	Cannot	other
A. Does your household e	eat meals with meat	chicken fish (or vege	etarian equivalent)	Yes	Afford	reason
at least every second d	lay?			🔲 1	2	
B. Does your household h	nave a roast joint (oi	r its equivalent) at leas	t once a week?	□ 1	2	·····=•
C. Do household member D. Does each household	rs buy new rather th	an second-hand clothe	es?		2	
E. Does each household	member possess a member possess tw	warm waterproof coat o pairs of strong shoe	: s?	<u> </u> 1	2	
F. Does the household re	place any worn out	furniture?		\square_1	\square_2	
G. Does the household ke H. Does the household ha	eep the home adequ	uately warm?			2	3
H. Does the household ha	ave family or friends	for a drink or meal on	ce a month?		2	
I. Does the household buy	y presents for family	or menus at least one	e a year?		2	
L2. A household may ha it. Concerning your hou household able to make	usehold's total mo e ends meet?	onthly or weekly inco	ome, with which d	legree of (
With great difficulty	With difficulty	With some difficulty	Fairly easily			ery easily
∐ 1	2	<u></u> 3	<u></u> 4	5		<u></u> 6
L3. Have you ever had to had to go without a fire			m or light the fire	late becau		
L4. Did you have a morr cost money)?				ur entertai	inment (sc	mething that
	Yes	1 No	2			
Have a full so	s that? Docial life in other way rd to	ys∏2 Illı	ouldn't leave the chnessther (specify)		—:	
L6. Thinking back to will your household able to	hen you were 16 y		· · · · · · ·	degree o	of ease or	difficulty was
With great difficulty ☐₁	With difficulty ☐₂	With some difficulty	Fairly easily □₄	Easily □₅		ery easily
17 Lwould now like to a	ak yay sama susa	stione chout vous occ	ammadation, la tl	hia aaaam	madation	
L7. I would now like to a	•	•		ilis accom	illiouation	a.
House Apartment / Flat/ Bedsit						
Other (specify)						
L8. [Show Card L8] Look partner's) occupancy of			ell me which best	describes	s your (and	d your
Owner occupied (with or v					П.	
Being purchased from a L						
Rented from a Local Auth						
Rented from a Voluntary I	•					
Rented from a Private Lai						
Living with and paying rer						
Occupied free of rent with	_ , , , .					
Occupied free of rent fron						
L9. How many separate	bedrooms are in t	he accommodation?	ı	pedrooms	٦	
L10. Does the Study Ch	ild have his/her ow	vn bedroom? Yes		No		
L11. How many others of	loes the Study Chi	ld share a bedroom v	with?			

L12. [Show Card L12] Looking at Card L12, which of these descriptions BEST describes your usual situation in regard to work?

Employee (incl. apprenticeship or Community Employment)	Student full-time
L13. How many hours do you normally work per week	ς, including any regular overtime work?
If you work at more than one job, please include the h	
L14. What is your occupation in this job? (What do yo describe as fully as possible [Int. Make sure to describe	
L15. Do you supervise or manage any personnel in yo	our iob?
	per wk at L13 Go to L22d, otherwise to L22e
L16. How many?	
L17. How many employees (if any) do you have? If less than 30 hours per week	employees N A employees N A employees N A employees
L18. Apart from holiday or casual work, have you eve	r had a full-time job? Yes
L19. In what year did you last work in that full-time jo	
L20. When you last worked in that full-time job were you?	
Employee (incl. apprenticeship or Community Employment)	oloyed outside farming □₂ Farmer □₃
L21. What was your occupation in that full-time job? (as fully as possible [Int. Make sure to describe what res	(What did you mainly do in your job?) Please describe pondent does as fully as possible]
L22a. Do you currently have a part time job outside th	ne home? YesNo
L22b. On average, how many hours per week do you	work in that part-time job? hours
L22c. What is your occupation in that part-time job? (describe as fully as possible [Int. Make sure to describe	
L22d. [Show Card L22d] From the reasons listed on Ca important reason for you not working on a full-time b	
I can't find a job□ ₁	I cannot earn enough to pay for childcare \square_5
I choose not to work	I cannot find suitable childcare \square_6
I am caring for an elderly or ill relative or friend	There are no suitable jobs available for me \square_7
I prefer be at home to look after my children myself ☐₄	My family would lose Social Welfare or medical benefits if I was earning ☐ ₈ Other reason (specify) ☐ ☐ ₉
Now	go to L22e

[Int. If no spouse/partner enter NA – not applicable]

HOUSEHOLD INCOME

Now I would like you ask you a few questions about household income. Once again I would like to assure you that all information will be treated in the strictest confidence.

L23. Looking at Card L23/L24, which of the following sources of income does the HOUSEHOLD receive? Please consider the income of ALL household members, not just your own, your spouse/partner's income. [INT. Tick 'Yes' or 'No' for each in Col. A] [Card L23 / L24]

L24. And of these sources of income which is the largest source of income at present?[Int Tick one box only in Col. B] [Card L23 / L24]

	\underline{A}	<u>B</u>
·	Receive?	Largest
)	es No	Source
A. Wages or Salaries	. □1 □2	3
B. Income from Self-Employment	. □1 □2	3
C. Income from Farming	. □1 □2	
D. Children's Allowance/ Child Benefit	. □₁□2	
E. Other Social Welfare Payments	. 🗖 1	
F. Other Income (incl. income from maintenance payments,		
investments, savings, dividends, private pensions, property)	. \square_1 \square_2	

HOUSEHOLD INCOME FROM ALL HOUSEHOLD MEMBERS

L25. If you added up all the income sources from ALL household members what would be the total HOUSEHOLD NET income, i.e. after deductions for tax and PRSI only? Include income from all sources and from all household members.

[INT: IF RESPONDENT CANNOT GIVE EXACT FIGURE GO TO L26. If exact figure given go to L28]

L26 [Show Card L26] I know that it is difficult to give an exact figure for household income but on Card L26 we have a scale of incomes, and we would like to know into which group your total HOUSEHOLD NET income falls, i.e. after deductions for tax and PRSI only? Include income from all sources and from all members of the household. Looking at the card could you tell me the letter of the group your household falls into, after deductions for tax and PRSI.

[Int: Tick the letter of the group your household falls into, after deductions for tax and PRSI only]

	HOUSEHOLD NET INCOME	AFTER DEDUCTIONS OF TAX	AND PRSI
Per Week	Per Month	Per Year	Category
Under €230	Under €1,000	Under €12,000	A ₁ →Section A, Card L27
€231 to under €350	€1,001 to under €1,500.	€12,001 to under €18,000 I	B ₂→ Section B, Card L27
€351 to under €460	€1,501 to under €2,000.	€18,001 to under €24,000 0	C ₃→ Section C, Card L27
€461 to under €575	€2,001 to under €2,500.	€24,001 to under €30,000 I	O ₄→ Section D, Card L27
€576 to under €800	€2,501 to under €3,500.	€30,001 to under €42,000 I	E ₅→ Section E, Card L27
€801 to under €925	€3,501 to under €4,000.	€42,001 to under €48,000 I	F ₆ → Section F, Card L27
€926 to under €1,150	€4,001 to under €5,000.	€48,001 to under €60,000 0	G ₇ → Section G, Card L27
€1,151 to under €1,500.	€5,001 to under €6,500.	€60,001 to under €78,000 I	H ₈ → Section H, Card L27
€1,501 to under €1,850.	€6,501 to under €8,000.	€78,001 to under €96,000 I	₉ → Section I, Card L27
€1,851 or more	€8,001 or more	€96,001 or more	J ₁₀ → Section J, Card L27
		Refused	Don't' Know 🔲 88

A	Per week	under €75 □ ₁	€75	to €150 _{□2}	€151 to €230		
	Per Month	€0 to €300		to €650			
	Per Year	€0 to €4,000	€4,0	01 to €8,000 □ ₂)	
В	Per week	€231 to €270	€271	to €310	€311 to €350		
	Per Month	€1,001 to €1,150	€1,1	51 to €1,350	€1,351 to €1,500.		
	Per Year	€12,001 to €14,000 □ ₁	€14,	001 to €16,000 □ ₂	€16,001 to €18,00	00□3	
С	Per week	€351 to €390		to €420	€421 to €460		
	Per Month	€1,501 to €1,700	€1.7	01 to €1,800 🗓	€1,801 to €2,000.		
	Per Year	€18,001 to €20,000 □1		001 to €22,000 □₂			
D	Per week	€461 to €500		to €535			
	Per Month	€2,001 to €2,150		51 to €2,300 □2			
	Per Year	€24,001 to €26,000 □1		001 to €28,000 □2			
E	Per week	€576 to €650		to €750			
-	Per Month	€2,501 to €2,800		01 to €3,250			
	Per Year	€30,001 to €34,000□ ₁		001 to €38,000 □₂			
F	Per week	€801 to €850		to €880			
'	Per Month	€3,501 to €3,650		51 to €3,800			
	Per Year	€42,001 to €44,000 □ ₁		001 to €46,000 □₂			
G	Per week	€926 to €1,000		01 to €1,050			
	Per Month	€4,001 to €4,300		01 to €4,600	€4,601 to €5,000.		
	Per Year	€48,001 to €52,000 □1		001 to €56,000 □₂			
н	Per week	€1,151 to €1,250		51 to €1,375			
"	Per Month	€5,001 to €5,500		01 to €6,000			
	Per Year	€60,001 to €66,000□1		001 to €72,000 □₂			
T	Per week	€1,501 to €1,600		01 to €1,750			
•	Per Month	€6,501 to €7,000		01 to €7,500	€7,501 to €8,000.		
	Per Year	€78,001 to €84,000□ ₁		001 to €90,000 □2	€90,001 to €96,00		
	Per week	€1,851 to €2,100		01 to €2,400			
ľ	Per Month	€8,001 to €9,250		51 to €10,500 □₂			
	Per Year	€96,000 to €110,000□1		0,001 to €125,000 □2			
_30. <i>(C</i> n the	ard L30) Now I'd li household. Looki	Yes	Go to l	No Social Welfare paymene whether or not a	ents which are receinyone in the house	ehold curr	
eceive		cial Welfare payments? [Int	тіск р			erj	
	Social Welfare Pa	•		Social Welfare Payr	nent		
	UNEMPLOYMEN						
	Jobseeker's Bene	fit	\square_1	Jobseeker's Allowan		\square_2	
	EMPLOYMENT S	HIDDODTS		Unemployment Assis	stance		
	Family Income Su		П.	Back to Work Enterp	rise Allowance		
	Farm Assist	ppiement	3	Part-time Job Incenti		<u> </u>	
		wance (Employees)	4	Back to Education Al		<u> </u>	
	Back to Work Allo	wance (Employees)	5	Back to Education Ai	lowance	8	
	Supplementary W	elfare Allowance (SWA)	9				
	ONE-PARENT FA	MILY / WIDOW(ER)					
	Widow's or Widow	er's (Contributory) Pension	<u>10</u>	Deserted Wife's Allov	vance	<u></u>	
	Deserted Wife's B			Prisoner's Wife's Allo	wance		
	Deserted Wile's D	EHEHL				1 115 1	
	Widowed Parent (One-Parent Family P		<u> </u>	

L27. Would that be [Int: Show Card L27 and tick 1, 2 or 3 in appropriate section under per wk; per mth or per yr]

Health & Safety Benefit

Guardian's Payment (Contributory)

CHILD RELATED PAYMENTS

Maternity Benefit

Adoptive Benefit

			Guardian's Payment (Non-Contributory)	21
	DISABILITY AND CARING PAYMENTS			
	Illness Benefit	<u></u>	Injury Benefit	<u></u>
	Invalidity Pension		Incapacity Supplement	29
	Disability Allowance		Disablement Benefit	30
	Blind Pension	25	Medical Care Scheme	31
	Carer's Benefit	26	Constant Attendance Allowance	32
	Carer's Allowance	27	Death Benefits (Survivor's Benefits)	33
	RETIREMENT PAYMENTS			
	State Pension (Transition)	<u></u>	State Pension Non-Contributory	36
	State Pension (Contributory)	<u>35</u>	Pre-Retirement Allowance	37
L31b.H	ooes anyone in your household currently recommuch does the household receive per we Card L32] Looking at Card L32 and thinking told members, approximately what proportion	ek in re	ent or mortgage supplement? €	ources and all
	welfare payments of any kind – including Chi			ay comes nom
		less 50		
	<u>□</u> 1 <u>□</u> 2 <u></u> 3	<u></u> 4	□5 □6	7
COUP	LE / LONE PARENT INCOME – income of f	່amily ເ	unit of <study child=""></study>	
L33. Do	oes anyone in the household other than your	self and	d your spouse / partner have an income	of any sort –
	mployment, Social Welfare, a pension etc.			•
Only re	spondent and/ or spouse/partner□₁-→Go to	o L37	Other households members ☐₁→Go to	L34
RECEIN COMBI income	ow I would like you to think ONLY OF TH /E. If you added up all the income source NED TOTAL NET INCOME OF THE TWO OF from all sources mentioned above and from	ces fro F YOU BOTH	m YOU AND YOUR PARTNER what i.e. after deductions for tax and PRSI YOU AND YOUR PARTNER / SPOUSE.	would be the
	X□99 € per F RESPONDENT CANNOT GIVE EXACT FIGUI	W RE GO	/eek $□$ ₁ Month $□$ ₂ Year [TO L35. If exact figure given go to L37	3
spouse combin Include you tel	how Card L35] I know that it is difficult elpartner but on Card L35 we have a scale of the total NET income of you and your spouse income from all sources mentioned above I me the letter of the group into which the colons for tax and PRSI.	of incor se / par but onl	mes, and we would like to know into wl rtner falls, i.e. after deductions for tax a y for you and your partner. Looking at	nich group the nd PRSI only? the card could
[Int:. Ti	ck the letter of the group Couple/lone parent	t falls i	nto, after deductions for tax and PRSI on	ly]
C Per We	OMBINED NET INCOME AFTER DEDUCTION ek Per Month		AX AND PRSI FOR RESPONDENT AND F er Year Category	PARTNER
	230Under €1,000			d I 36
	under €350€1,001 to under €1,500			
	under €460€1,501 to under €2,000			
	under €575€2,001 to under €2,500			
	under €875€2,501 to under €2,500			
	under €800€2,501 to under €3,500 under €925€3,501 to under €4,000			
	under €1,150€4,001 to under €5,000			
	to under €1,500€5,001 to under €6,500		· · · · · · · · · · · · · · · · · · ·	
	to under €1,850€6,501 to under €8,000			
€1,851	or more€8,001 or more			
	Refused		Don't' Know.	

L36.	Wo	ould that be [Int: S/	how Card L36 and tick 1,	2 or	3 in appropriate section ur	nder	per wk; per mth or per yr]
	Α	Per week	under €75		€75 to €150[<u></u>	€151 to €230
		Per month	€0 to €300	□ 1	€301 to €650[€651 to €1,000
		Per year	€0 to €4,000	□ 1	€4,001 to €8,000	_2	€8,001 to €12,000
	В	Per week	€231 to €270	<u></u> 1	€271 to €310[2	€311 to €350
		Per month	€1,001 to €1,150	□ 1	€1,151 to €1,350[2	€1,351 to €1,500
		Per year	€12,001 to €14,000	□ 1	€14,001 to €16,000	\Box_2	€16,001 to €18,000
	С	Per week	€351 to €390	□ 1	€391 to €420[2	€421 to €460
		Per month	€1,501 to €1,700		€1,701 to €1,800	$\frac{1}{2}$	€1,801 to €2,000
		Per year	€18,001 to €20,000	 1	€20,001 to €22,000	$\frac{1}{2}$	€22,001 to €24,000
	D	Per week	€461 to €500		€501 to €535[\Box_2	€536 to €5753
		Per month	€2,001 to €2,150	 1	€2,151 to €2,300		€2,301 to €2,500
		Per year	€24,001 to €26,000	 1	€26,001 to €28,000	$\frac{1}{2}$	€28,001 to €30,000
	Ε	Per week	€576 to €650		€651 to €750		€751 to €800
		Per month	€2,501 to €2,800		€2,801 to €3,250	 72	€3,251 to €3,500
		Per year	€30,001 to €34,000		€34,001 to €38,000		€38,001 to €42,000
	F	Per week	€801 to €850		€851 to €880		€881 to €925
		Per month	€3,501 to €3,650		€3,651 to €3,800		€3,801 to €4,000
		Per year	€42,001 to €44,000		€44,001 to €46,000		€46,001 to €48,000
	G	Per week	€926 to €1,000		€1,001 to €1,050		€1,051 to €1,150
	•	Per month	€4,001 to €4,300		€4,301 to €4,600		€4,601 to €5,000
		Per year	€48,001 to €52,000		€52,001 to €56,000		€56,001 to €60,000
	Н	Per week	€1,151 to €1,250		€1,251 to €1,375		€1,376 to €1,500
		Per month	€5,001 to €5,500		€5,501 to €6,000[€6,001 to €6,500
		Per year	€60,001 to €66,000		€66,001 to €72,000		€72,001 to €78,000
	ī	Per week	€1,501 to €1,600		€1,601 to €1,750		€1,751 to €1,850
	-	Per month	€6,501 to €7,000		€7,001 to €7,500		€7,501 to €8,000
		Per year	€78,001 to €84,000		€84,001 to €90,000		€90,001 to €96,000
	J	Per week	€1,851 to €2,100		€2,101 to €2,400		€2,401 or more
	•	Per month	€8,001 to €9,250		€9,251 to €10,500		€10,501 or more
		Per year	€96,000 to €110,000		€11,0001 to €125,000[€125,001 or more
L37. Prim Inter Leav Diplo Prim Post	[Ca ary med ring oma ary grad	or less	Certificate or equivalent valentee	high ⊟₁	hour clock) est level of education yo	u ha	ve completed to date?
Engl Irish Arab Fren Polis Russ Czec Latvi Porti Spar Chin Lithu	ch ch ch ch an ugu ese	ese	home? [Int. Tick all that a			you	r partner speak with the study
	ria	nooity)					

[int: Ask L39 and L40 only if any language other than Irish or English is usually spoken at home see L38 above] L39. As you may know, many people have problems with reading. Can I just check, can you read aloud to a child from a children's storybook in your own language? Yes	L38a. Is English your native language? Yes
From a children's storybook in your own language? Yes	[Int: Ask L39 and L40 only if any language other than Irish or English is usually spoken at home see L38 above]
L40. Can you usually read and fill out forms you might have to deal with in your own language? Yes	
L40. Can you usually read and fill out forms you might have to deal with in your own language? Yes	Yes□ ₁ No□ ₂
L41. As you may know many people have problems with reading. Can I just check can you read aloud to a child from a children's story book written in English? Yes	
From a children's story book written in English? Yes	Yes□ ₁ No□ ₂
L42. Can you usually read and fill out forms you might have to deal with in English? Yes	from a children's story book written in English?
Yes	
L43. When you buy things in shops with a five or ten euro note, can you usually tell if you have the right change? Yes	
L44. Are you a citizen of Ireland? Yes	
L45. What citizenship do you hold?	Yes□₁ No□₂
L46. Were you born in Ireland? Yes	L44. Are you a citizen of Ireland? Yes□₁ No□₂ Don't know□8
L47. In which country were you born? L48. How long ago did you first come to live in Ireland? Within the 1-5 years 6-10 11-20 years More than 20 Don't last year ago years ago ago years ago Know L49. And what about the Study Child. Is he / she a citizen of Ireland? Yes	L45. What citizenship do you hold?Don't know
L48. How long ago did you first come to live in Ireland? Within the 1-5 years 6-10 11-20 years More than 20 Don't last year ago years ago ago years ago Know L49. And what about the Study Child. Is he / she a citizen of Ireland? Yes	L46. Were you born in Ireland? Yes ☐₁ No ☐₂ Don't know☐8
Within the last year ago years ago ago years ago Know last year ago years ago ago years ago Know last year ago years ago ago years ago Know last year ago years ago ago years ago Know last year ago years ago last year ago years ago know long ago did the Study Child first come to live in Ireland? Within the last year ago years ago Know long in Ireland?	L47. In which country were you born?Don't know
L50. What citizenship does he / she hold?	Within the 1-5 years 6-10 11-20 years More than 20 Don't last year ago years ago years ago Know
L50. What citizenship does he / she hold?	L 40. And what shout the Ctudy Child to be / abo a citizen of Instead 2. Vec.
L51. Was the Study Child born in Ireland? Yes	L49. And what about the Study Child. Is ne / sne a citizen of Ireland? Yes
L52. In which country was he/she born? Don't know	L50. What citizenship does he / she hold?Don't know
L53. How long ago did the Study Child first come to live in Ireland? Within the 1-5 years 6-10 Don't last year ago years ago Know	L51. Was the Study Child born in Ireland? Yes
Within the 1-5 years 6-10 Don't last year ago years ago Know	L52. In which country was he/she born? Don't know8
last year ago years ago Know	L53. How long ago did the Study Child first come to live in Ireland?
	l
L54. [Card L54] Looking at Card L54, What is your ethnic or cultural background? Irish	Irish 1 Any other Black background 5 Irish Traveller 2 Chinese 6 Any other white background 3 Any other Asian background 7

L55. Does anyone other than yourself and/ or your spouse / partner provide care to the Study Child on a regular basis for 8 or more hours each week? This could be in your own home, in a child-minder's home, in a crèche an					
after-school club etc. The person providing the care might b					
	care 8 hrs per wk or more□₂→Go to M1				
L56. Is this care provided in: the child's home	4				
a relative's home	2				
home of carer – non-relative centre – (crèche, after-school etc.)	3				
L57. We would like to send a short questionnaire to the personal	·				
We would be happy to show you the content of this ques provide us with contact details for the person or centre which	tionnaire before we send it. Would you be able to				
Yes					
No, does not wish regular carer to be contacted	Interviewer: record contact details of regular carer on the				
No, does not have contact details for regular carer 3	Work Assignment Sheet				
M. Neighbourhood /	Community				
Finally, we would like to ask you some questions about your					
M1. Are you involved in any local voluntary organisations sue ethnic associations?	ch as school groups, church groups, community or				
Yes	No2				
M2. How common would you say that each of the things liste					
say whether or not you think it is very common, fairly common	on, not very common, or not at all common. Very Fairly Not very Not at all				
	Common common common				
Rubbish and litter lying about					
Homes and gardens in bad conditionVandalism and deliberate damage to property	······································				
Vandalism and deliberate damage to property People being drunk or taking drugs in public					
M3. To what extent do you agree or disagree with these state	ments about your local area?				
	Strongly Strongly				
	Agree Agree Disagree Disagree				
It is safe to walk alone in this area after dark					
There are safe parks, playgrounds and play spaces in this area					
M4. I am going to read out a range of services. Could you tell relatively easy access of YOUR LOCAL AREA?	me whether these services are available in or within				
<u>Available?</u>	Available?				
Yes No	Yes No				
	re Office				
3. Schools (primary or secondary) \Box_1 \Box_2 7. Essential group	cery shopping 1 1 2				
· — —	facilities appropriate to a 9-yr old				
M5. Do you have any family living in this area? Yes	□ ₁ No □ ₂				
M6. Would you describe the place where the household is s	ituated as being?				
	d city				
	city				
	/				
In a town (5,000-9,999) ☐₅ Dublin c	ity (incl. Dun Laoghaire)				
	ounty (outside Dublin city) urban				
Time Section Ended (24 hour					
, , ,	/				

Prompt of	cards for	Mother /	Lone	Father's	Questionnaire
•					

CARD A3

Which of the following best describes your relationship with the Study Child?

1. Biological mother/ father \square_1
2. Adoptive mother/ father
3. Step-mother/ father / partner of child's parent
4. Foster mother/ father
5. Grand parent
6. Aunt/uncle
7. Other relative/ in law
8. Unrelated guardian

CARD A5D

Each member's relationship to respondent

Spouse/Partner 1. Husband / Wife..... 2. Partner Parent Child 9. Adoptive Son / Daughter...... Brother/Sister Other 17. Parent-in-law / Partner's Parent..... 19. Other non-relative \Box_{19}

^{*}Please code as adoptive parent only if the Study Child is not the biological child of either you or your spouse/partner.

CARD A5E

Current status

1.	Pre-school
2.	School/ Education
3.	At work/ training
4.	Unemployed
5.	Retired5
6.	Home Duties
7.	Other

CARD B2

Was the Study Child born late, on time or early?

1. Late birth (42 weeks or more)
2. On time (37-41 weeks)
3. Somewhat early (33-36 weeks)
4. Very early (32 weeks or less)

CARD B3

What was the mode of delivery?

1. Normal birth
2. Suction assisted birth
3. Forceps assisted birth
4. Elective Caesarean
5. Emergency Caesarean
6. Other [please specify]

CARD B4b.

How old was Study Child when he/she came home from hospital (or special care)?

. Less than 1 week	1
. 1-4 weeks[2
. 5-8 weeks[3
. 9-12 weeks[4
. 3-6 months	5
. 7-12 months[6
. More than 12 months	\Box_7

CARD B10

In general, how would you describe the Study Child's health in the last year?

1. Very healthy, no problems $\ \ \ \ \ \ \ \ \ \ \ \ \ $
2. Healthy, but a few minor problems2
3. Sometimes quite ill $_3$
4. Almost always unwell

CARD C11

Treatment Study Child received for sight problem:

A. Laser treatment	1
B. Surgical Operation	2
C. Patch	3
D. Glasses	4
E. Other, please specify	5
F. No treatment	

CARD C13

Treatment given to the Study Child for hearing problem:

A. Hearing aid	1
B. Grommets	2
C. Cochlear implant	
D. Other, please specify	4
E. No treatment	

CARD C15

What speech problems does the Study Child have?

A. Reluctant to speak \square_1
B. Speech not clear to the family \square_2
C. Speech not clear to others 3
D. Difficulty finding words \square_4
E. Difficulty putting words together5
F. Voice sounds unusual
G. Stutters or stammers $\boxed{7}$
H. Lisps
I. Other

In the last 24 hours has the Study Child had the following foods and drinks once, more than once, or not at all?

		More than	Not
	Once	Once	At All
A. Fresh fruit	₁	<u>2</u>	3
B. Fruit juice	. <u>1</u>	<u>_</u> 2	3
C. Meat, Chicken, Fish	. <u>1</u>		3
D. Eggs	. <u>1</u>	<u>_</u> 2	3
E. Cooked vegetables	. <u>1</u>		3
F. Raw vegetables or salad	. <u>1</u>		3
G. Meat pie, hamburger, hot dog,			
sausage or sausage roll	₁		3
H. Hot chips or French fries	₁		3
I. Crisps or savoury snacks	₁		3
J. Bread	. <u>1</u>		3
K. Potatoes / Pasta/ Rice	. <u>1</u>		3
L. Cereals	1		3
M. Biscuits, doughnuts, cake, pie or chocolate	. <u>1</u>		3
N. Cheese/yoghurt/ fromage frais	. <u> </u>		3
O. Low fat Cheese/ low fat yoghurt	. <u> </u>		3
P. Water (tap water/ still water / sparkling water)	. <u> </u>		3
Q. Soft drinks/minerals/cordial/squash/ (not diet)	₁		3
R. Soft drinks/minerals/cordial/squash/ (diet)	1		3
S. Full cream milk or full cream milk products	1		3
T. Skimmed milk or skimmed milk products	1		3

Approximately, how much milk did the Study Child drink in the last 24 hours?

1. Up to ½ pint (Approx ¼ litre)
2. ½ to 1 pint (Approx ¼ - ½ litre)
3. 1- ½ pints (Approx ½ - 11itre)
4. More than 1 ½ pint (More than 1 litre)

Which of the following does he/she usually eat?

A. Cereal \square_1
B. Toast/Bread
C. Fruit
D. Porridge
E. Cooked breakfast5
F. Yoghurt / Cheese
G. Eggs
H. Other (specify)

Who would usually eat with the Study Child at that meal

A. Father \Box_1
B. Mother
C. Brothers / Sisters/ other children in the household
D. Other relatives
E. Other unrelated adults (childminder, nanny etc)
F. Friend(s)
G. Someone else (specify)
H. No one / child eats alone

Is the Study Child on any type of special diet e.g. vegetarian, vegan, coeliac etc.?

1. No	<u></u> 1
2. Yes, vegetarian	
3. Yes, vegan	
4. Yes, coeliac	
5. Yes, other (Specify)	

[Int. vegan diet: does not eat meat, poultry, fish, eggs, buttermilk or cheese]

Do you think the Study Child is:

1. Very underweight
2. Moderately underweight
3. Slightly underweight
4. About the right weight
5. Slightly overweight
6. Moderately overweight
7. Very overweight

How many times in the past 14 days has the Study Child done at least 20 minutes of hard exercise that was hard enough to make them breathe heavily and make their heart beat fast? (Hard exercise includes, for example, playing football, jogging or fast cycling. Include time in physical education class.)

1. None	1
2. 1 to 2 days[
3. 3 to 5 days	<u></u> 3
4. 6 to 8 days	<u></u> 4
5. 9 or more days	\neg 5

How many times in the past 14 days has the Study Child done at least 20 minutes of light exercise that was not hard enough to make them breathe heavily and make their heart beat fast? (Light exercise includes, walking or slow cycling). Include time in physical education class.)

1. None	1
2. 1 to 2 days	2
3. 3 to 5 days	🔲 3
4. 6 to 8 days	4
5. 9 or more days	\Box_5

How far away is the school from the Study Child's home (one-way distance)?

1. Less than ½mile (1km)
2. ½ to 1 mile (1-2km)
3. 1-5 miles (2-8km)
4. More than 5 miles away (8km)
5. Attends boarding school

CARD F5

Which of the following best describes how often you usually drink alcohol?

1. Never
2. Less than once a month
3. 1-2 times a month
4. 1-2 times a week
5. 3-4 times a week
6. 5-6 times a week
7. Every day

CARD F7

Do you think you are:

1. Very underweight	
2. Moderately underweight	
3. Slightly underweight	
4. About the right weight	
5. Slightly overweight	5
6. Moderately overweight	
7. Very overweight	

On a normal weekday during term time, how many hours does the Study Child spend watching television, videos or DVDs? Please remember to include time before school as well as time after school?

1. None	1
2. Less than an hour	2
3. 1 hour to less than 3 hours	
4. 3 hours to less than 5 hours	4
5. 5 hours to less than 7 hours	5
6. 7 hours or more	

On a normal weekday during term time, about how many hours does the Study Child spend reading for pleasure [NOT during school]? Include time when the child reads to themselves or is read to by someone else. Do not include time spent listening to books on audio tapes, records, cds or a computer.

1. None	
2. Less than an hour	
3. 1 hour to less than 3 hours	į
4. 3 hours to less than 5 hours	
5. 5 hours to less than 7 hours	
6. 7 hours or more	,
7. Child can't read	

On a normal weekday, during term-time, about how much time does the Study Child spend using the computer. Please include time before school as well as time after school. DO NOT include time spent using computers in class

1. None
2. Less than an hour
3. 1 hour to less than 3 hours
4. 3 hours to less than 5 hours
5. 5 hours to less than 7 hours
6. 7 hours or more

On a normal weekday, during term-time, about how much time does the Study Child spend playing video games such as, Playstation, X-box, Nintendo etc? Please include time before school as well as time after school. DO NOT include time spent using computers in class.

1. None
2. Less than an hour
3. 1 hour to less than 3 hours
4. 3 hours to less than 5 hours
5. 5 hours to less than 7 hours \square_5
6. 7 hours or more

CARD H1

Has the Study Child ever experienced any of the following:

A. Death of a parent \square_1
B. Death of a close family member (please specify)2
C. Death of close friend3
D. Divorce/separation of parents
E. Moving house5
F. Moving country
G. Stay in foster home/ residential care
H. Serious illness/injury
I. Serious illness/injury of a family member
J. Drug taking/alcoholism in the immediate family
K. Mental disorder in immediate family
L. Conflict between parents
M. Parent in prison
N. Other disturbing event (please specify)
O. None of the above

CARD H2

Listed below is a set of statements, which could be used to describe the Study Child's behaviour. For each item, please indicate whether it is Not True, Somewhat True or Certainly True. It would help us if you answered all items as best you can even if you are not absolutely certain. Please give answers on the basis of he Study Child's behaviour over the last six months. Use answers 1,2 or 3 as on the card if you like.

	(1) Not True	(2) Somewhat True	(3) Certainly True
A. Considerate of other people's feelings	1	2	🔲 3
B. Restless, overactive, cannot stay still for long	□1	2	3
C. Often complains of headaches, stomach aches or sickness .	□1	2	3
D. Shares readily with other children (treats, toys, pencils etc.)	□1	2]3
E. Often has temper tantrums or hot tempers	1	2	3
F. Rather solitary, tends to play alone	□1	2]3
G. Generally obedient, usually does what adults request	□1	2]3
H. Many worries, often seems worried	□1	2	3
I. Helpful if someone is hurt, upset or feeling ill	□1	2	3
J. Constantly fidgeting or squirming	□1	2]3
K. Has at least one good friend	□1	2]3
L. Often fights with other children or bullies them	□1	2]3
M. Often unhappy, down-hearted or tearful	1	2	3
N. Generally liked by other children	□1	2]3
O. Easily distracted, concentration wanders	□1	2]3
P. Nervous or clingy in new situations, easily loses confidence	1	2	3
Q. Kind to younger children	□1	2]3
R. Often lies or cheats	□1	2]3
S. Picked on or bullied by other children	1	2	3
T. Often volunteers to help others (parents, teachers, other child	lren) <u></u> 1	2]3
U. Thinks things out before acting	1	2]3
V. Steals from home, school or elsewhere	1	2	3
W. Gets on better with adults than with other children	1	2	3
X. Many fears, easily scared	□1	2	3
Y. Sees tasks through to the end, good attention span	□1	2]3

CARD H3

Thinking about the child's temperament, how characteristic of the Study Child are the following descriptions?

	(1) Not Chara'istic	(2)(3) Occasionally Chara'istic		(5) Chara'istic	Very Chara'istic
A. Child tends to be shy	1	2	3		5
B. Child cries easily.	1	2	3		5
C. Child likes to be with people.	1	2	3		5
D. Child is always on the go	1	2	3		5
E. Child prefers playing with others rather than alon	e1	2	3		5
F. Child tends to be somewhat emotional	1	2	3		5
G. When child moves about, he/she usually					
moves slowly	1	2	3		5
H. Child makes friends easily	1	2	3		5
I. Child is off and running as soon as he/she wakes up in the morning.	1	2	3		5
J. Child finds people more stimulating than anything else.	1	2	3		5
K. Child often fusses and cries	1	2	3		5
L. Child is very sociable	1	2	3		5
M. Child is very energetic	1	2	3		5
N. Child takes a long time to warm up to strangers.	1	2	3		5
O. Child gets upset easily	1	2	3		5
P. Child is something of a loner.	1	2	3		5
Q. Child prefers quiet, inactive games to more active ones.	1	2	3		5
R. When alone, child feels isolated	1	2	3		5
S. Child reacts intensely when upset	1	2	3		5
T. Child is very friendly with strangers					

What is the MAIN type of out-of-school care, if any, that you CURRENTLY use during term time for the Study Child. In other words, who is he/she with on a regular basis, outside of holiday periods and weekends

1. Child minded at home by me or resident partner]1
2. Looking after him/herself or being cared for by a sibling	2
3. Child minded by non-resident partner]3
4. Unpaid relative (or family friend) in your own home]4
5. Unpaid relative (or family friend) in his/her own home]5
6. Paid relative (or family friend) in your own home]6
7. Paid relative (or family friend) in his/her own home]7
8. Paid childminder in your own home	8
9. Paid childminder in his/her own home	9
10. Au Pair / Nanny]10
11. Paid after-school care in group setting]11
12. Homework club]12
13. After-school activity-based facility]13
14. Special needs facility]14
15. Activity Camps (Sports recreation arts/crafts etc)	_
16. Other (specify)]16

During an average week does the Study Child participate in any clubs or organisations outside of school hours. If yes, does the activity have to be paid for?

	Participate in activity?		Pay for activity?	
	Yes	No	Yes	No
<u>Activity</u>				
A. Sports/Fitness club (gym., GAA, soccer, hockey etc)	1		1	2
B. Cultural activities (dance, ballet, music, arts, drama etc.).	1	2	1	2
C. Youth club	1	2	1	2
D. Scouts/ Guides/ Boy's Brigade / Girl's Brigade	1	2	1	2
E. Homework club	1	2	1	
F. Other (specify)	∏₁			

During the last school year, about how many days was Study Child absent from school for any reason

1.0 days
2. 1 –3 days
3. 4 to 6 days
4. 7 to 10 days
5. 11 to 20 days
6. More than 20 days
7. Not in school last year

What was the main reason for Study Child being absent from school?

1. Health reasons (illness or injuries)
2. Problems with transportation
3. Problems with the weather
4. A family vacation
5. A fear of school (school phobia)
6. A problem with the teacher
7. A problem with children at school
8. Difficulties with childcare arrangements
9. Other

How often is the Study Child given homework?

1. Never	
2. Less than once a month	_2
3. Once a month	<u></u>
4. A few times a month	<u>4</u>
5. Once a week	<u></u>
6. A few times a week	\Box_6
7. Daily	\prod_{7}

On days when the Study Child is given homework, how much time does he or she usually spend doing homework?

1. 0 to 15 minutes
2. 16 to 30 minutes
3. 31 minutes to less than one hour
4. 1 to less than 1.5 hours
5. 1.5 to less than 2 hours
6. 2 to less than 3 hours
7. 3 to less than 4 hours
8. 4 hours or more

CARD J13 / J14

Based on your knowledge of child's schoolwork, including his/her report cards, how well in general do you think he/she is doing in Mathematics / Reading relative to other children of his/her age?

Do	you	think	he/	'she	is:
----	-----	-------	-----	------	-----

1. Poor	. 🔲 1
2. Below Average	2
3. Average	. 🔲 3
4. Above Average	4
5. Excellent	. \Box_5

Taking everything into account, how far do you expect the Study Child will go in his/her education or training?

1. Junior Certificate or equivalent
2. Leaving Certificate or equivalent
3. An apprenticeship or trade
4. Diploma/Certificate
5. Degree
6. Postgraduate/higher degree

What form did the bullying take?

A. Physical bullying
B. Verbal bullying
C. Electronic [phone messaging, emails, bebo etc]
D. Written messages/notes etc
E. Exclusion.
F. Other (specify)

What was the reason for the bullying?

A. Ethnicity
B. Physical/Learning disability
C. Religion
D. Class performance
E. Physical appearance (clothes, glasses, weight etc.) 5
F. Gender role
G. Teacher's pet
H. Family background
I. Other (specify)

CARD J22

What is the nature of the difficulty or disorder?

A. Dyslexia (incl. Dysgraphia, dyscalculia) $\hfill \square_l$
B. ADHD (Attention deficit hyperactivity disorder)
C. Autism
D. Aspergers Syndrome
E. Speech & Language Difficulty
F. Dyspraxia
G. Slow progress (reasons unclear)
H. Other

I am going to read out some statements about the relationship between you and your child. Please listen to each statement and describe the degree to which each of the following statements currently applies.

(1) (2) (3) (4) (5)

	(• /	(-)	(0)	(-)	(0)
	Definitely es not apply	Not really	Neutral, not sure	• • •	Definitely applies
A. I share an affectionate, warm relationship with	_	_		_	
my childB. My child and I always seem to be struggling	· 🔲1	2	3	4	5
with each other.					
C. If upset, my child will seek comfort from me	=	=	3	4	5
		2	3	4	5
D. My child is uncomfortable with physical affection					
or touch from me.			3	4	5
E. My child values his/her relationship with me	· <u> </u> 1	2	3	4	5
F. My child appears hurt or embarrassed when I					
correct him/her.	· <u> </u> 1	2	3	4	5
G. My child does not want to accept help when					
he/she needs it.	∐1	2	3	4	5
H. When I praise my child, he/she beams with	_	_			
pride	. ∐1	2	3	4	5
I. My child reacts strongly to separation from me.		2	3	4	5
J. My child spontaneously shares information abou					_
himself/ herself			3	4	5
K. My child is overly dependent on me	1	🔲 2	3	4	5
L. My child easily becomes angry at me	. 🔲 1	2	3	4	5
M. My child tries to please me	. 🔲 1	🔲 2	3	4	5
N. My child feels that I treat him/her unfairly	🗖 1	2	3		
O. My child asks for my help when he/she really	_	_		_	<u> </u>
does not need help	. □₁	\square_2	\square_3	\Box_{4}	\Box_5
P It is easy to be in tune with what my child is		<u></u>			
feeling	. 🗖	\Box_2			\square_{5}
Q. My child sees me as a source of punishment ar					
criticism.				\Box	
R. My child expresses hurt or jealousy when I sper				4	
time with other children.				\Box .	□₌
S. My child remains angry or is resistant after bein			3	4	5
disciplined.					
		2	3	4	5
T. When my child is misbehaving, he/she responds					
to my look or tone of voice.			3	4	5
U. Dealing with my child drains my energy	· 🗀1	2	3	4	5
V. I've noticed my child copying my behaviour or					
ways of doing things	· <u> </u> 1	2	3	4	5
W. When my child is in a bad mood, I know we're					
in for a long and difficult day	∐1	2	3	4	5
X. My child's feelings toward me can be		_	_	_	
unpredictable or can change suddenly	· 🔲1	2	3	4	5
Y. Despite my best efforts, I'm uncomfortable with					
how my child and I get along	· 🔲 1	2		4	5 N /A
Z. I often think about my child when at work	. 🔲 1	2	3	4	5
AA. My child whines or cries when he/she wants		_			
something from me.	. □₁	\square_2	\square_3	\Box_{4}	\square_5
AB. My child is sneaky or manipulative with me					
AC. My child openly shares his/her feelings and				٠٠٠٠٠٠٠٠٠٠٠٠٠٠٠٠٠٠٠٠٠٠٠٠٠٠٠٠٠٠٠٠٠٠٠٠٠٠	∪
experiences with me.	. 🗖	\Box			
AD. My interactions with my child make me feel	·	∠	b	4	D
effective and confident as a parent	\Box			\Box .	□ <u>-</u>
oncoure and confident as a parent	· L_11	L 12		14	

How often do you do the following when the Study Child misbehaves

	(1) Never	(2) Rarely	(3) Now and Again	(4) Regularly	(5) Always	(6) Can't say
A. Discuss/Explain why behaviour was wrong	<u> </u> 1 .	2.			5	6
B. Ignore him/her	<u></u>	2		4	5	6
C. Smack him/her	<u></u>	2		4	5	6
D. Shout or yell at him/her	<u></u>	2		4	5	6
E Send him/her out of the room or to their bedroo	om 🔲 ı .	2	3	4	5	6
F. Take away treats/pocket money	<u></u>	2		4	5	6
G. Tell him/her off	<u>_1</u> .	2	3	4	5	6
H. Bribe him/her	<u></u>	2	3	4	5	6
I. Ground him/her	<u>_1</u> .	2		4	5	6

Now, I'd like to ask you about the time the Study Child spends with you including times when others are present. How many days per week do you:

7 d	(1) Every day/ lays per week	(2) 3-6 days per week	(3) 1-2 days	(4) 1-2 times per month	(5) Rarely/ Never
A. Sit down to eat together	·		3	4	5
B. Play sports, cards or games together		2	3	4	5
C. Talk about things together	🔲 1	2	3	4	5
D. Do household activities together (e.g. gardening, cooking, cleaning etc.)		2	3		5
E. Go on an outing together (including going shopping)	🔲 1	2	3	4	5

How often does the Study Child get together with, see or spend time with the following people (excluding those living in your home)

	(1)	(2)	(3)	(4)
	Quite a	Now and		Don't
	lot	again	Rarely	have
A. Grandparents	1	2	3	4
B. Uncles/Aunts	1	2	3	
C. Cousins	1		3	🗀 4

CARD K8/K12

Study Child's religious denomination (if any)

1. Christian – no denomination	1
2. Roman Catholic	2
3. Anglican/Church of Ireland/Episcopalian	3
4. Other Protestant	4
5. Jewish	5
6. Muslim	6
7. Other (specify)	\Box_7

I would now like to ask some questions about the Study Child's behaviour over the last 12 months please tell me whether the following 7 statements are true or false for him/her.

True False

	True	raise
A. Often started fights or bullies, threatens or intimidates others	1	2
B. Has been physically cruel to other people or animals	<u> </u>	2
C. Deliberately destroyed or damaged property	<u> </u>	2
D. Often lied to obtain goods or favours (i.e., 'cons' others)	<u> </u>	2
E. Has stolen items of value without confronting a victim (e.g.,		
shoplifting, but without breaking and entering)	<u> </u>	2
F. Has run away from home overnight at least twice while		
living in parental home (or once for a lengthy period)	<u> </u>	2
G. Often truanted from school	<u> </u>	2

From this card, please tell me which best describes your (and your partner's) occupancy of the accommodation?

1. Owner occupied (with or without a mortage) $_1$
2. Being purchased from a Local Authority under a Tenant Purchase Scheme
3. Rented from a Local Authority
4. Rented from a Voluntary Body
5. Rented from a Private Landlord5
6. Living with and paying rent to your (or your partner's) parent(s)6
7. Occupied free of rent with your (or your partner's) parent(s) ₇
8. Occupied free of rent from your or your partner's job

Which of these descriptions BEST describes your usual situation in regard to work?

CARD L22d

From the reasons listed on this card could you tell me which is the single most important reason for you not working in a paid job outside the home?

1. I can't find a job
2. I chose not to work
3. I am caring for an elderly or ill relative or friend \square_3
4. I prefer to be at home to look after my children myself \square_4
5. I cannot earn enough to pay for childcare $_{5}$
6. I cannot find suitable childcare
7. There are no suitable jobs available for me \Box_7
8. My family would lose Social Welfare or medical benefits if I was earning
9. Other reason (please specify

CARD L23/L24

Sources of Income

- A. Wages or Salaries
- B. Income from Self-Employment
- C. Income from Farming
- D. Children's Allowance / Child Benefit
- E. Other Social Welfare Payments
- F. Other Income (incl. income from maintenance payments, investments, savings, dividends, private pensions, property)

HOUSEHOLD NET INCOME AFTER DEDUCTIONS OF TAX AND PRSI

Per Week	Per Month	Per Year	Category
A. Under €230	Under €1,000	Under €12,000	A→Section A, Card L27
B. €231 to under €35	0€1,001 to under €1,500	€12,001 to under €18,00	00 B→ Section B, Card L27
C. €351 to under €46	0€1,501 to under €2,000	€18,001 to under €24,00	00 C→ Section C, Card L27
D. €461 to under €57	5€2,001 to under €2,500	€24,001 to under €30,00	00 D→ Section D, Card L27
E. €576 to under €80	0€2,501 to under €3,500	€30,001 to under €42,00	00 E→ Section E, Card L27
F. €801 to under €92	5€3,501 to under €4,000	€42,001 to under €48,00	00 F→ Section F, Card L27
G. €926 to under €1,	150 €4,001 to under €5,000	€48,001 to under €60,00	00 G→ Section G, Card L27
H. €1,151 to under €1	,500 €5,001 to under €6,500	€60,001 to under €78,00	00 H→ Section H, Card L27
I. €1,501 to under €1,	850€6,501 to under €8,000	€78,001 to under €96,00	00 I→ Section I, Card L27
J. €1,851 or more	€8,001 or more	€96,001 or more	J→ Section J, Card L27

HOUSEHOLD NET INCOME AFTER DEDUCTIONS OF TAX AND PRSI

Α	Per week	under €75⊔ ₁	€75 to €150	€151 to €230
	Per Month	€0 to €300	€301 to €650	€651 to €1,000
	Per Year	€0 to €4,000⊔ ₁	€4,001 to €8,000	€8,001 to €12,000
В	Per week	€231 to €270	€271 to €310	€311 to €350
	Per Month	€1,001 to €1,150	€1,151 to €1,350	€1,351 to €1,500
	Per Year	€12,001 to €14,000 ₁	€14,001 to €16,000 □ ₂	€16,001 to €18,000
С	Per week	€351 to €390	€391 to €420	€421 to €460
	Per Month	€1,501 to €1,700	€1,701 to €1,800	€1,801 to €2,000
	Per Year	€18,001 to €20,000 ₁	€20,001 to €22,000 □2	€22,001 to €24,000 _] ₃
D	Per week	€461 to €500	€501 to €535	€536 to €575
	Per Month	€2,001 to €2,150 ₁	€2,151 to €2,300	€2,301 to €2,500
	Per Year	€24,001 to €26,000 ₁	€26,001 to €28,000 □ ₂	€28,001 to €30,000 _]
Ε	Per week	€576 to €650⊔1	€651 to €750	€751 to €800
	Per Month	€2,501 to €2,800 ₁	€2,801 to €3,250	€3,251 to €3,500
	Per Year	€30,001 to €34,000 ₁	€34,001 to €38,000 □ ₂	€38,001 to €42,000
F	Per week	€801 to €850	€851 to €880	€881 to €925
	Per Month	€3,501 to €3,650 ₁	€3,651 to €3,800	€3,801 to €4,000
	Per Year	€42,001 to €44,000 _{□1}	€44,001 to €46,000 □2	€46,001 to €48,000
G	Per week	€926 to €1,000	€1,001 to €1,050	€1,051 to €1,150
	Per Month	€4,001 to €4,300	€4,301 to €4,600	€4,601 to €5,000
	Per Year	€48,001 to €52,000□ ₁	€52,001 to €56,000 □ ₂	€56,001 to €60,000
Н	Per week	€1,151 to €1,250	€1,251 to €1,375	€1,376 to €1,500
	Per Month	€5,001 to €5,500	€5,501 to €6,000	€6,001 to €6,500
	Per Year	€60,001 to €66,000 ₁	€66,001 to €72,000 □ ₂	€72,001 to €78,000
I	Per week	€1,501 to €1,600	€1,601 to €1,750	€1,751 to €1,850
	Per Month	€6,501 to €7,000 ₁	€7,001 to €7,500	€7,501 to €8,000
	Per Year	€78,001 to €84,000□ ₁	€84,001 to €90,000 □ ₂	€90,001 to €96,000
J	Per week	€1,851 to €2,100	€2,101 to €2,400	€2,401 or more
	Per Month	€8,001 to €9,250 ₁	€9,251 to €10,500 □ ₂	€10,501 or more
	Per Year	€96,000 to €110,000□ ₁	€11,0001 to €125,000 □ ₂	€125,001 or more

Now I'd like to record information on any Social Welfare payments which are received by anyone in your household. Looking at this card could you tell me whether or not anyone in the household currently receives any of these Social Welfare Payments.

Social Welfare Payment		Social Welfare Payment	
UNEMPLOYMENT PAYMENTS			
1. Jobseeker's Benefit		2. Jobseeker's Allowance or	\square_2
	Ш1	Unemployment Assistance	<u> </u>
EMPLOYMENT SUPPORTS			
3. Family Income Supplement	<u></u> 3	Back to Work Enterprise Allowance	<u></u>
4. Farm Assist	<u>4</u>	7. Part-time Job Incentive Scheme	□ 7
5. Back to Work Allowance (Employees)	5	8. Back to Education Allowance	<u>_8</u>
9. Supplementary Welfare Allowance (SWA)	<u>9</u>		
ONE-PARENT FAMILY / WIDOW(ER)			
PAYMENTS			
10. Widow's or Widower's (Contributory) Pension	□ ₁₀	14. Deserted Wife's Allowance	\square_{14}
11. Deserted Wife's Benefit	□ ₁₁	15. Prisoner's Wife's Allowance	□15
12. Widowed Parent Grant	<u>12</u>	16. One-Parent Family Payment	□16
13. Widow's or Widower's (Non-Contrib) Pension	<u>13</u>		
CHILD RELATED PAYMENTS			
17. Maternity Benefit	□17	19. Health & Safety Benefit	□19
18. Adoptive Benefit	□ ₁₈	20. Guardian's Payment (Contributory)	<u></u>
		21. Guardian's Payment (Non-Contributory)	<u></u>
DISABILITY AND CARING PAYMENTS			
22.Illness Benefit	<u></u>	28. Injury Benefit	□ 28
23. Invalidity Pension	<u></u>	29. Incapacity Supplement	<u></u>
24. Disability Allowance	24	30. Disablement Benefit	30
25. Blind Pension	25	31. Medical Care Scheme	□ 31
26. Carer's Benefit	26	32. Constant Attendance Allowance	32
27.Carer's Allowance	27	33. Death Benefits (Survivor's Benefits)	
RETIREMENT PAYMENTS			
34. State Pension (Transition)	<u>34</u>	36. State Pension Non-Contributory	<u>36</u>
35. State Pension (Contributory)		37. Pre-Retirement Allowance	

Looking at this card and thinking of your household's total income from all sources and all household members, approximately what proportion of your total household income would you say comes from social welfare payments of any kind – including Children's Allowance /Child Benefit?

1. None		1
2. Less 5 %		2
3. 5% to less 20%		2
4. 20% to less 50%		4
5. 50% to less 75%		5
6. 75% to less than 100%	[6
7. 100%	$ egin{array}{c} egi$	

NET INCOME OF COUPLE (SPOUSE/PARTNER) AFTER DEDUCTIONS OF TAX AND PRSI

Per Week	Per Month	Per Year	Category
A. Under €230	Under €1,000	Under €12,000	A→Section A, Card L27
B. €231 to under €350	0€1,001 to under €1,500 .	€12,001 to under €18,00	00 B→ Section B, Card L27
C. €351 to under €46	0€1,501 to under €2,000 .	€18,001 to under €24,00	00 C→ Section C, Card L27
D. €461 to under €57	5€2,001 to under €2,500 .	€24,001 to under €30,00	00 D→ Section D, Card L27
E. €576 to under €80	0€2,501 to under €3,500 .	€30,001 to under €42,00	00 E→ Section E, Card L27
F. €801 to under €925	5€3,501 to under €4,000 .	€42,001 to under €48,00	00 F→ Section F, Card L27
G. €926 to under €1,1	50 €4,001 to under €5,000 .	€48,001 to under €60,00	00 G→ Section G, Card L27
H. €1,151 to under €1	,500 €5,001 to under €6,500 .	€60,001 to under €78,00	00 H→ Section H, Card L27
I. €1,501 to under €1,	850€6,501 to under €8,000 .	€78,001 to under €96,00	00 I→ Section I, Card L27
J. €1,851 or more	€8,001 or more	€96,001 or more	J→ Section J, Card L27

NET INCOME OF <u>COUPLE (SPOUSE/PARTNER)</u> AFTER DEDUCTIONS OF TAX AND PRSI

Α	Per week	under €75 □1	€75 to €150	€151 to €230
	Per Month	€0 to €300	€301 to €650	€651 to €1,000
	Per Year	€0 to €4,000	€4,001 to €8,000	€8,001 to €12,000
В	Per week	€231 to €270	€271 to €310	€311 to €350
	Per Month	€1,001 to €1,150	€1,151 to €1,350 □ ₂	€1,351 to €1,500
	Per Year	€12,001 to €14,000 □ ₁	€14,001 to €16,000 □ ₂	€16,001 to €18,000 _{□3}
С	Per week	€351 to €390	€391 to €420	€421 to €460
	Per Month	€1,501 to €1,700	€1,701 to €1,800	€1,801 to €2,000
	Per Year	€18,001 to €20,000 □ ₁	€20,001 to €22,000 □ ₂	€22,001 to €24,000 _{□3}
D	Per week	€461 to €500	€501 to €535	€536 to €575
	Per Month	€2,001 to €2,150	€2,151 to €2,300 □ ₂	€2,301 to €2,500
	Per Year	€24,001 to €26,000 □ ₁	€26,001 to €28,000 □2	€28,001 to €30,000 _{□3}
Е	Per week	€576 to €650	€651 to €750	€751 to €800
	Per Month	€2,501 to €2,800	€2,801 to €3,250	€3,251 to €3,500
	Per Year	€30,001 to €34,000 □ ₁	€34,001 to €38,000 □2	€38,001 to €42,000 _{□3}
F	Per week	€801 to €850	€851 to €880	€881 to €925
	Per Month	€3,501 to €3,650	€3,651 to €3,800 □ ₂	€3,801 to €4,000
	Per Year	€42,001 to €44,000 □ ₁	€44,001 to €46,000 □ ₂	€46,001 to €48,000 _{□3}
G	Per week	€926 to €1,000	€1,001 to €1,050	€1,051 to €1,150
	Per Month	€4,001 to €4,300	€4,301 to €4,600	€4,601 to €5,000
	Per Year	€48,001 to €52,000 □ ₁	€52,001 to €56,000 □ ₂	€56,001 to €60,000 _{□3}
Н	Per week	€1,151 to €1,250	€1,251 to €1,375	€1,376 to €1,500
	Per Month	€5,001 to €5,500	€5,501 to €6,000	€6,001 to €6,500 _]
	Per Year	€60,001 to €66,000 □ ₁	€66,001 to €72,000 □ ₂	€72,001 to €78,000 _{□3}
1	Per week	€1,501 to €1,600	€1,601 to €1,750	€1,751 to €1,850
	Per Month	€6,501 to €7,000	€7,001 to €7,500	€7,501 to €8,000 _{□3}
	Per Year	€78,001 to €84,000 □ ₁	€84,001 to €90,000 □ ₂	€90,001 to €96,000 _{□3}
J	Per week	€1,851 to €2,100	€2,101 to €2,400	€2,401 or more
	Per Month	€8,001 to €9,250	€9,251 to €10,500 □ ₂	€10,501 or more
	Per Year	€96,000 to €110,000 ₁	€11,0001 to €125,000 □2	€125,001 or more

What is the highest level of education you have completed to date?

1. Primary or less
2. Intermediate/ junior Group Certificate or equivalent
3. Leaving Certificate or equivalent
4. Diploma/Certificate
5. Primary Degree
6. Postgraduate/higher degree

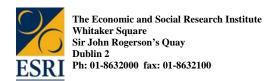
What language or languages do you and your partner speak with the study child most often at home?

English \square_1
Irish
Arabic
French
Polish5
Russian
Czech
Latvian
Portuguese
Spanish
Chinese
Lithuanian 12
Romanian
Other (specify)

What is your ethnic or cultural background?

White
1. Irish
2. Irish Traveller
3. Any other white background 3
Black or Black Irish
4. African
5. Any other Black background5
Asian or Asian Irish
6. Chinese
7. Any other Asian background
Other – incl. mixed background
8. Other (specify)









GROWING UP IN IRELAND – the national longitudinal study of children STRICTLY CONFIDENTIAL

MOTHER / LONE FATHER QUESTIONNAIRE - SUPPLEMENTARY SECTION

AREA HOUSEHOLD RESPONDENT
Interviewer Name Interviewer Number
S0. We have a few final questions that we would like to ask you. As some of these may be considered sensitive we have included them in a section for you to complete by yourself. However if you would like me to administer it I am happy to do so. So would you like me to administer this questionnaire to you or would you like to complete it yourself? Administer it
Once again, we would like to assure you that <u>ALL THE INFORMATION PROVIDED IS TREATED IN THE STRICTEST CONFIDENCE</u> .
S1. Are you the biological parent of the Study Child?
Yes ☐ ₁ → Go to S2 No ☐ ₂ → Go to S4
S2. Have there been any period(s) of 3 months or longer when the Study Child didn't live with you?
Yes
S3. How many periods of 3 months or longer when the Study Child didn't live with you? One
S4. Are you the adoptive parent of the Study Child? Yes
S5. Was that a domestic or an inter-country adoption?
Domestic Inter-country
S6. Was that a within family adoption? S7. From which country?
Yes
S8. What age was the Study Child when you adopted him / her?yearsmonths NOW PLEASE GO TO S14
S9. Are you the foster parent of the Study Child?
Yes
S10. How long has the Study Child been with your family?yrsmthswks
S11. Do you anticipate that this will be a long-term foster placement? Yes
S12. How many <u>previous</u> foster placements has the Study Child been in?
previous placements Don't Know
S13. Immediately before coming to live with you was the Study Child living with another foster family, his / her own family or in institutional care?
Another foster family□₁ Own family□₂ Institutional care□₃
NOW PLEASE GO TO S14

S14. Can you tell me w Married and living with hu						atus?		
Married and separated from								
Divorced								
Widowed								
Never married								
S15. In what year did y	ou marry you	ır (forme	r) spous	e?	(year)			
S16. Since when have y	ou been livin	g apart /	spouse	deceased	?	(year)		
S17. May I just check w	hether vou a	re curre	ntlv livin	a with son	neone in the	household	as a coupl	e?
Yes			_	_				
Yes		NO	<u></u> 2	Go to S26				
S18. Since when have y	you and your	spouse	or partn	er been liv	ing togethe	r?	_ (mth)	(year)
S19. Many couples arg	ue from time	to time.	Roughly	how ofter	n would you	and your s	oouse / par	tner argue?
Most days		∏ ₁ →Go	to S20					
At least once a week		∏ ₂ →Go	to S20					
Less than once a week								
Hardly ever								
Never								
S20. How often would y			child(ren)	?				
Most days		<u></u> 1						
At least once a week		\square_2						
Less than once a week		\square_3						
Hardly ever		\Box						
Never		=:						
S21. When you and you	ur partner arg	jue, now			Natura			A less a s.t. a le
				nost never/ never	Not very often	Sometimes	Often	Almost always
Shout or yell at each oth	or							always
Through a compatible of the coll	Ե!	• • • • • • • • • • • • • • • • • • • •		<u> </u>	2	3		
Throw something at each								
Push, hit or slap each ot					2	🗀 3	4	5
S22. And to end an arg	ument, how	often wo	•	ost never/	Not very			Almost always
				never	often	Sometimes	Often	always
Compromise				1			4	
Apologise Change the subject						3		
Change the subject				_ _'		3		
Agree to discuss the issu	ıa latar			≓'			4	
Agree to disagree	ac latel			1	 			
Has effection (bug) or m	aka a iaka ah			⊣ ¹	2			5
Use affection (hug) or m				<u> </u>	2	3	4	5
Ignore or refuse to speal						_		_
leave the room or leave	the house			<u></u> 1	2	3	4	5
S23. Most people have	disagraamar	nte in the	ir rolatio	nehine D	lassa indica	to bolow the	annrovima	eta avtant a
agreement or disagree								ite exterit o
ag. comon or aroag.co			Always	Almost	Occasionall			st Always
			Agree	Always	Disagree			,
		•	g. 00	Agree	2.009.00	2.009.	Disag	
Philosophy of life			🗖		\square_3	\Box_4		ls
Aims, goals and things b	elieved impor	tant	···		·····=• ·····	4		i_
Amount of time spent to								.5
	-				3	4		ا <u>5</u>
S24. How often would y	you say the fo	ollowing	events of	occur betw	een you an	d your partn	er?	
			Never	Less tha				
			_	once a mon	th twice a n	nonth twice a	week week	c often
Have a stimulating excha	ange of ideas.		∐1	2.		3	4	56
Have a stimulating excha Calmly discuss somethir	ng together		🔲 1			3	4	56
Work together on a proje	ect		□1			l3	4	56
							*	,5
S25. The numbers belo	w represent	different	dearees	of happin	ess in vour	relationship	. The midd	le point.
"happy," represents th								
describes the degree o							idilibei wiii	CII Dest
aescribes trie degree 0	ι παρμπιεδό,	an uning	J3 CU1151U	ereu, or ye	Jui relations	ainμ.		
0	1	2		3	4	5	\longrightarrow_{6}	
Extremely	Fairly	A little)	-	Very	Extremely	ŭ	
Unhappy	Unhappy	unhapp		рру	Нарру	Нарру	Perf	ect
- 117			-			1.1.7		

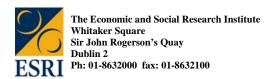
				_		
S26. Apart from your current pa born who had a close relationsh	rtner (if relevant ip with or influe	i) have you n ence on the S	ad any other p Study Child?	artners sinc	e the Study Cni	ld was
Yes] 🔲 1	No		Go to S28		
S27. How many? One		Three or mor	e□₃			
S28. Have you ever been treated	l by a medical p	rofessional f	for clinical dep	⊐ ression, anx	iety or 'nerves'	?
-		es□1	No□ ₂ →G			
S29. Was this: [Tick all that app Before the Study Child was born In first year of Study Child's life	1		Child was 1 – 4 Child was 5 - 9			
S30. Listed on this card are 8 st			ways you may	have felt or	behaved. Pleas	se indicate
how often you have felt this way	during the <i>pa</i> s	t week.	Rarely or none of the time (less than 1 day)	Some or a little of the time (1-2 days)	Occasionally or a moderate amount of the time (3-4 days)	Most or all of the time (5-7 days)
1. I felt I could not shake off the blu				- uayo,		- Gaye,
family or friends				<u> </u>	<u> </u> 3	4
3. I thought my life had been a faile	ure		1			
4. I felt fearful5. My sleep was restless				2 2	<u> </u> 3	4
6. I felt lonely					3	4
7. I had crying spells						4
S31. Thinking back over the last	year how often	have you ta Never N	ken any of the low and again	Monthly	Weekly	Daily
A. Sleeping pills B. Tranquillisers		<u>1</u>	2	3	4	5
C. Pills for depression		1	2	3		5 5
D. Cannabis / marijuana		1	2		4	5
E. Painkillers (aspirin, paracetamo F. Amphetamines or other stimular						5
G. Heroin, methadone, crack, coca	aine	1		3		5
H. Anticonvulsants I. Steroids			<u> </u> 2	3		5
S32. Have you ever been in trou born?		dai (other th	an for traffic of	ffences) sinc	:e the Study Ch	ild was
Yes	No	₂ > Go to S34				
S33. Have you ever been to pris	on? Yes	1	No2			
S34. Can we check, does the Stu	_		vith you or else	where?		
Lives here Deceased						
Temporarily lives elsewhere						
Lives elsewhere		to S35				
S35. Were you ever married to o	r did you ever li	ve with the	Study Child's fa	ather?		
Yes, married to □ ₁ Yes, live	ed with	No □ ₃ G	o to S37 Ador	otive / Foster	parent4 Go	to S50
S36. When did you separate or s	split up with the	Study Child	's father?			
Spouse / Partner died						
Longer than 4 years ago but less t	han 10 <u>□</u> ₃					
Before child was born	🔲 4					

S37. What was the nature of your relationship with the Study Child's father when you became pregnant with the study child? (Please tick one box only).
Married and living together
S38. Do you have a formal or informal custody arrangement regarding the Study Child and where he / she lives?
Formal
S39. Briefly describe that arrangement
S40. Do you and the Study Child's father have shared parenting of the Study Child on a regular basis?
Yes
S41. Please describe the nature of this shared parenting
S42. How far does the Study Child's father live from here?
Within $\frac{1}{2}$ hour's drive from here
S43. How often does the Study Child have contact with his / her father (incl. talking on the phone, texting, emailing etc.)?
Daily□ ₁ Monthly□ ₅ Once or twice a week□ ₂ Less than once a month□ ₆
Weekly
S44. Does the Study Child's father make ANY financial contribution to your household and the maintenance of the Study Child? Include any form of financial support such as rent, mortgage, direct maintenance payment etc.
No, he never makes any payment
Yes, he makes a regular payment
Yes, he makes payments as required S46. About how much per year? € per year
S47. How often do you talk to the Study Child's father about the Study Child? Several times a About once A few times a Several times a
Every day week a week month year Never □1 □2 □3 □4 □5 □6
S48. How well do you get on with the Study Child's father? Would you say your relationship is?
Very Neither positive nor Somewhat Very positive Positive negative negative negative \square_1 \square_2 \square_3 \square_4 \square_5
S49. We would like to send a short questionnaire to the Study Child's father. We would be happy to show you the content of this questionnaire before we send it. Would you be able to provide us with contact details for the Study Child's father?
Yes

THANK YOU VERY MUCH FOR TAKING PART IN THE GROWING UP IN IRELAND PROJECT.

S50. What is your date of birth? (DD/MM/YYYY) _____(day) _____(mth) ____(yr)

Father / Partner Questionnaire







GROWING UP IN IRELAND – the national longitudinal study of children STRICTLY CONFIDENTIAL **FATHER/PARTNER QUESTIONNAIRE**

AREA HOUSEHOLD RESPONDENT
Interviewer Name Interviewer Number
Time Section Started (24 hour clock) Date day mth year
Hello, I'm from the Economic and Social Research Institute (ESRI) based in Dublin. I am contacting you about <i>Growing Up in Ireland - the National Longitudinal Study of Children</i> . This is a major new government study about children in Ireland. The Department of Health & Children is funding the study through the Office of the Minister for Children (OMC) in association with the Department of Social & Family Affairs and the Central Statistics Office. The Department of Education and Science is represented on the Steering Group which oversees the study. A group of researchers led by the Economic & Social Research Institute (ESRI) and The Children's Research Centre at Trinity College Dublin is carrying out the study. I have an information leaflet here about the study. We are currently doing pilot work for this project. The study itself will involve interviewing 8,000 9 year olds and their families.
We are seeking to interview <name 9-year-old="" child="" of="" study="">'s parents and also the child him / herself. The whole interview with the parents and child will take about 90 minutes to complete.</name>
All the information you and your family provides will be treated in the strictest confidence and will not be released in any way which would allow the information you provide to be identified with you or your family.
A. INTRODUCTION
A1. [Show Card A1]Looking at Card A1, which of the following best describes your relationship with the Study Child? [Interviewer codes only if other persons are present at time of interview]
A. Biological parent (mother/ father)
A2. Int: Record gender of parent 1 Male
B: RESPONDENT'S HEALTH Now I'd like to ask you some questions about your own health.
B1. In general, how would you say your current health is?
Excellent

Yes No □2
B3. What is the nature of this problem, illness or disability? Please describe as fully as possible.
B4. Since when have you had this problem, illness or disability?(mth)(year) B5. Are you hampered in your daily activities by this problem, illness or disability? Yes, severely
[Int. Ask only if respondent is female]
B6. Can I just check, are you currently pregnant? Yes
B7. Approximately how many weeks? weeks
Time Section Ended (24 hour clock)
C: RESPONDENT'S LIFESTYLE Now I'd like to ask you to ask you some questions about your lifestyle. C1. Do you currently smoke daily, occasionally or not at all?
Daily
C3. About how many cigarettes or cigars do/did you smoke on average each day? [Int. enter '0' if less than 1 on average]
C4. Does anyone smoke in the same room as the Study Child?
Yes, on a regular basis
Never □1 Less than once a month □2 1-2 times a month □3 1-2 times a week □4 3-4 times a week □5 5-6 times a week □6 Every day □7
If currently drink alcohol between everyday and once or twice a week: C6. And on an average week, how many pints of beer, glasses of wine, and measures of spirit would you dri
Pints of Beer Glasses of Wine Measures of Spirits
C7. [Show Card C7] Looking at Card C7, do you think that you are:
Very underweight
C8. How often do you try to lose weight through dieting?
Very often
C9. What is your height without shoes?feetinches OR Metres
C10. What is your weight without clothes and shoes?stoneslbs ORKilograms

B2. Do you have any chronic physical or mental health problem, illness or disability?

D: FAMILY CONTEXT

Now I'd like to ask you some general questions about your family as a whole.

D1. Do you feel you have fun with the Study Child	every day?	Ye	S□1	No 🗌	2
D2. [Show Card D2] Here are some statements about describe the degree to which each of the statement			tween you	and your cl	nild. Please
	Definitely does not	Not really	Neutral, not sure	Applies somewhat	Definitely applies
A. I share an affectionate, warm relationship with my cl	apply hild.	2	3	🗀 4	🔲 5
B. My child and I always seem to be struggling with each other.				П ₄	5
C. If upset, my child will seek comfort from me					5
D. My child is uncomfortable with physical affection or					
touch from me.			3	4	5
E. My child values his/her relationship with me	🔲 1	2	3	4	5
F. My child appears hurt or embarrassed when I correct him/her		2	3	4	5
G. My child does not want to accept help when he/she needs it.		\Box_{b}	\prod_3	\Box_4	
H. When I praise my child, he/she beams with pride					5
I. My child reacts strongly to separation from me					<u></u> 5
J. My child spontaneously shares information about himself/ herself					<u></u>
K. My child is overly dependent on me.			3	4	🗀 5
L. My child easily becomes angry at me.					🗀 5
M. My child tries to please me				4	🗀 5
					🗀 5
N. My child feels that I treat him/her unfairly		2	3	4	🔟 5
O. My child asks for my help when he/she really does need help.		2	3	4	5
P It is easy to be in tune with what my child is feeling	🔲 1	2	3	4	5
Q. My child sees me as a source of punishment and criticism.					🗆 5
R. My child expresses hurt or jealousy when I spend tir with other children		П	\prod_3	□ 4	\Box_5
S. My child remains angry or is resistant after being disciplined.	·······		— Пз	<u> </u>	<u> </u>
T. When my child is misbehaving, he/she responds to n					
look or tone of voice		2	3	4	5
U. Dealing with my child drains my energy	🔲 1	2	3	4	5
V. I've noticed my child copying my behaviour or ways doing things.	of □ ₁	2	3	4	5
W. When my child is in a bad mood, I know we're in for long and difficult day.	r a				🗆 5
X. My child's feelings toward me can be unpredictable can change suddenly	or				
Y. Despite my best efforts, I'm uncomfortable with how child and I get along	my				
Z. I often think about my child when at work					
AA. My child whines or cries when he/she wants something from me.					
AB. My child is sneaky or manipulative with me					
AC. My child openly shares his/her feelings and					
experiences with me.		2	3	4	[]5
AD. My interactions with my child make me feel effective and confident as a parent.	ਦ □₁		\Box	\Box_{ι}	

D3. Please tell me how strongly you agree or disagree				
	Strongly Disagree Neither agree Agree Strongly N/A Disagree nor disagree Agree			
Because of your work responsibilities: A. You have missed out on home or family activities that you would have liked to have taken part in B. Your family time is less enjoyable and more pressured				
Because of your family responsibilities: C. You have to turn down work activities or opportunities you would prefer to take on D. The time you spend working is less enjoyable and more pressured				
D4. How fairly or unfairly would you say the household	tasks are distributed between you and your partner?			
Very unfairly	airly □₃ Don't have a partner □₄			
	Idren. Of the list of things below, which 3 do you think are e the rank them by entering 1 (most important), 2 (second			
Taking time to play with my child				
Taking care of my child financially				
Giving my child moral and ethical guidance				
Making sure my child is safe and protected				
Teaching my child and encouraging his or her curiosity				
Other (specify)				
D6.In general, would you describe yourself as a religion	us or spiritual person?			
Not at all A little	y Very much so			
Time Section Ended (24 hour clock)				
E: SOCIO-DI	EMOGRAPHICS			
Now some questions about the circumstances of your	household.			
E1. [Show Card E1] Looking at Card E1, what is the high	est level of education you have completed to date?			
Primary or less	Primary degree5 Postgraduate/ Higher degree6 Refusal			
E2. [Show Card E2] Looking at Card E2, what language at home to the Study Child?	or languages do you and your partner speak most often			
English 1 Irish 2 Arabic 3 French 4 Polish 5 Russian 6 Czech 7 Latvian 8 Portuguese 9 Spanish 10 Chinese 11 Lithuanian 12 Romanian 13 Other (specify) 14				

E2a. Is English your native language?	Yes	□ ₁ →Go to E5	No	<u></u>	
E3. As you may know, many people ha	n languag	e?	ust check	, can you rea	ad aloud to a child
Yes E4. Can you usually read and fill out for			in vour ov	vn languagoʻ	
•	-		iii your ov	vii ialiyuaye	f
165					
E5. As you may know, many people ha from a children's story book written in	English?		ust check	a, can you rea	nd aloud to a child
Yes	🔲 1	No2			
E6. Can you usually read and fill out fo	rms vou n	night have to deal with	in English	1?	
-	-	No□₂	Ü		
E7. When you buy things in shops with	n a five or t	ten euro note, can you	usually te	II if you have	the right change
Yes	🔲 1	No2			
E8. [Show Card E8] Looking at Card E8 regard to work?	, which of	these descriptions <i>BE</i>	S <i>T</i> describ	oes your usu	al situation in
Employee (incl. apprenticeship or Community Employment)		Student full-time On State training Unemployed, act Long-term sickne Home duties / loo Retired Other (specify)	scheme (F ively lookir ess or disal king after l	FAS, Failte Irelang ng for a job bilityhome or famil	d etc.)
E9. How many hours do you normally of the second of the se	se include b? (What o	the hours in all jobs. do you mainly do in yo	ur job?) P	hours	1
E11. Do you supervise or manage any Yes	•	in your job?	18d, otherw	rise to E19	
E12. How many?					
E13. How many employees (if any) do		employees r week at E9 Go to E18d,			
E14. Apart from holiday or casual worl	κ, have yoι	ı ever had a full-time jo	b? Yes	1No [_₂Go to E18
E15. In what year did you last work in t	hat full-tin	ne job? yea	r		
E16. When you last worked in that full-time	ie job were	you?			
Employee (incl. apprenticeship or Community Employment)		f-employed outside farm	• —	Farm	_
E17. What was your occupation in that describe as fully as possible [Int. Make					

E18a. Do you currently have a part time job outside	de the home? YesNo2 Go to E18d			
E18b. On average, how many hours per week do	you work in that part-time job? hours			
	b? (What do you mainly do in that part-time job?) Please ribe what respondent does as fully as possible]			
	n Card E18d, could you tell me which is the single most ne basis in a paid job outside the home? [Int tick one only]			
I can't find a job]₁ I cannot earn enough to pay for childcare ☐₅			
I choose not to work	2 I cannot find suitable childcare			
I am caring for an elderly or ill relative or friend	There are no suitable jobs available for me \square_7			
I prefer be at home to look after my children myself 4 My family would lose Social Welfare or medical benefits if I was earning				
1	Now go to E19			
E19. Are you a citizen of Ireland? Yes E20. What citizenship do you hold?				
E21. Were you born in Ireland? Yes	□1 No□2 Don't know□8			
E22. In which country were you born?	Don't know			
last year ago yea	eland? 6-10 11-20 years More than 20 Don't rs ago ago years ago Know			
E24. [Show Card E24] What is your ethnic or cultural background? Irish				
E25. What is your date of birth?	daymonthyear			
[Interviewer:]				
E26. Is respondent male or female? Male	□. Female □.			

Prompt cards for Father/Partner's Questionnaire

CARD A1

Which of the following best describes your relationship with the Study Child?

A. Biological parent (mother/ father)
B. Adoptive parent (mother/ father)
C. Step-parent (mother/ father) \square_3
D. Foster parent (mother/ father) \square_4
E. Grand parent \square_5
F. Aunt/uncle
G. Other relative/ in law $_7$
H Unrelated quardian

CARD C5

Which of the following best describes how often you usually drink alcohol?

1. Never
2. Less than once a month
3. 1-2 times a month
4. 1-2 times a week
5. 3-4 times a week
6. 5-6 times a week
7. Every day

CARD C7

Do you think you are:

1. Very underweight	1
2. Moderately underweight	2
3. Slightly underweight	3
4. About the right weight	4
5. Slightly overweight	5
6. Moderately overweight	6
7. Very overweight	

CARD D2

I am going to read out some statements about the relationship between you and your child. Please listen to each statement and describe the degree to which each of the following statements currently applies.

	Definitely Neutral,		,		
	does not	Not	not	Applies	Definitely
a. I share an affectionate, warm relationship with my child	apply □₁	really □₂	sure □₃		
b. My child and I always seem to be struggling with each other					
c. If upset, my child will seek comfort from me					
d. My child is uncomfortable with physical affection or touch from me					
e. My child values his/her relationship with me.					
f. My child appears hurt or embarrassed when I correct him/her		_			
g. My child does not want to accept help when he/she needs it					5
h. When I praise my child, he/she beams with pride	🔲 1	2		4	5
i. My child reacts strongly to separation from me.	🔲 1	2		🔲 4	5
j. My child spontaneously shares information about him/herself	🔲 1	2		🔲 4	5
k. My child is overly dependent on me.	🔲 1	2		🔲 4	5
I. My child easily becomes angry at me	🔲 1	2		🗀 4	5
m. My child tries to please me	🔲 1	2		🗀 4	5
n. My child feels that I treat him/her unfairly.	🔲 1	2		4	5
o. My child asks for my help when he/she really does not need help	🔲 1	2	🔲 з	4	🔲 5
p. It is easy to be in tune with what my child is feeling	🔲 1	2	3	4	5
q. My child sees me as a source of punishment and criticism	🔲 1	2	🔲 з	4	🔲 5
r. My child expresses hurt or jealousy when I spend time with other child	lren. □ ₁	2	3	4	5
s. My child remains angry or is resistant after being disciplined	🔲 1	2	🔲 з	4	🔲 5
t. When my child is misbehaving, he/she responds to my look or tone					
of voice.					5
u. Dealing with my child drains my energy.					5
v. I've noticed my child copying my behaviour or ways of doing things		2	3	4	📙 5
w. When my child is in a bad mood, I know we're in for a long and difficult day.	🔲 1	2			5
x. My child's feelings toward me can be unpredictable or can change suddenly.	🔲 1	2		🗀 4	5
y. Despite my best efforts, I'm uncomfortable with how my child and I get along.	🔲 1	2	🔲 3	🗀 4	□5 N/A
z. I often think about my child when at work	🔲 1	2		4	56
aa. My child whines or cries when he/she wants something from me	🔲 1	2		🗀 4	5
ab. My child is sneaky or manipulative with me	🔲 1	2		🗀 4	5
ac. My child openly shares his/her feelings and experiences with me	🔲 1	2		4	5
ad. My interactions with my child make me feel effective and confident a					
parent	•••• 🗀 1	∟2		4	

CARD D5

Fathers do many things for their children. Of the list of things below, which 3 do you think are the most important for you, as a parent, to do? Please the rank them by entering 1 (most important), 2 (second most important) and 3 (third most important).

	Rank
A. Showing my child love and affection	
B. Taking time to play with my child	
C. Taking care of my child financially	
D. Giving my child moral and ethical guidance	
E. Making sure my child is safe and protected	
F. Teaching my child and encouraging his or her curiosity	
G. Other (specify)	

What is the highest level of education you have completed to date?

1. Primary or less
2. Intermediate/ junior Group Certificate or equivalent2
3. Leaving Certificate or equivalent
4. Diploma/Certificate
5 Primary Degree
6. Postgraduate/higher degree

What language or languages do you and your partner speak most often at home to the Study Child?

1. English
2. Irish
3. Arabic
4. French
5. Polish \square_5
6. Russian6
7. Czech
8. Latvian
9. Portuguese
10.Spanish
11. Chinese
12. Lithuanian
13. Romanian
14. Other (specify)

Which of these descriptions BEST describes your usual situation in regard to work?

1. Employee (incl. apprenticeship or Community Employment) \square_1
2. Self employed outside farming
3. Farmer
4. Student full-time
5. On State training scheme (FAS, Failte Ireland etc.)5
6. Unemployed, actively looking for a job
7. Long-term sickness or disability
8. Home duties / looking after home or family
9. Retired
10. Other (specify)

CARD E18d

From the reasons listed on this card could you tell me which is the single most important reason for you not working in a paid job outside the home?

1. I can't find a job
2. I chose not to work
3. I am caring for an elderly or ill relative or friend
4. I prefer to be at home to look after my children myself
5. I cannot earn enough to pay for childcare
6. I cannot find suitable childcare
7. There are no suitable jobs available for me
8. My family would lose Social Welfare or medical benefits if I was earning
9. Other reason (please specify).

What is your ethnic or cultural background?

White
1. Irish
2. Irish Traveller
3. Any other white background
Black or Black Irish
4. African
5. Any other Black background
Asian or Asian Irish
6. Chinese
7. Any other Asian background
Other – incl. mixed background
8. Other (specify)

Father /Partner - Supplementary Questionnaire



AREA

The Economic and Social Research Institute Whitaker Square Sir John Rogerson's Quay Dublin 2 Ph: 01-8632000 fax: 01-8632100





RESPONDENT

GROWING UP IN IRELAND – the national longitudinal study of children STRICTLY CONFIDENTIAL FATHER QUESTIONNAIRE – SUPPLEMENTARY SECTION

HOUSEHOLD

Interviewer Name	Interviewer Number
have included them in a section for you to complete	to ask you. As some of these may be considered sensitive we by yourself. However if you would like me to administer it I am ter this questionnaire to you or would you like to complete it
Once again, we would like to assure you that <u>A</u> <u>THE STRICTEST CONFIDENCE</u> .	LL THE INFORMATION PROVIDED IS TREATED IN
S1. Are you the biological parent of the Study Child?	
Yes ☐ ₁ → Go to S2	No ☐ ₂ → Go to S4
S2. Have there been any period(s) of 3 months or long	ger when the Study Child didn't live with you?
Yes	No ☐ ₂ Go to S14
S3. How many periods of 3 months or longer when the One	e Study Child didn't live with you?□₃ Four or more□₄
S4. Are you the adoptive parent of the Study Child?	
Yes	No ☐₂ → Go to S9
S5. Was that a domestic or an inter-country adoption	?
Domestic □ ₁	Inter-country
S6. Was that a within family adoption?	S7. From which country?
Yes □₁ No □₂	
S8. What age was the Study Child when you adopted h NOW PLEASE GO TO S14	nim / her?yearsmonths
S9. Are you the foster parent of the Study Child?	No
S10. How long has the Study Child been with your fam	
S11. Do you anticipate that this will be a long-term for	
S12. How many <u>previous</u> foster placements has the S	-
	s the Study Child living with another foster family, his / her
own family or in institutional care? Another foster family□₁ Own family	
NOW DI FACE	

S14. Can you tell me which of these best of	describes	you	ır current	m	arital sta	tus?	•			
Married and living with husband / wife										
Married and separated from husband / wife										
Divorced										
Widowed										
Never married				o S	517					
S15. In what year did you marry your (form	ner) spou	ıse?		(yea	ar)					
S16. Since when have you been living apar	t / spous	e de	ceased?	_		()	ear)			
S17. May I just check whether you are cur	rently liv	ing v	vith some	on	e in the l	hou	sehold	as a c	ouple?	
Yes] ₂ Go	o to S26							
S18. Since when have you and your spous	se or par	tner	been livir	ng t	together	?		(mth)		(year)
S19. Many couples argue from time to time	e. Rough	lv ho	ow often v	wo	uld vou a	and	vour sp	ouse	/ partne	r arque?
Most days					ana you c		, ou. op		Pulling	a.g.o.
At least once a week										
Less than once a week 3	So to S20									
Hardly ever ☐₄→C	So to S20									
Never □₅→C	So to S23									
S20. How often would you argue about the	child(re	n)?								
Most days	, oa.(o	, .								
At least once a week										
Less than once a week										
Hardly ever 14										
Never □₅										
S21. When you and your partner argue, ho	w often	do y	ou							
			ost never/	Ν	lot very	0	4:	O#.		most always
Shout or yell at each other			never	Г	often ⊐₋	501	netimes	Ofte	eri	always □□₋
Shout or yell at each other Throw something at each other		···H1	l	-				4 		<u> </u>
Push, hit or slap each other		H'	l I	····						
S22. And to end an argument, how often w		_								
o==:,a to oa a a gao,o oo	ou.u yo		ost never/	Ν	lot very				Al	most always
			never		often	Son	netimes	Ofte	en	always
Compromise		□1	l	<u> </u>				.□4		<u></u> 5
Apologise				<u>L</u>	2	∐3		4		<u></u> 5
Change the subject				上	<u>_</u> 2	∐3		<u>∟</u> 4		<u></u> 5
Agree to discuss the issue later		···∐¹	l	上	2	∐3		4		5
Agree to disagree						∐3		<u>⊢</u>		<u></u> 5
Use affection (hug) or make a joke about it		∟_1	l	L	2	3		L4		5
Ignore or refuse to speak any more, walk awa leave the room or leave the house				Г	٦.			П.		
leave the room of leave the nouse		∐1	l	∟	12	∟3		4		 5
S23. Most people have disagreements in t	heir relat	ions	hips. Plea	ase	indicate	e be	ow the	appro	ximate	extent of
agreement or disagreement between you										ож то нт о т
agreement areagreement according years	Always		Almost		casionally		Frequer		Almost	Always
	Agree		Always	[Disagree		Disagre		Always	Disagree
Dhilasanhu of life	Agree						Disagree			
Philosophy of life	·····- ├──		🗀		3		├_ ⁴		📙 5	6
Aims, goals and things believed important Amount of time spent together	·····⊢1				3		├┤⁴		15	
							14	_	[5	6
S24. How often would you say the following		occ					-		0	
	Never	on	Less than ice a month		Once or twice a mo		Once or twice a		Once a	More often
Have a stimulating exchange of ideas	Π.	OH		1	twice a III0			WCCK	week	
Have a stimulating exchange of ideas			 						🗂	
Work together on a project									🗂	
							4		с∟	0

"happy," rep		egree of hap	piness of m	nost relation	nships. Pleas	relationship. T e circle the nur ship.		
_	0	1	2	3	4	5	→ 6	
	Extremely Unhappy	Fairly Unhappy	A little unhappy	Нарру	Very Happy	Extremely Happy	Perfect	
	ose relations	hip with or in		the Study (Child?	partners since t	the Study Chil	d was born
	Yes	3	1	No .	2	→G0 to S28		
S27. How ma		0[₂ Th	iree or more	3			
S28. Have yo	u ever been t	reated by a r	-		-	pression, anxiet	ty or 'nerves'?	
			Yes.		No□₂→(Go to S30		
Before the Stu	s: [Tick all thudy Child was Study Child's	born				yrs old		
	on this card ar ou have felt th				Rarely		ehaved. Pleas Occasionally o	
					none of time (le than 1 c	ess time (1-2	a moderate amount of the time (3-4 days	`
	I not shake off					, ,	(, ,
	ends						<u></u> 3	4
2. I felt depres	ssed				1		3	4
	y life had beer						3	4
	as restless					<u>L_l</u> 2	3 	<u></u> 4
							3	<u></u>
	spells							<u></u>
	, , , , , , , , , , , , , , , , , , ,						3	. 4
·	g back over tl	-		Never	en any of the Now and again		Weekly	Daily
	ills				2	3	4	5
	ers				2	3		5
C. Pills for de	pression		اا	⊣ ¹	2	3	4	5
D. Carriabis /	marijuana (aspirin, parac	etamol etc.)	J آ	⊣ 1	_		<u> </u>	<u></u> 5
F Amphetam	ines or other s	timulants			. <u></u> 2 □a			5
G. Heroin, me	ethadone, crac	k, cocaine		<u></u>			<u> </u>	5
H. Anticonvuls	sants		[3	4 4	5 5
S32. Have yo	u ever been i	n trouble wit	h the Garda	ai (other tha	n for traffic o	offences) since	the Study Chil	d was born?
Yes	□1	No)	Go to S34		1		
S33. Have yo	u ever been t	o prison?	Yes	1	No2			

Deceased	to S50 to S50
Temporarily lives elsewhere ∃₃ →Go	
Lives elsewhere	to S35
S35. Were you ever married to or did you ever li	ive with the Study Child's mother?
Yes, married to 1 Yes, lived with 2	No ☐₃ Go to S37 Adoptive / Foster parent ☐₄ Go to S50
S36. When did you separate or split up with the	Study Child's mother?
Spouse / Partner died	
Longer than 4 years ago but less than 10 3 Before child was born	
Delote Cliffd was bottl	
S37. What was the nature of your relationship w study child? (Please tick one box only).	vith the Study Child's mother when she became pregnant with the
	Going out but not living together □₅
Cohabiting / living as married □₂ Separated□₃	Just friends ☐ ₆ No relationship ☐ ₇
Divorced	
S38. Do you have a formal or informal custody a	arrangement regarding the Study Child and where he / she lives? No custody arrangement3
S39. Briefly describe that arrangement	
S40. Do you and the Study Child's mother have	shared parenting of the Study Child on a regular basis?
	shared parenting of the Study Child on a regular basis?
Yes1 No2	
Yes1 No2	
Yes	parenting
Yes	parenting e from here?
Yes	parenting
Yes	e from here? More than 1 hour's drive from here
Yes	parenting e from here? More than 1 hour's drive from here
Yes	e from here? More than 1 hour's drive from here
S41. Please describe the nature of this shared processes and the shared processes are shared processes are shared processes and the shared processes are shared processes and the shared processes are shared processes and the shared processes are shared processes are shared processes and the shared processes are shared processes are shared processes are shared processes and the shared processes are shared processes are shared processes are shared processes and the shared processes are shared processes and the shared processes are shared proces	parenting e from here? More than 1 hour's drive from here
Yes	parenting e from here? More than 1 hour's drive from here
Yes	parenting e from here? More than 1 hour's drive from here
S41. Please describe the nature of this shared pure S42. How far does the Study Child's mother lived Within ½ hour's drive from here	parenting e from here? More than 1 hour's drive from here

S34. Can we check, does the Study Child's mother live here with you or elsewhere?

Every da □₁		c a we		times a Seve onth 4	eral times a year □₅	Never
S48. How well do you go	et on with the	Study Child's	mother? Wo	uld you say yo	our relationship	is?
	Very positive Po □1	Neit ositive □₂	ther positive no negative □₃	or Somewha negative □₄	•	
S49. We would like to se content of this question						
Child's mother?						

S50. What is your date of birth? (DD/MM/YYYY) _____(day) _____ (mth) ____(yr) THANK YOU VERY MUCH FOR TAKING PART IN THE *GROWING UP IN IRELAND* PROJECT.







GROWING UP IN IRELAND - the national longitudinal study of children STRICTLY CONFIDENTIAL

MOTHER or LONE FATHER QUESTIONNAIRE - TWIN MODULE

AREA HOUSEHOLD	RESPONDENT
Interviewer Name Interviewer	viewer Number
Time Interview Started (24 hour cl	ock) Date
	day mth year
Hello, I'm from the Economic and Social Research Instabout <i>Growing Up in Ireland - the National Longita</i> government study about children in Ireland. It is being Institute and Trinity College Dublin. I have an information will involve interviewing 8,000 9-year-olds and their fam	<i>udinal Study of Children</i> . This is a major new undertaken by the Economic and Social Research ation leaflet here about the study. The study itself
You may remember that you were contacted about to school. You signed a consent form saying that you wo	
We are seeking to interview the parents / guardians child him / herself.	of <name 9-year-old="" child="" of="" study=""> and also the</name>
All the information you and your family provides will be released in any way which would allow the informati family.	
A. INTRODI	JCTION
A0. Person number of twin covered by this questionnaire (fro	om household register – main survey)
	Respondent code of twin
A1. Are you the parent / guardian of the <study child's="" twin=""> Yes\Box_1 No .</study>	who usually provides the most care to him / her.
A2. Int: Record gender of parent 1 Male	Female2
A3. [Show Card A3] Which of the following best describes you [Interviewer use codes only]	r relationship with <the child's="" study="" twin="">?</the>
	. Grand parent
C. Step- mother/ father/partner of child's parent \Box_3	6. Other relative/ in law
C. Step- mother/ father/partner of child's parent \square_3 D. Foster mother/ father \square_4	6 Other relative/ in law

A4. Are the twins :					
Identical[☐ ₁ Fraternal	2	Not sure]3	
	ernal we mean that ea	s came from a single och baby came from dif			
A5. Can the following					
YouOther family members. Other people	Always/most of the tin	ne Sometimes	Never/hardly ever		
A6. At what age did ye	ou first start to notice	differences, if any, be	tween the twins in te	erms of?	
Height Weight Facial features Voice Personality	years oryears oryears oryears oryears oryears or	months \Box_1 OR months \Box_1 OR months \Box_1 OR	No difference No difference No difference No difference		
A7. Which twin was b	orn first?	(child's first name or	nly)		
A8. Were the twins a	result of fertility treati	ment? Yes	. □ ₁ No	🗀 2	
A8a. If yes, please sp	ecify the type of fertil	ty treatment			
A9. Are you personal	ly a twin (or triplet)?	Yes	. □1 No	🗀2	
A10. Have you had an	y other <u>multiple</u> birth	s? Yes	. □1 No	🗀 2	
		number of	other children in multip	le births	
Your mother Your maternal grandmother paternal grandmother close blood relations.	other	Twins' father's matern Twins' father's patern	rnal grandmotheral grandmotheral grandmother	4 5 6 7	
	-	lar age, would you say			
Much closer	Somewhat closer	About the same	Somewhat more distant	Much more distant	
A13. Please complete	e the following senter	ices:			
a) The most challengi	ng thing about paren	ting twins is:			
b) The most rewardin	g thing about parentii	ng twins is:			

B. CHILD'S HEALTH

B1. How much did the <study child's="" twin=""> weigh at birth?</study>	Pounds	_Ounces	OR
	Kilos	Grams	Don't know99
B2. [Show Card B2] Was the <study child's="" twin=""> born late, or</study>	on time or early?		
Late birth (42 weeks or more) 1 On time (37-41 weeks) 2 Somewhat early (33-36 weeks) 3 Very early (32 weeks or less) 4 Don't know 5			
B3. [Show Card B3] What was the mode of delivery? [Int. Use	codes only]		
B. Suction assisted birth E. Emergency Ca	rean	5	Know □ ₇
B4a. Did the <study child's="" twin="">have to go to a Neonatal In was born?</study>	tensive Care Unit o	Special C	Care Nursery after he/she
Yes	Don't know		3
B4b. How old was Study Child when he/she came home from	n hospital (or specia	I care)?	
1-4 weeks	nthsonths onths months nan 12 months		5 6 7 8
B5. Was the <study child's="" twin="">ever breastfed, even if only</study>	for a short time?		
Yes □ ₁ No□ ₂ Dor	ı't know 🔲 3		
B6. For how many months was the Study Child breastfed?	months	DK / Can	't Remember □ ₉₉
B7. [Show Card B7] In general, how would you describe the <	-		the past year?
Very healthy, no problems		year	
B8. Does the <study child's="" twin=""> have any on-going chroni disability?</study>	c physical or menta	l health pi	oblem, illness or
Yes ₁ No	2		
B9. What is the nature of this illness or disability? Please d diagnosis, not symptoms of the problem]		ossible. [l	nt please record
B10. Since when has the <study child's="" twin="">had this illnes</study>	s or disability?	(mtl	n)(year)
B11. Is the <study child's="" twin="">hampered in his/her daily ac problem?</study>	ctivities by this phys	sical or me	ental health
Yes, severely	nto) []:	3

B12. <i>In addition</i> to what we had chronic physical or men		ed has the <study child's="" twin="">ever at any time in the past had any em, illness or disability?</study>
Ye	s1	No
	this illness or disa	sability? Please describe as fully as possible. [Int please record
required hospital treatment o	r admission?	ne. Has the <study child's="" twin=""> ever had an accident or injury that</study>
١	′es □	No2
	cidents has the <s< td=""><td>Study Child's twin> ever had that required hospital treatment</td></s<>	Study Child's twin> ever had that required hospital treatment
B16. How many of these accid		one fractures or breaks?
	C. CHILD'S	S USE OF HEALTH SERVICES
C1. About how many nights h	nas the <study chi<="" td=""><td>nild's twin> spent in hospital over his/her lifetime? [Int. if none, write</td></study>	nild's twin> spent in hospital over his/her lifetime? [Int. if none, write
C2. In the last 12months how department of a hospital?	visits has <study< td=""><td>y Child's twin> made to the A&E (Accident and Emergence)</td></study<>	y Child's twin> made to the A&E (Accident and Emergence)
_	visits	[Int. if 'none' write 'none' do not leave blank]
C3. In the last 12 months, how the physical, emotional or me		-
		N times None Don't know Refused
Other professional, psychologis	t, psychiatrist, court	
		vhen, in your opinion, the <study child's="" twin=""> needed a medical but he/she did not receive it?</study>
Yes No) ₂	Don't know □₃ Refused □₄
C5. Why did the <study [int:="" child="" in="" no="" or="" please="" res<="" td="" tick="" yes=""><td></td><td>he medical care or treatment? Was this because</td></study>		he medical care or treatment? Was this because
a)You couldn't afford to pay		Yes No □ ₁ □ ₂
b)The necessary medical care v	wasn't available or a	accessible to you
c)You could not take time off wo	ork to visit the docto	tor
		r

C6. Was there any time in the last 12 months when, in your opinion, the <study child's="" twin=""> needed a dental examination or treatment but he /she did not receive it?</study>
Yes ☐ ₁ No ☐ ₂ Don't know ☐ ₃ Refused ☐ ₄
C7. Why did the <study child's="" twin=""> not get the dental care or treatment? Was this because [Int: Please tick yes or no in respect of each] Yes No</study>
a)You couldn't afford to pay
C8. Does the <study child's="" twin=""> brush his/her teeth at least once per day? Yes</study>
C9. Which of the following best describes how regularly the <study child's="" twin=""> visits the dentist?</study>
At least once a year
C10. Does the <study child's="" twin=""> currently or at any time in the past have / had any sort of sight problem requirin correction?</study>
Yes, currently
C11. [Show Card C11] Has the <study child's="" twin=""> ever been given any treatment for the problem? If so, what? [Int Tick all that apply]</study>
Laser treatment
C12. Does the <study child's="" twin=""> currently or at any time in the past have /had any sort of hearing problem requiring correction?</study>
Yes, currently
C13 [Show Card C13] Has the <study child's="" twin=""> ever been given any treatment for the problem? If so, what? [Int. Tick all that apply]</study>
Hearing aid
C14. Do you have any concerns about how the <study child's="" twin=""> talks and makes speech sounds? Would you say no, yes a little or yes a lot?</study>
No
C15. [Show Card C15] In which areas does child have difficulties? What speech problems does the Study Child have? [Int: Tick all that apply. If child present use codes only]
A. Reluctant to speak
B. Speech not clear to the family
D. Difficulty finding words

C16. Does the <study child's="" twin=""> usually require ongoing</study>	ng suppor	t to be able to	move arou	nd?
Yes1 No2				
C17. What supports does the <study child's="" twin="">require</study>	e? [Int. Tick	all that apply]		_
Braces□ ₁ Crutches□ ₂ A stick	 □ ₃	Wheelcha	ir	
C18. Does the <study child's="" twin=""> need the help of anot</study>	her persor	n to get around	in the whe	elchair?
Yes1 No2				
C19. Is <study child's="" twin=""> right or left-handed? Right</study>	nanded	□1 L€	eft handed	📭
D. CHILD'S DIE	T AND E	XERCISE		
D1. [Show Card D1] In the last 24 hours has the <study all?<="" at="" chan="" not="" once,="" or="" th=""><th>ıild's twin></th><th></th><th></th><th></th></study>	ıild's twin>			
	0	More than	Not	Don't
4 French for it	Once	Once	At All	know
1.Fresh fruit				
2.Fruit juice				— :
3.Meat / Chicken / Fish	_			— ·
4.Eggs				
5.Cooked vegetables				
6.Raw vegetables or salad				
7.Meat pie, hamburger, hot dog, sausage or sausage roll				
8.Hot chips or French fries				
9.Crisps or savoury snacks	_			— ·
10.Bread	_			—
11.Potatoes/ Pasta/ Rice				
12.Cereals				— :
13.Biscuits, doughnuts, cake, pie or chocolate				
14.Cheese/yoghurt/ fromage frais				
15.Low fat Cheese/ low fat yoghurt				
16.Water (tap water / still water/ sparkling water)				
17.Soft drinks / minerals / cordial / squash (not diet)				
18. Soft drinks / minerals / cordial / squash (diet)				
19.Full cream milk or full cream milk products				
20.Skimmed milk or skimmed milk products	∐1		3	
D2. If codes 19 or 20 are 1 or 2 ask: Approximately, how me hours?	uch milk di	id the <study< td=""><td>Child's twir</td><td>> drink in the last 2</td></study<>	Child's twir	> drink in the last 2
Up to $\frac{1}{2}$ pint $\frac{1}{2}$ pint $\frac{1}{2}$ pints		More than 11/2	pints	l dk□。
			F	<u> </u>
D3. Does the <study child's="" twin=""> usually have somethin</study>	g to eat be	efore school?	Yes] ₁ No □ ₂
D4. Which of the following does he/she usually eat? [Int.]		apply]		
Cereal□₁ Cooked breakfast	\Box_{ϵ}			
Toast / Bread				
Fruit 3 Eggs				
Porridge Other Specify				

D5. Does the <study child's="" twin=""> usu</study>	lly have a meal in the evening during the week?	
Yes		
D6. Who would usually eat with the <s< th=""><th>udy Child's twin> at that meal [Int. Tick all that apply]</th><th></th></s<>	udy Child's twin> at that meal [Int. Tick all that apply]	
Father	Other unrelated adults (childminder, nanny etc) \square_5 Friend(s) \square_2 Someone else (specify) \square_7	
D8. Is <study child's="" twin=""> on any tyμ</study>	of special diet e.g. vegetarian, vegan, coeliac etc.?	
No	Yes, coeliac	
D9. [Show Card D9] Do you think the <	tudy Child's twin> is:	
Moderately underweight		
exercise hard enough to make him includes, for example, playing football none 1 to 2 da 3 to 5 da	in the past 14 days has the <study child's="" twin=""> done at least 20 minu her breathe heavily and make his / her heart beat faster? (Hard exposing, or fast cycling). Include time in physical education class.</study>	
	s	
D11. [Show Card D11] How many times light exercise that was not hard enouge exercise includes, walking or slow cyclindres	in the past 14 days has the <study child's="" twin=""> done at least 20 minun to make his / her breathe heavily and make his / her heart beat fast? ing) Include time in physical education class.</study>	
1 to 2 da	S	
3 to 5 da 6 to 8 da	S S	
9 or more	days	
D12. How far away is the school from	ne <study child's="" twin="">'s home (one-way distance)?</study>	
Less than ½mile (1km)		
½ to 1 mile (1-2km)		
1-5 miles (2-8km)	3	
More than 5 miles away (8km) Attends boarding school		

D13. How does the <study child's="" twin=""> usually (a [Int tick one box in Col A and B]</study>	a) go to school and (b)	come home from school?
	A. Going	B. Coming home
1. He/she walks	<u> </u>	
2. By public transport	1	2
3. School bus/coach		2
4. By car		2
5. Rides a bicycle		2
6. Other (please describe)	1	2
D14. How long does it usually take the <study a="" and="" b]<="" box="" chitick="" col="" on="" one="" th=""><th>ld's twin> (a) to go to s</th><th>chool (b) to come home from school?[Int.</th></study>	ld's twin> (a) to go to s	chool (b) to come home from school?[Int.
	A. Going	_
Less than 5 mins	— :	— :
5-less 10 mins		
10-less 20 mins		
20-less 30 mins		_ :
30 IIIIIIS OI IIIOI e		
G. C	HILD'S ACTIVITIES	
G1. [Show Card G1] On a normal weekday during watching television, videos or DVDs? Please rem		
	3 hours to less than 5 hours	urs □₄
	5 hours to less than 7 hou	<u> </u>
1 hour to less than 3 hours	7 hours or more	
G2. [Show Card G2] On a normal weekday during spend reading for pleasure? Include time when the include time spent listening to books on audio tag.	ne child reads to thems	elves or is read to by someone else. Do not
None	5 hours to less than 7 hou	urs□₄
	7 hours or more	
	Child can't read	
3 hours to less than 5 hours		
G3. [Show Card G3] On a normal weekday, durin spend using the computer. Please include time spent using computers in class.		
	3 hours to less than 5 hours	urs □4
Less than an hour	5 hours to less than 7 hou	urs □5
1 hour to less than 3 hours	7 hours or more	6
G4. [Show Card G4] On a normal weekday, durin spend playing video games such as, Playstation, time after school. DO NOT include time spent usin	X-box, Nintendo etc? I	
None	3 hours to less than 5 hours	urs □4
Less than an hour	5 hours to less than 7 hou	urs □5
1 hour to less than 3 hours	7 hours or more	
G5. Does the <study child's="" twin=""> have the follow Yes No</study>	ing in his/her bedroom	? Yes No
	Computer or laptop	<u>1</u>
		ion etc)
G6. On an average week how much money would	you say you give the <	Study Child's twin> to spend him/herself?

H. CHILD'S EMOTIONAL HEALTH AND WELL-BEING

H1. [Show Card H1] Looking at this card, has the <Study Child's twin> ever experienced any of the following, at any time in their life: [Int – CODES ONLY IF CHILD IS PRESENT AT TIME OF INTERVIEW)

	oe 'not true', 's	omewhat true' or
		Certainly
		True
		 :
1	2	🔲 3
1		🔲 3
1		🔲 3
1		🔲 3
		🔲 3
		🔲 3
		🔲 3
		🔲 3
		 :
	n	
1	2	3
1 		3 3
	der each to I bu like. Not True	Not Somewhat True True

H3. [Show Card H3] Thinking about the <Study Child's twin's> temperament, how characteristic of the <Study Child's twin> are the following descriptions? Use codes 1, 2, 3, 4 or 5 as on the card if you like.

	1.Not Characteristic	2.Occasionally characteristic	3.Somewhat characteristic		tic 5.Very characteristic
A. Child tends to be shy.					
B. Child cries easily.		2	3	🗖 4	5
C. Child likes to be with people				4	5
D. Child is always on the go.	1	2	3	4	5
E. Child prefers playing with others rather than alone	∐1	2	3		5
F. Child tends to be somewhat emotional	∐1	2	3	=	5
H. Child makes friends easily	·····		3		<u>5</u>
I. Child is off and running as soon as he	1	2		4	5
wakes up in the morning	□₁	\Box_2		🔲 4	
J. Child finds people more stimulating than anything else	se □ ₁		3		
K. Child often fusses and cries		\square_2	3	🗖 4	5
L. Child is very sociable				4	5
M. Child is very energetic.					
N. Child takes a long time to warm up to strangers					
O. Child gets upset easily.		2	3		5
P. Child is something of a loner.	∐1		3		<u>5</u>
Q. Child prefers quiet, inactive games to more active on R. When alone, child feels isolated.		2	<u> </u>	·······	5
S. Child reacts intensely when upset. T. Child is very friendly with strangers				4	
T. Child is very friendly with strangers			3		
or more days per week by, for example, a minder (Naíonra etc? Yes			- ,,	, ,	,,,,,,,,,,,,,,,,,,,,,,,,,,,,,,,,,,,,,,,
_ .		=			
J2. [Show Card J2] What is the MAIN type of out-of-s the <study child's="" twin="">. In other words, who is weekends [Int: Tick 1 box only]</study>					
Child minded at home by me or resident partner	<u> </u>	childminder in h	nis/her own h	ome	9
Looking after him/herself or cared for by a sibling	□₂ Au Pa	air / Nanny			
Child minded by non-resident partner	∐₃ Paid a	after-school ca	re in group se	etting	
Unpaid relative (or family friend) in your own home[∐₄ Home	work club			
Unpaid relative (or family friend) in his/her own home[□₅ After-	school activity-	based facility	/	
Paid relative (or family friend) in your own home[□ ₆ Speci	al needs facilit	y		
Paid relative (or family friend) in his/her own home[□ ₇ Activi	ty Camps (spo	rt recreation a	arts/crafts e	etc) . 🔲 ₁₅
Paid childminder in your own home	□ ₈ Other				
J3. Approximately how many hours per week does t	the <study< td=""><td>Child's twin></td><td>spend in th</td><td>is <u>main</u> for</td><td>m of childcare</td></study<>	Child's twin>	spend in th	is <u>main</u> for	m of childcare
hours per week ₁ Not relevant, at home	with parent	/guardian	2		
J4. Approximately how many days per week does th	ne <study (<="" td=""><td>Child's twin> s</td><td>spend in this</td><td>s <u>main</u> forr</td><td>n of childcare</td></study>	Child's twin> s	spend in this	s <u>main</u> forr	n of childcare
days per week ₁ Not relevant, at hom	ne with pare	ent/guardian	2		

J5. [Int. Ask if NOT codes typically cost you per we the period to which amount	eek/fortnight/m					
€	per V	Veek□₁	Fortnight	🗀 N	Month□₄	
J6. [Show Card J6] Durin outside of school hours.					-	-
		A ativity		in	articipate activity?	Pay for activity?
Sports/Eitnoss	s club (avm. G/	Activity	key etc)		′es No □ □	Yes No
			drama etc.)		1	□1 □2 □1 □2
	•				1	
			e		 	
Homework clu	ıb				<u>1</u>	1 2
Other (specify)				<u>1</u>	☐ 1 ☐ 2
J7. Thinking of the last a Child's twin's> teacher?				attend a for	mal meeting v	vith the <study< td=""></study<>
	Yes		No□2			
J8. [Show Card J8] Durin for any reason? 0 days			t how many days	was <study< td=""><td>/ Child's twin></td><td>· absent from school</td></study<>	/ Child's twin>	· absent from school
1 - 3 days			o 20 days		5	
4 to 6 days		₃ Mor	e than 20 days		.□6	
7 to 10 days		₄ Not	in school last year		.□7	
J9. [Show Card J9] What Health reasons (illness or Problems with transportation Problems with the weather A family vacation	injuries) on r	□ ₁ A p □ ₂ A p □ ₃ Diff □ ₄ Oth	udy Child's twin> k roblem with the tead roblem with children culties with childcar er	cher at school e arrangeme		?
J10. How often is the <s< td=""><td>tudy Child's tw</td><td>in> given hon</td><td>nework? [Card J10</td><td>]</td><td></td><td></td></s<>	tudy Child's tw	in> given hon	nework? [Card J10]		
Never			ce a week			
Less than once a month Once a month		= -	w times a week			
A few times a month		_ °	ı't Know		<u> </u>	
J11. On days when the < homework? [Card J11]	Study Child's	twin> is given	homework, how m	nuch time d	oes he or she	usually spend doing
0 to 15 minutes			to less than 2 hours			
16 to 30 minutes			less than 3 hours			
31 minutes to less than or 1 to less than 1.5 hours			less than 4 hours ours or more			
J12. How often do you o	'	— :				ework?
Always/	. your opoucor	partino. provid		tuay omia t		ild rarely
Nearly Álways	Regularly	Now and Ao 	gain Rarely 	Never □₅	gets	homework 6
J13. Based on your know general, do you think he is: [Card J13/J14]						
Poor		□ ₁ Abo	ve average		□4	
Below average		Exc	ellent			
Average		3				

J14. Based on your knowledge of the <study child's="" twin's=""> schoolwork, including his/her report cards, how well, in general, do you think he/she is doing in <u>reading</u> relative to other children of his/her age? [Still Card J13/J14]</study>
Poor Above average4 Below average
J15. About how many days a week does the <study child's="" twin=""> do things with friends outside of school hours?</study>
Never \square_1 1 day a week \square_2 2-3 days a week \square_3 4-5 days a week \square_4 6-7 days a week \square_5
J16. About how many close friends does the <study child's="" twin=""> have?</study>
None \square_1 1 \square_2 2 or 3 \square_3 4 or 5 \square_4 6 or more \square_5
J17. [Show Card J17] Taking everything into account, how far do you expect the <study child's="" twin=""> will go in his/her education or training? Junior Certificate or equivalent</study>
J18. To your knowledge, has the <study child's="" twin=""> been a victim of bullying in the last year?</study>
Yes
J19. [Show Card J19] What form did the bullying take?
$ \begin{array}{cccccccccccccccccccccccccccccccccccc$
J20. [Show Card J20] What was the reason for the bullying?
Ethnicity
J21. Do you think the <study child's="" twin=""> has a Specific Learning Difficulty, Communication or Coordination Disorder</study>
Yes □₁ No□₂
J22. [Show Card J22] If yes, what is the nature of the difficulty or disorder?
Dyslexia (incl. Dysgraphia, dyscalculia)
J23. Was it diagnosed by a professional?
Yes□₁ No□₂ Awaiting consultation□₃
J24. How long ago was it diagnosed?
Last 6 months

J25. About how many children's books does <stulibrary books?="" estimate:<="" th="" would="" you=""><th>ıdy Child's</th><th>twin> have</th><th>e access to</th><th>in your h</th><th>ome now, in</th><th>cluding any</th></stulibrary>	ıdy Child's	twin> have	e access to	in your h	ome now, in	cluding any
None	21 to 30					
		 30		4		
10 to 20	WOLC MAIL			5		
J26. Do you use the Public Library for the <study< td=""><td>Child's tw</td><td>in>?</td><td>Yes</td><td><u>1</u></td><td>No 🗀 2</td><td></td></study<>	Child's tw	in>?	Yes	<u>1</u>	No 🗀 2	
K:	FAMILY	CONTEX	Τ			
K1. Do you feel you have fun with the <study chi<="" td=""><td>ld's twin> e</td><td>every day?</td><td>Yes.</td><td>□1</td><td>No</td><td>\square_2</td></study>	ld's twin> e	every day?	Yes.	□1	No	\square_2
K2. [Show Card K2] I am going to read out some s	tatements :	about the r	elationshir	n hetween	vou and vo	ır child
Please listen to each statement and describe the						
Thousand to out of out	Definitely	Not	Neutral, not	Applies	Definitely	only applied
	does not app					
A. I share an affectionate, warm relationship with my		2	3	4	5	
B. My child and I always seem to be struggling with						
other	1	2	3	4	5	
C. If upset, my child will seek comfort from me		2	3	4	5	
D. My child is uncomfortable with physical affection of	or					
touch from me.		2	3	4	5	
E. My child values his/her relationship with me	1	2	3	4	5	
F. My child appears hurt or embarrassed when I corn						
him/her	🔲 1	2	3	4	5	
G. My child does not want to accept help when he/sh	ne					
needs it.		2			5	
H. When I praise my child, he/she beams with pride.	🗖 1		3		5	
I. My child reacts strongly to separation from me					5	
J. My child spontaneously shares information about						
himself/ herself		2	\square_3		5	
K. My child is overly dependent on me						
L. My child easily becomes angry at me.	🗖	\Box	\Box			
M. My child tries to please me.						
N. My child feels that I treat him/her unfairly						
O. My child asks for my help when he/she really doe		<u>L</u>				
need help			\Box_{a}	4		
P It is easy to be in tune with what my child is feeling	ı					
Q. My child sees me as a source of punishment and						
criticism.				\Box		
R. My child expresses hurt or jealousy when I spend	time			4		
with other children				\Box	\Box_{ϵ}	
S. My child remains angry or is resistant after being				4		
disciplined						
T. When my child is misbehaving, he/she responds to				4		
look or tone of voice.	,y			\Box	\Box_{ϵ}	
U. Dealing with my child drains my energy						
V. I've noticed my child copying my behaviour or way				4	5	
doing things		\Box	\Box	□.		
W. When my child is in a bad mood, I know we're in	 for a	2	3	4	5	
long and difficult day.		П.	\Box	□.	□-	
X. My child's feelings toward me can be unpredictab	1 Ie or	2	3	4	5	
can change suddenly		П.	\Box	□.	□-	
Y. Despite my best efforts, I'm uncomfortable with ho		2	3	4	5	
child and I get alongZ. I often think about my child when at work	⊢1		3	4	5	
	······ <u></u> 1		3	4	5	
AA. My child whines or cries when he/she wants						
something from me	⊢1	2	3		5	
AC My child openly charge his/her feelings and	1	2	3	4	5	
AC. My child openly shares his/her feelings and experiences with me.						
AD. My interactions with my child make me feel effect	∐1 tivo	2	3	4	5	
and confident as a parent	clive	\Box	<u> </u>	□ .	\Box	

		Now	at 10 1			
	Never	Rarely aga		arly Always	Can't sav	
A. Discuss/Explain why behaviour w						
B. Ignore him/her		Г	3 4			
C. Smack him/her	1		3	5		
D. Shout or yell at him/her			3 4	5 · · ·		
E. Send him/her out of the room or					_	
to their bedroom	1		3 4	5	8	
F. Take away treats/pocket money G. Tell him/her off			3 4	5	8	
G. Tell him/her off			3 4	5	8	
H. Bribe him/her				5	8	
I. Ground him/her	1			5	8	
K4. [Show Card K4] Now, I'd like to when others are present.			dy Child's tv	vin> spend	s with you i	ncluding ti
		Every day / 7	3 to 6	1 to 2	1 to 2	Rarely or
		days per week			imes per	never
A Cit days to and to sell and			week	week	month	
A. Sit down to eat together.		<u></u> 1	2	<u></u> 3	<u></u> 4	<u></u> 5
B. Play sports, cards or gan	=	\square_1	\square_2	<u></u> 3	4	<u></u> 5
C. Talk about things together	er	\square_1	\square_2	<u>3</u>	<u>4</u>	<u></u> 5
D. Do household activities t	ogether (e.g.,	_				
gardening, cooking, clea	aning, etc.)	\square_1	\square_2	□ 3	_ 4	□ 5
E. Go on an outing together	ſ	_				
(including going shoppir	ng)	\square_1	\square_2	□ 3	_ 4	□ 5
		d's twin> get to	gether with,	see or sper	nd time with	the follow
		d's twin> get to Quite a lot	Now and	see or sper Rarely	nd time with Don't have	the follow
people (excluding those living in		Quite a lot	Now and again	•	Don't have	the follow
people (excluding those living in gardeness).	your home)	Quite a lot	Now and again	•	Don't have	the follow
people (excluding those living in y Grandparents. Uncles/Aunts	your home)	Quite a lot	Now and again	•	Don't have □ ₇	the follow
people (excluding those living in y Grandparents. Uncles/Aunts	your home)	Quite a lot l	Now and again	•	Don't have	the follow
people (excluding those living in y Grandparents. Uncles/Aunts Cousins	your home)	Quite a lot	Now and again 2 2 2	Rarely \begin{align*} \alpha & \text{3} & \text{5} & \text{5} & \text{5} & \text{6} & \text{6} & \text{6} & \text{6} & \text{6} & \text{6} & \text{7} & \text{6} & \text{7} & \text{6} & \text{7} & \text{6} & \text{7} & \text{7} & \text{7} & \text{8} & \text{9}	Don't have	
Grandparents. Uncles/Aunts Cousins K8. Does the <study child's="" twin=""></study>	your home)	Quite a lot	Now and again 2 2 2	Rarely \begin{align*} \alpha & \text{3} & \text{5} & \text{5} & \text{5} & \text{6} & \text{6} & \text{6} & \text{6} & \text{6} & \text{6} & \text{7} & \text{6} & \text{7} & \text{6} & \text{7} & \text{6} & \text{7} & \text{7} & \text{7} & \text{8} & \text{9}	Don't have □7 □7 □7	
Grandparents. Uncles/Aunts Cousins K8. Does the <study child's="" twin=""> K9. [Show 6]</study>	belong to any re	Quite a lot ligious denomination	Now and again 2 2 2 2 ation Yes	Rarely \begin{align*} \alpha & \text{3} & \text{5} & \text{5} & \text{5} & \text{6} & \text{6} & \text{6} & \text{6} & \text{6} & \text{6} & \text{7} & \text{6} & \text{7} & \text{6} & \text{7} & \text{6} & \text{7} & \text{7} & \text{7} & \text{8} & \text{9}	Don't have □7 □7 □7	
Grandparents. Uncles/Aunts Cousins K8. Does the <study child's="" twin=""> K9. [Show of Christian –</study>	belong to any re Card K9] If yes, wh	Quite a lot ligious denomination	Now and again 2 2 2 2 mation Yes	Rarely \begin{align*} \alpha & \text{3} & \text{5} & \text{5} & \text{5} & \text{6} & \text{6} & \text{6} & \text{6} & \text{6} & \text{6} & \text{7} & \text{6} & \text{7} & \text{6} & \text{7} & \text{6} & \text{7} & \text{7} & \text{7} & \text{8} & \text{9}	Don't have □7 □7 □7	
Grandparents. Uncles/Aunts Cousins K8. Does the <study child's="" twin=""> K9. [Show of Christian – Roman Cat</study>	belong to any re Card K9] If yes, who denomination	Quite a lot	Now and again 2 2 2 2 mation Yes	Rarely \begin{align*} \alpha & \text{3} & \text{5} & \text{5} & \text{5} & \text{6} & \text{6} & \text{6} & \text{6} & \text{6} & \text{6} & \text{7} & \text{6} & \text{7} & \text{6} & \text{7} & \text{6} & \text{7} & \text{7} & \text{7} & \text{8} & \text{9}	Don't have □7 □7 □7	
Grandparents. Uncles/Aunts Cousins K8. Does the <study child's="" twin=""> K9. [Show Christian – Roman Cat Anglican/Ch</study>	belong to any re Card K9] If yes, wh	Quite a lot ligious denomination one scopalian	Now and again 2 2 2 2 ation Yes	Rarely \begin{align*} \alpha & \text{3} & \text{5} & \text{5} & \text{5} & \text{6} & \text{6} & \text{6} & \text{6} & \text{6} & \text{6} & \text{7} & \text{6} & \text{7} & \text{6} & \text{7} & \text{6} & \text{7} & \text{7} & \text{7} & \text{8} & \text{9}	Don't have □7 □7 □7	
Grandparents. Uncles/Aunts Cousins K8. Does the <study child's="" twin=""> K9. [Show of the child of th</study>	belong to any re Card K9] If yes, who denomination holic	Quite a lot l l ligious denomination one	Now and again 2 2 2 2 ation Yes	Rarely \begin{align*} \alpha & \text{3} & \text{5} & \text{5} & \text{5} & \text{6} & \text{6} & \text{6} & \text{6} & \text{6} & \text{6} & \text{7} & \text{6} & \text{7} & \text{6} & \text{7} & \text{6} & \text{7} & \text{7} & \text{7} & \text{8} & \text{9}	Don't have □7 □7 □7	
Grandparents. Uncles/Aunts Cousins K8. Does the <study child's="" twin=""> K9. [Show of the child of th</study>	belong to any re Card K9] If yes, who denomination holic	Quite a lot l l ligious denomination one	Now and again 2 2 2 2 ation Yes	Rarely \begin{align*} \alpha & \text{3} & \text{5} & \text{5} & \text{5} & \text{6} & \text{6} & \text{6} & \text{6} & \text{6} & \text{6} & \text{7} & \text{6} & \text{7} & \text{6} & \text{7} & \text{6} & \text{7} & \text{7} & \text{7} & \text{8} & \text{9}	Don't have □7 □7 □7	
Grandparents. Uncles/Aunts Cousins K8. Does the <study child's="" twin=""> K9. [Show of the Christian — Roman Cat Anglican/Chrother Prote Jewish Muslim</study>	belong to any re Card K9] If yes, who denomination holic	Quite a lot	Now and again 2 2 2 12 1ation Yes	Rarely \begin{align*} \alpha & \text{3} & \text{5} & \text{5} & \text{5} & \text{6} & \text{6} & \text{6} & \text{6} & \text{6} & \text{6} & \text{7} & \text{6} & \text{7} & \text{6} & \text{7} & \text{6} & \text{7} & \text{7} & \text{7} & \text{8} & \text{9}	Don't have □7 □7 □7	
Grandparents. Uncles/Aunts Cousins K8. Does the <study child's="" twin=""> K9. [Show of the Christian — Roman Cat Anglican/Chrother Prote Jewish Muslim Other (specific</study>	belong to any re Card K9] If yes, who denomination holic	Quite a lot	Now and again 2 2 2 ation Yes	Rarely \begin{align*} \alpha & \text{3} & \text{5} & \text{5} & \text{5} & \text{6} & \text{6} & \text{6} & \text{6} & \text{6} & \text{6} & \text{7} & \text{6} & \text{7} & \text{6} & \text{7} & \text{6} & \text{7} & \text{7} & \text{7} & \text{8} & \text{9}	Don't have □7 □7 □7	
Grandparents. Uncles/Aunts Cousins K8. Does the <study child's="" twin=""> K9. [Show of the Christian — Roman Cat Anglican/Chrother Prote Jewish Muslim Other (specified)</study>	belong to any re Card K9] If yes, wh no denomination holic urch of Ireland/Epi estant	Quite a lot lot ligious denominated one	Now and again 2 2 2 12 12 12 12 15 16 17 17 17 17 17 17 17 17 17	Rarely \begin{align*} \alpha & \text{3} & \text{5} & \text{5} & \text{5} & \text{6} & \text{6} & \text{6} & \text{6} & \text{6} & \text{6} & \text{7} & \text{6} & \text{7} & \text{6} & \text{7} & \text{6} & \text{7} & \text{7} & \text{7} & \text{8} & \text{9}	Don't have □7 □7 □7	
Grandparents. Uncles/Aunts Cousins K8. Does the <study child's="" twin=""> K9. [Show of the Christian — Roman Cate Anglican/Chrother Prote Jewish Muslim Other (spec Refuse/no at the country of the</study>	belong to any re Card K9] If yes, who denomination holic	Quite a lot I I I I I I I I I I I I I I I I I I	Now and again 2 2 2 2 ation Yes	Rarely	Don't have	□2
Grandparents. Uncles/Aunts Cousins K8. Does the <study child's="" twin=""> K9. [Show of the Christian — Roman Cate Anglican/Chrother Prote Jewish Muslim Other (specifies/no at the Christian of the Christian — Roman Cate Anglican/Chrother Prote Jewish Muslim Other (specifies/no at the Christian — Refuse/no at the Christian — Refuse</study>	belong to any re Card K9] If yes, who denomination and the control of the land/Epi estant	Quite a lot	Now and again 2 2 2 2 ation Yes	Rarely Rarely Rarely Rarely Reverse Revers	Don't have	
Grandparents. Uncles/Aunts Cousins K8. Does the <study child's="" twin=""> K9. [Show of the Christian — Roman Cate Anglican/Chrother Prote Jewish Muslim Other (spec Refuse/no at the country of the</study>	belong to any re Card K9] If yes, who denomination and the control of the land/Epi estant	Quite a lot	Now and again 2 2 2 2 ation Yes	Rarely	Don't have	□2

L1. Does the <study child's="" twin=""> have his/her own bedroom? Yes</study>							
L2. How many others does the Study Child share a bedroom with?							
L3. And is <study child's="" twin=""> a citizen of Ireland? Yes □₁ No</study>							
L4. What citizenship does he / she hold? Don't know							
L5. Was the <study child's="" twin=""> born in Ireland? Yes</study>							
L6. In which country was he/she born? L7. How long ago did he/she first come to live in Ireland? Within the 1-5 years 6-10 Don't last year ago years ago Know							
L8. Does anyone other than yourself and/ or your spouse / partner provide care to the <study child's="" twin=""> on a regular basis for 8 or more hours each week? This could be in your own home, in a child-minder's home, in a crèche an after-school club etc. The person providing the care might be a relative or non-relative. Int Refer back to question J2 page 12 of the questionnaire Yes, regular care 8 hrs per week or more □₂→Go to L61</study>							
L9. Is this care provided in: the child's home							
L10. We would like to send a short questionnaire to the person / centre who provides this care to the Study Child. We would be happy to show you the content of this questionnaire before we send it. Would you be able to provide us with contact details for the person or centre which provides this care to the Study Child?							
Yes							
Time Interview Ended (24 hour clock)							

Father / Partner Questionnaire- Twin Module







GROWING UP IN IRELAND - the national longitudinal study of children STRICTLY CONFIDENTIAL FATHER QUESTIONNAIRE - TWIN MODULE

AREA						НО	USEF	HOLD				RES	PON	DEN.	т [
Interviewe	er Nar	ne						Inter	viev	ver N	umbe	r						
Time Sec	tion S	Starte	ed				(24	hour	clo	ck)	Dat	te						
												day		mth		ye	ar	
Hello, I'm from the Economic and Social Research Institute (ESRI) based in Dublin. I am contacting you about <i>Growing Up in Ireland - the National Longitudinal Study of Children</i> . This is a major new government study about children in Ireland. It is being undertaken by the Economic & Social Research Institute (ESRI) and Trinity College Dublin. I have an information leaflet here about the study. The study itself will involve interviewing 8,000 9 year olds and their families.																		
We are se	eking	to int	ervie	w <na< td=""><td>me of</td><td>9-yea</td><td>r-old</td><td>Study</td><td>Chi</td><td>ld>'s</td><td>twin.</td><td></td><td></td><td></td><td></td><td></td><td></td><td></td></na<>	me of	9-yea	r-old	Study	Chi	ld>'s	twin.							
All the information you and your family provides will be treated in the strictest confidence and will not be released in any way which would allow the information you provide to be identified with you or your family.																		
A0. Person	numb	er of t	win c	overed	by this	s ques	tionn	aire (fr	om ł	nouse	hold r	egiste	er – m	nain s	urvey	/)		
									Res	ponde	ent co	de of	twin					
						D:	FAI	MILY (CON	NTEX	Т							
D1. Do you	feel y	ou hav	ve fun	with t	he <stı< td=""><td>ıdy Cł</td><td>nild's</td><td>twin>e</td><td>very</td><td>day?</td><td></td><td>Yes</td><td></td><td>]1 </td><td>No</td><td></td><td></td><td></td></stı<>	ıdy Cł	nild's	twin>e	very	day?		Yes]1	No			
D2. [Show (and	the <	Study	/ Chil	d's t	win>.
								Definitely	ı	Not		al, not		olies	Defini	-		
I share an a My child and	d I alwa	ays se	em to	be stru	ggling v	vith ea	hild ich			really 2		ire 3	Some	ewhat	appli 	es] ₅		
other If upset, my My child is u	child v	vill see fortable	k com with	fort fro	m me al affect	ion or		· 1		2 2	L	3 3		4 4		5 5		
touch from r My child val	lues his	s/her re	elation	ship wi	th me			- <u> </u>		2 2		3 3		4 4		5 5		
My child app him/her	· ••••••							<u>1</u>		<u></u>		<u></u>		4		<u></u>		
My child doe needs it								\Box	Г	\neg	Г	\neg	ı	П,	Г	٦,		
When I prais	se my	child, ł	ne/she	beams	s with p	ride		=	<u> </u>	2		3		4	<u>_</u>			
My child rea	acts str	ongiy t	o sepa	aration	trom m	e		·1	L	2	L	 3		<u></u> 4	L	_ 5		

My child spontaneously sha	ares infor	mation a	about						
himself/ herself					1	2	3	4	5
My child is overly depende	nt on me.				□1	2	3	4	5
My child easily becomes a	ngry at m	e			. 🗖 1	2	3		5
My child tries to please me					. 🔲 1	2	3		5
My child feels that I treat hi	im/her un	fairly			□1	2	3		5
My child asks for my help v	when he/s	she reall	y does	not					
need help					. 🔲 1	2	3	4	5
It is easy to be in tune with	what my	child is	feeling.		1	2	3	4	5
My child sees me as a sou	rce of pur	nishmen	it and						
criticism					1	2	3	4	5
My child expresses hurt or	jealousy	when I	spend ti	ime					
with other children					. 🔲 1	2	3	4	5
My child remains angry or i	is resistaı	nt after b	peing						
disciplined					. 🔲 1	2	3	4	5
When my child is misbehave									
look or tone of voice						2	3	4	5
Dealing with my child drain					. 🔲 1	2	3	4	5
I've noticed my child copyir									
doing things					· 🔲 1	2	3	4	5
When my child is in a bad i					_	_	_	_	
long and difficult day					∐1	2	3	4	5
My child's feelings toward i					_	_		_	_
can change suddenly					· 🗀1	2	3	4	5
Despite my best efforts, I'm					_	_		_	_
child and I get along						2	3		5
I often think about my child					· 🗀1	2	3	4	5
My child whines or cries wh						_			
from me						2	3		5
My child is sneaky or mani					· 🗀1	2	3	4	5
My child openly shares his		ngs and	experie	ences		_			
with me					· 🗀1	2	3	4	5
My interactions with my chi									
and confident as a parent.					· 🗀1	2	3	4	5
m· g					(241	11 \			
Time Section Ended					(24 nou	ır clock)			

Child Main Questionnaire

Main Questionnaire for 9 year olds

AREA		HOUSEHOLD		RESPONDENT	
Interviewer Name	<u> </u>	Into	erviewer Numbe	er	
Time Section Starte	ed (24 hour clock)			Date://_	
	ne of 8,000 childre	n aged 9 years that	find out what i	•	ear old child living in answers will help the
	t you, your school,	your family, friend	s, how you feel	•	answer. Some of the to do. If you feel that
This is not a test an you <i>really think</i> . If	_	_	•	and try to answer e	each question the way
We will not tell an you, then we might	-	-	But if you tell us	something that ma	akes us worried about
	How to	o fill in your answe	er on the answer	booklet	
	To fill in a ques	tion just tick the bo	x with the answe	r you want to give	
		Exan	aple:		
	Do you	have any pets?	Yes 1	No 2	
		Section A	A: School		
1. What do you thi	ink about school?				
Always like	e it S	ometimes like it	Never l	ike it	
1		2		3	
2. How well do you	ı think you are doin	g in your school wo	ork?		
Well	Average	/Ok Poorl	ly		
1	2 .	3			

3. Do you like the	following subjects?			
	Always	Sometimes	Never	
- M-41	like it	like it	like it	
	1			
0	1	-	•	
c. Irish	1	2	3	
4. How often do yo	ou get homework?			
Never 1-2	2 times a week	3-4 times a week	Almost every day	
1	2	3	4	
				re expensive clothes) than:
a. Most of your cla	•	(88		1
•		***		
Better off	About the sa	me Worse off		
1	2	3		
b. Most of your ne	eighbours			
Better off	About the sa	me Worse off		
1	2	3		
c. Other families i	n Ireland			
Better off	About the s	same Worse off		
1	2	3		
1				
Section B: Food	l			
6. We would like y	you to think back to	o what you ate yes	terday. Did you eat	the following?
		No		re than serving
a. Fresh fruit		1	2	3
b. Cooked vegetable	les	1	2	3
c. Meat pie, hambu	rger, hot dog.			
•	•	1	2	3
	•		2	3

1 2

1 2

1 2

1 2

1 2

e. Crisps or savoury snacks

chocolate (any of these).....

g. Milk

h. Cheese or yoghurt.....

i. Fizzy drinks or diet drinks.....

f. Biscuits, doughnuts, cake, pie or

Section C: Activities

7. Which of the following have you done with your parents within the last wed each)			no in respe	ect of
a. Eaten together	Yes	No 2		
b. Visited relations				
c. Sat and watched TV				
d. Chatted				
e. Went to the park	1	2		
f. Gone swimming	1	2		
g. Played games at home – board games and so on	1	2		
h. Played games outside	1	2		
i. Read something together	1	2		
8. Do you have a computer at home? Yes 1 No	2 Go to	Q12		
9. Do you use it? A lot 1 A little 2 Never 3 Go to	to Q12			
10. What do you use it for? (tick yes or no in respect of each)				
Yes No				
a. Playing games	2			
b. Chatrooms (Websites where you have live chats with friends)	2			
c. Watching movies/downloading music	2			
d. E-mailing	2			
e. Instant messaging (Live email and texts on the web) 1	2			
f. Surfing the internet for fun	2			
g. Doing homework	2			
h. Surfing the internet for school projects	2			
11. Are you allowed to use the internet without your parents or another adult	check	king wh	at you are d	loing?
Yes 1 No 2				

12. Here are some things that children could do in their free time. Can you pleatike to do best, second best and third best. Hanging out with friends	•
Chatting to friends on phone or computer	2
Playing sport	3
Watching TV	4
Playing computer games	5
Reading	6
Playing games outside	7
Listening to music	8
Talking to your family	9
Something else (Please write it down)	10
13. What is your favourite hobby or activity?	
14. How often do you play sport?	
Never 1-2 times a week 3-4 times a week Almost every c	lay
1 Go to Q15	216
15. Please tell us what is your MAIN reason for not playing sport? [Please tick	one box only]
You do not like team games	1
You are no good at games	2
You have no opportunities to play	3
You feel people laugh at you because of your size	4
You have a disability which prevents you from playing	5
You prefer to watch sports on TV	6
You do not fit in with the sporty crowd	7
You do not like to get dirty or sweaty	8
You are not competitive	9
You prefer to play computer games	10
16. How often do you take exercise (e.g. running, cycling, swim) for 20 minutes	or more ?
Never 1-2 times a week 3-4 times a week Almost every day	
1	

A few times a week	2				
Once a week	3				
A few times a month	4				
Less than once a month	5				
Never	6				
18. Do you have your own mobile p	ohone?	Yes	1 No	2	
19. Below is a list of things that peo	ople do. Can you	ı tell me whicl	h ones you wo	uld generall	ly be expected to
do for yourself:					
	Y	Yes No			
a. Shower or bathe		1 2			
b. Make breakfast		1 2			
c. Get yourself up in the morning	•••••	1 2			
d. Make a packed lunch	•••••	1 2			
e. Make dinner		1 2			
f. Tidy your bedroom		1 2			
g. Make your bed		12			
20. Do you do any of these chores a	it home?				
	Of	ften Occa	asionally N	ever	
a. Help with cooking for the family .	•••••	1	2	3	
b. Hoovering / cleaning		1	2	3	
c. Helping in the garden		1	2	3	
d. Washing the dishes / Emptying the	e dishwasher	1	2	3	
e. Putting out the bin / recycling	•••••	1	2	3	
f. Cleaning the car		1	2	3	
g. Helping with your younger brothe	rs or sisters	1	2	3	
h. Helping an elderly or sick relative	in the family	1	2	3	

17. How often do you read for fun (not for school)?

Every day 1

21a. Do you ha cerebral palsy) Yes	_		ed by a d	•	edical cond	lition (like	diabetes	s, asthma, al	lergy or
1 G	o to Q21b ·····	· 2 Go to Q22	2	3 Go to Q22.					
21b. If yes, departicipation at	•	ong term	illness,	disability	or medica	l condition	n affect	your attend	ance or
Yes		No							
1	•••••	• 2							
22. How would	you describ	e yourself?	1						
Very skinny A	bit skinny	Just the ri	ght size	A bit ov	verweight V	ery overw	eight		
1	2	3	3		4	5			
23. Physical act the time. Physic Some example skateboarding, you spent in phy	cal activity of some soft physical activity of some some some some some some some some	can be done sical activi soccer, bas ty each day	e in spor ity are sketball,	ts, school a running, football a	ctivities, pla brisk wa nd surfing.	aying with lking, rol For this no	friends o lerbladin ext sectio	r walking to s g, biking, o n add up all	school. dancing, the time
Over the past 7	days on hov	w many day	ys were	you physic	ally active f	or a total o	of at least	60 minutes p	er day?
No days 1 day	2 days	3 days	4 days	5 days	6 days	7 da	nys		
0 1	2	3	4	5	6		7		
Section D: Li	kes and D	islikes							
24. What would	you most lik	te to be whe	en you gr	ow up? Ple	ease describe	e what you	would lik	e to be as fully	y as
possible.									
25. Think about	t the person	whom you	most ad	lmire. Who	would tha	t be? Wou	ıld it be:	Please tick on	ne only
A person on tele	vision (TV s	tar)	••••••	•••••	·· 1				
A film star	•••••		•••••		·· 2				
A teacher	•••••		•••••		3				
A church leader.	• • • • • • • • • • • • • • • • • • • •	• • • • • • • • • • • • • • • • • • • •	•••••		4				
A footballer or s	ports star				5				
Mum or dad					·· 6				
A pop star / sing	er / rapper				·· 7				
A politician		• • • • • • • • • • • • • • • • • • • •			8				
A footballer's wi	ife	•••••			9				
Someone else (p	lease write d	lown who)			10				

26. Can you finish of	f each of the 3 sen	itences with you	ar own wo	rds?	
a. The thing that ma	kes me most happ	by is			
b. I am most afraid of					
c. I like living in Irela	nd because				
27. Is there a pet in yo	our family?			No 2	
	-			nished the questionnair wo more questions	е.
	That	is the end of thi	is part of t	he interview.	
28. What pets do you	ı have? [Tick all t	hat apply]			
Cat Dog	Goldfish	Rabbit	Other (Please write down)	
1 2	3	4	5_		
29. What do you like	best about your pet	(s)? (Tick all that	at apply)		
a. They are fun to be v	with	1			
b. I like to look after t	hem	2			
c. They make me feel	loved	3			
d. I like to feed them		4			
e. I like to take them f	or walks	5			
f. I can talk to them		6			
g. I like to cuddle ther	n	7			

That is the end of this part of the interview.

Prompt cards for - Child's Questionnaire

 $$\operatorname{CARD} 6$$ We would like you to think back to what you ate yesterday. Did you eat the following?

		One	More than
	No	Serving	one serving
A. Fresh fruit	1	2	3
B. Cooked vegetables	1	2	3
C. Meat pie, hamburger, hot dog,			
sausage or sausage roll (any of these)]1	2	3
D. Hot chips or French fries	1	2	3
E Crisps or savoury snacks	1	2	3
F. Biscuits, doughnuts, cake, pie or			
chocolate(any of these)	1	2	3
G. Milk	1	2	3
H. Cheese or yoghurt	1	2	3
I. Fizzy drinks or diet drinks	1	2	3
J. Bread, Pasta, Rice, Cereal (any of these)	1	2	3

Here are some things that children could do in their free time. Can you please tell me which of these you like to do best, second best and third best.

A. Hanging out with friends \square_1
B. Chatting to friends on the phone or computer $_2$
C. Playing sport
D. Watching TV
E. Playing computer games5
F. Reading \square_6
G. Playing games outside7
H. Listening to music
I. Talking to your family
J. Something else

Please tell us what is your MAIN reason for not playing sport?

1. You do not like team games
2. You are no good at games
3. You have no opportunities to play 3
4. You feel people laugh at you because of your size \square_4
5. You have a disability which prevents you from playing \square_5
6. You prefer to watch sports on TV \square_6
7. You do not fit in with the sporty crowd \square_7
8. You do not like to get dirty or sweaty \square_8
9. You are not competitive
10. You prefer to play computer games \square_{10}

How would you describe yourself?

1. Very skinny]1
2. A bit skinny	\rfloor_2
3. Just the right size]3
4. A bit overweight]4
5. Very overweight	75

Think about the person you most admire. Who would that be? Would it be:

1. A person on television (TV star) \square_1
2. A film star \square_2
3. A teacher
4. A church leader
5. A footballer or sports star5
6. Mum or Dad
7. A pop star/singer/rapper
8. A politician
9. A footballer's wife
10. Someone else (please write down who) \square_{10}

What do you like best about your pet(s)?

a. They are fun to be with \square_1
b. I like to look after them
c. They make me feel loved
d. I like to feed them
e. I like to take them for walks
f. I can talk to them
g. I like to cuddle them

Child Core Sensitive Questionnaire

		C	ore Sensitive Questio	nnaire i	tor 9 year	olds					
AREA			HOUSEHOLI	D		RESF	PONDE	NT			
Interviewer Nam	e		In	terview	er Numbe	r					
Time Section Star	ted (24 ho	ur clo	ck)		Ι	Oate: _	/_	/_			
in Ireland. You are help the government where you live, you this is not a test a	e one of 8 ent to plan u to complour school and there a	things tlete th and y	Instruction and the children aged 9 years of for young people like the following questions our family.	to find of sthat are yoursel in this a	e taking pa f. nswer boo	art in t klet. So	his sur	rvey. Y	Your a	answe	ers wil
	nyone the		rs to your questions. B meone who could help	•	ı tell us so	methin	g that	makes	s us w	orried	i abou
		Hov	v to fill in your answe	r on the	e answer b	ooklet	t				
	To fill i	in a qu	estion just tick the box	k with th	ne answer y	ou wa	nt to g	ive			
		Do y	Examou have any pets?	i ple: Yes	1	No	2				
Section A: Wh	ere you	live						Yes	No		
1. Do you like livi	ng aroun	d her	?					1.	2	2	
2 Do you have n	enty of fr	iends	to nlay with around l	nere?							

·	Yes	No
1. Do you like living around here?	. 1	. 2
2. Do you have plenty of friends to play with around here?	. 1	. 2
3. Are there good places to play near your house?	. 1	. 2
4. Do you think there is too much traffic near where you live?	. 1	. 2
5. Is there a green area for you to play near where you live?	. 1	. 2
6. Are the streets dirty around where you live?	. 1	. 2
7. Are there youth clubs near where you live?	. 1	. 2
8. Is there a playground near where you live?	. 1	. 2
9. Do you think there is a lot of graffiti near where you live?	. 1	. 2
10. Is there public transport to school (like a bus or train)?	. 1	. 2
11. Are there activities to do after school around here?	. 1	. 2
12. Are there places for children to play safely near your house?	• 1	. 2
13. Are adults living around here usually nice to you?	. 1	. 2
14. Do you feel safe living around here?	. 1	. 2
15. Are adults around here generally nice to children?	. 1	. 2

Section B: School

16. Do you	look forward to	going to school?				
	Always	Sometimes	Never			
	1	2	3			
17. Do you	like your teacher	r?				
	Always	Sometimes	Never			
	1	2	3			
adult)?	_	e last year would you			one (either a child or	an
Yes	1 No	2 (If you have answ	ered no, please skip to (Question 20)		
19. How di	d you pick on th	nem?				
13,110,11 41	a jou pien on u		Yes	No		
a. By shovi	ng, pushing, hitti	ng	1	2		
b. Name cal	lling, slagging		1	2		
c. Text mes	saging, emails, E	Bebo etc	1	2		
d. Written r	nessages / notes	etc	1	2		
e. Leaving	them out of game	es / chats	1	2		
f. In other v	vays [please writ	e it down]	1	2		
you?		e last year would you 2 (If you have answ			d or an adult) picked	d on
21. A. How	did they pick o	n you?		Yes	No	
a. By shovi	ng, pushing, hitti	ng		1	2	
b. Name cal	lling, slagging			1	2	
c. Text mes	saging, emails, E	Bebo etc	•••••	1	2	
d. Written r	nessages / notes	etc		1	2	
e. Leaving	you out of games	s / chats		1	2	
f. In other v	ways [please writ	e it down]		1	2	

21. B. If you w	vere picked o	n, did this upset	you?
	A lot	A little	Not at all
	1	2	
Section C: F	amily		
22. Do you hav	ve brothers o	r sisters?	Yes ₁ No ₂
23. Do you get	t on with ther	n?	
	Always	Sometimes	Never
	1	2	3
24. If you have	e a problem v	who would you ta	alk to about it?
Please tick all	the people you	u would talk to	
Mum Dad	Mum's p	partner Dad's par	rtner Teacher Friends Another relative (Who?)
1 2.		3 4	5 7
-		o go on family ou	ay in what the family does (such as what to watch on TV, what utings or holidays)?
	Always	Some	times Never
	1	•••••••••••••••••••••••••••••••••••••••	2 3

That is the end of this part of the questionnaire. The interviewer will now give you another part to complete.

Thank you for all your help.

Self-Complete Questionnaire for 9 year olds (Mum)

AREA] ,	HOUSEHOL	D		RESP	ONDE	NT	
Interviev	wer Name_			I1	nterviev	ver Number				
Time Sec	ction Started	d (24 hour o	clock)			D	ate: _	/_	/	_
We wou	ıld now lik	ce to ask	you some o	questions	about	your mum!				
1. Do you	u think you	ır mum en	courages you	to do well	l at scho	ool?				
	Alwa	ys	Sometimes		Never					
		1	2		3					
2. How v	vell do you	get on wit	h your mumʻ	?						
Vei	ry well	F	airly well	You a	nd your	mum do not	get or	n		
	1		2			3				
3. Here a	are some th	nings you n	night think a	bout your	mum. P	lease tick th	ne ans	wer th	at suits	you best
a. Does y	our mum	really expe	ect you to foll	ow family	rules?					
	Alwa	ys	Sometimes		Never					
		1	2		3					
b. Does y	your mum	like you to	tell her when	n you are v	worried ⁴	?				
	Alwa	ys	Sometimes		Never					
		1	2		3					
c. Does y	our mum i	usually pra	aise you for d	loing well?	•					
	Alwa	ys	Sometimes		Never					
		1	2	• • • • • • • • • • • • • • • • • • • •	3					
d. Does y	your mum	really let y	ou get away	with thing	s?					
	Alwa	ys	Sometimes		Never					
		1	2		3					
e. Does y	our mum j	punish you	if you do no							
	Alwa	ys	Sometimes		Never					
			2							
f. Can yo			n to help you			problem?				
	Alwa		Sometimes		Never					
		1	2		3					
g. Does y	our mum	point out v	vays you coul	ld do bette	er?					
	Alwa	ys	Sometimes		Never					
		1	2		3					

h. Does your	mum spend t	ime just talkin	g to you?			
	Always	Sometime	es	Never		
	1	2 ··		. 3		
i. Does your	mum let you k	know when you	ı do somethiı	ng wrong	?	
	Always	Sometime	es	Never		
	1	2		. 3		
j. Do you and	d your mum d	o things togeth	er that are j	ust for fu	n?	
	Always	Sometime	es	Never		
	1	2		. 3		
4. When you	are bold how	often does you	r mum?			
		Alv	vays	Somet	imes N	ever
a. Explain to	you what you					
have done v	wrong		1		2	• 3
b. Ignore you			1		2	• 3
c. Smack you	l		1	•••••	2	• 3
d. Shout at yo	ou	•••••	1		2	. 3
e. Send you o	out of the room					
or to your l	bedroom		1	•••••	2	• 3
f. Stop your t	reats or pocket	money	1		2	. 3
g. Give out to	you		1		2	. 3
h. Offer you t	treats to be goo	d	1		2	• 3
i. Ground you	1		1		2	. 3

Self-Complete Questionnaire for 9 year olds (Dad)

AREA			I	HOUSE	HOLD			RESP	ONDEN	ıT	
Intervie	wer Name			Interviewer Number							
Time Sec	etion Started (2	4 hour clo	ock)				D	ate: _	/	_/	
We wou	ıld now like 1	to ask y	ou some o	juestic	ons abo	out your	dad!				
1. Do yo	u think your d	ad encou	rages you	to do v	vell at s	chool?					
	Always		Sometimes		No	ever					
	1		2	•••••		3					
2. How v	vell do you get	on with	your dad?								
	ry well		rly well	Y	ou and	your dad	do not g	get on			
	1		2				3				
3. Here a	are some thing	s you mig	ght think a	bout y	our dad	l. Please 1	tick the	answ	er that	suits	you best.
											•
a. Does y	your dad really				•						
	Always		Sometimes		No	ever					
	1		2	• • • • • • • • • • • • • • • • • • • •	•••••	3					
b. Does	your dad like y	you to tell	him when	you a	re worr	ied?					
	Always		Sometimes		Ne	ever					
	1		2	•••••		3					
c. Does y	our dad usual	lly praise	you for do	ing we	ell?						
·	Always		Sometimes			ever					
	1		2			3					
					2						
d. Does	your dad really		•								
	Always		Sometimes		No	ever					
	1	• • • • • • • • • • • • • • • • • • • •	2	••••••	•••••	3					
e. Does y	our dad punis	sh you if y	ou do not	behav	e yours	elf?					
	Always		Sometimes		Ne	ever					
	1	•••••	2	•••••		3					
f. Can yo	ou count on yo	our dad to	help you	out if y	ou have	e a proble	em?				
	Always		Sometimes		Ne	ever					
	1		2			3					

g. Does your dad point out	t ways you could	do better?		
Always	Sometimes	Never		
1	2	3		
h. Does your dad spend tin	me just talking to	o you?		
Always	Sometimes	Never		
1	····· 2 ····	3		
i. Does your dad let you ki	now when you do	o something wrong?		
Always	Sometimes	Never		
1	2	3		
j. Do you and your dad do	things together	that are just for fun	?	
Always	Sometimes	Never		
1	2	3		
4. When you are bold how	often does your	dad?		
	Alwa	ys Somet	times Ne	ver
a. Explain to you what you				
have done wrong		1	2	3
b. Ignore you		1	2	3
c. Smack you		1	2	3
d. Shout at you		1	2	3
e. Send you out of the room	ı			
or to your bedroom		1	2	3
f. Stop your treats or pocket	money	1	2	3
g. Give out to you		1	2	3
h. Offer you treats to be goo	od	1	2	3
i. Ground you		1	2 · · · · · · · · · · · · · · · · · · ·	3

Self-Complete (Questionnaire fo	or 9 year olds -	(Mum's Partner)

AREA							HOUSEH	HOLD				RESF	ONDI	ENT			
Interviev	wer N	ame_						Int	erviev	ver N	umbe	r					
Time Sec	ction S	Starte	1 (24 1	hour c	lock)						Γ	Date: _	/	/	/	-	
We wou	ıld no	w lik	ke to	ask	you s	ome d	questio	ns a	bout	your	step	dad	or yo	our I	mum's	boy	friend
who live	es at	hom	e wit	h yo	u!								·				
1. Do yo	u thin	k he	encou	ırages	you to	o do w	ell at sc	chool	?								
		Alwa	ys		Some	etimes]	Never								
			1			2			3								
2. How v	vell de	o you	get o	n witl	n him?	•											
Ve	ry wel	11	C	F	airly w	ell	Yo	u and	d him	do no	t get o	n					
	1					2					3						
3. Here a	are so	me th	ings	you m	ight tl	hink a	bout hii	m. Pl	lease t	ick th	ie ansv	wer th	at sui	its yo	ou bes	t.	
					Ü									•			
a. Does l		•		you to			•										
		Alwa	ys		Some	etimes]	Never								
			1	•••••	• • • • • • • • • • • • • • • • • • • •	2	•••••		3								
b. Does l	ne like	e you	to tel	l him	when	you ai	re worri	ed?									
		Alwa	ys		Some	etimes]	Never								
			1			2			3								
				,			•••										
c. Does h				you f		_											
		Alwa	ys		Some	etimes			Never								
			1	•••••	•••••	2	•••••	•••••	3								
d. Does l	ne rea	illy le	t you	get av	vay wi	th thi	ngs?										
		Alwa	ys		Some	etimes]	Never								
			1			2			. 3								
			• •					1.00									
e. Does h	_	_		you d			_										
		Alwa	ys		Some	etimes			Never								
						_	••••••										
f. Can yo				to he						em?							
		Alwa	ys		Some	etimes]	Never								
			1			2			. 3								

g. Does he p	oint out ways y	you could do b	etter?			
	Always	Sometime	es	Never		
	1	2		• 3		
h. Does he s	pend time just	talking to you	?			
	Always	Sometime	es	Never		
	1	2 ··		• 3		
i. Does he le	t you know wh	en you do som	ething wrong	g?		
	Always	Sometime	es	Never		
	1	2		• 3		
j. Do you an	d him do thing	s together that	t are just for	fun?		
	Always	Sometime	es	Never		
	1	2		• 3		
	ı are bold how	often does he?		Somet	imes	Never
a. Explain to	you what you					
have done	wrong		1	•••••	2 · · · · · · · · · · · · · · · · · · ·	3
b. Ignore you	1		1		2	3
c. Smack you	u		1		2	3
d. Shout at y	ou		1		2	3
e. Send you	out of the room					
or to your	bedroom		1		2	3
f. Stop your	treats or pocket	money	1		2	3
g. Give out to	o you		1	•••••	2	3
h. Offer you	treats to be goo	d	1		2 · · · · · · · · · · · · · · · · · · ·	3
i Ground vo						_

Self-Complete	Questionnaire	for 9 year olds	s - (Dad's Partn	ier)

AREA				HOL	JSEHOLD			RESI	PONDE	ENT			
Intervie	wer Name_				Inter	viewer N	Numbe	r]
Time Sec	ction Started	l (24 h	our clock)				Γ	Oate: _	/	/_		_	
We wou	ıld now lik	e to	ask you so	me ques	stions abo	ut your	¹ step	mum	or y	our c	lad's	girli	frien
	es at home		•	·		·			·				
1. Do yo	u think she	encou	rages you to	o do well	at school?								
	Alway	ys	Some	times	Ne	ver							
	1		•••••	2		3							
2. How v	well do you	get or	with her?										
Ve	ry well		Fairly we	11	You and h	er do no	t get on	1					
	1		2				3						
3. Here a	are some th	ings y	ou might thi	ink abou	t her. Pleas	e tick tl	he ansv	ver th	at suit	s you	best	•	
D	.1 11	4	4 . C. H	C	. 19								
a. Does s	sne really ex Alwa		you to follow Some		rules? Ne	wor.							
	•	,											
	1		•••••••••••••••••••••••••••••••••••••••	2	••••••	3							
b. Does s	she like you	to tel	l her when y	ou are v	vorried?								
	Alway	ys	Some	times	Ne	ver							
	1			2		3							
c. Does s	she usually	praise	you for doi	ng well?									
	Alway		Some	0	Ne	ver							
	1			2		3							
d. Does s	•	•	get away wi	C									
	Alway	,	Some		Ne	ver							
	1		••••••	2	•••••	3							
e. Does s	she punish y	ou if	you do not b	ehave yo	ourself?								
	Alway	ys	Some	times	Ne	ver							
	1		•••••	2		3							
f Can v	ou count on	her t	o help you o	ut if vou	have a pro	hlem?							
i. Cuii y	Alway		Some	-	Ne								
	•	-											

g. Does she point ou	ıt ways you coı	ıld do bet	ter?			
Alwa	ys Sc	metimes	No	ever		
	1	2		3		
h. Does she spend ti	ime just talking	g to you?				
Alwa	ys Sc	metimes	Ne	ever		
	1	2		3		
i. Does she let you k	know when you	do some	thing wrong?	•		
Alwa	ys Sc	metimes	Ne	ever		
	1	2		3		
j. Do you and her d	o things togeth	er that a	re just for fui	1?		
Alwa	ys Sc	metimes	Ne	ever		
	1	2	• • • • • • • • • • • • • • • • • • • •	3		
4. When you are bo	ld how often d					
		Always		Sometin	nes N	ever
a. Explain to you wh	at you					
have done wrong	•••••	1			2	• 3
b. Ignore you		1	•••••		2	• 3
c. Smack you		1			2	• 3
d. Shout at you		1			2	• 3
e. Send you out of th	e room					
or to your bedroom	n	1	•••••		2	• 3
f. Stop your treats or	pocket money.	1			2	• 3
g. Give out to you	•••••	1			2	. 3
h. Offer you treats to	be good	1			2	• 3
i. Ground you	•••••	1			2 · · · · · · · · · · · · · · · · · · ·	. 3

Teacher-On-Pupil Questionnaire



The Economic and Social Research Institute Whitaker Square Sir John Rogerson's Quay Dublin 2 Ph: 01-863 2000 Fax 01-863 2100



Growing Up in Ireland – the national longitudinal study of children STRICTLY CONFIDENTIAL

TEACHER-ON-PUPIL QUESTIONNAIRE

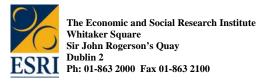
School ID So	chool Roll No.								
Study Child's ID within School	Ro	II Number	of Study	Child					
Teacher's ID within School	Da	te:	_day	mth					
Growing Up in Ireland is a major new government study on children. The purpose of the study is to improve our understanding of all aspects of children and their development. It will examine how children develop over time and identify which factors affect a child's development and make for a healthy and happy childhood or for a less happy one. The results of the study will be used by government to develop policies and interventions to support children and their families in the future. The Department of Health & Children is funding the study through the Office of the Minister for Children (OMC) in association with the Department of Social & Family Affairs and the Central Statistics Office. The Department of Education and Science is represented on the Steering Group which oversees the study. A group of researchers led by the Economic & Social Research Institute (ESRI) and The Children's Research Centre at Trinity College Dublin is carrying out the study. All information provided will be treated in the strictest confidence. No one, other than the Study Team, will see the information you complete about the child. This information will not be seen by the child or by his / her parents / guardians.									
An information sheet outlining in more detail the object	ectives of the stu	ıdy accomp	anies this	questionna	aire.				
1. Study Child's date of birth day	mth	year							
 Study Child's gender Male			<u></u>						
4. For how many school years (including the 200 the current school year please record as 1 year]	06/2007 school	year) have year(s)							
5. About how many days of school has the Study days	y Chila missea	since the i	beginning	or the cu	rrent school year?				
6. What was the single most important reason for	r the Study Chi	ild being a	bsent fror	n school?	[Tick 1 box only].				
a. Health reasons (illness or injuries)		olease spec now the rea	son						
7. Since the beginning of the academic year, in y	our opinion ho			-	rrived for school:				
a. inadequately dressed for the weather conditions? b. too tired to participate as he / she should in class' c. without a lunch / snack?	? ₁]3]3	□45 □45				
d. hungry?e. with a general lack of cleanliness?									
f. late?	· 				_				

Never, - homework always or almost alv	ways completed			□ 1		
Occasionally not completed				\square_2		
Regularly not completed						
Not applicable, Study Child never / rare						М
	., 9			-		
9. Listed below is a set of statements item, please mark the box for Not Tr items as best you can even if you child's behaviour over the last six me	rue, Somewhat True are not absolutely	e or Certai certain. P	nly True.	lt would help	us if you an	swered all
			True	True	True	
a. Considerate of other people's feelings			🔲 1	2	🔲 3	
b. Restless, overactive, cannot stay still for	or long		🔲 1	2	🔲 3	
c. Often complains of headaches, stomac	ch-aches or sickness		🔲 1	2	🔲 3	
d. Shares readily with other children (trea	ts, toys, pencils etc.))		2	3	
e. Often has temper tantrums or hot temp						
f. Rather solitary, tends to play alone						
g. Generally obedient, usually does what					 -	
h. Many worries, often seems worried	•					
i. Helpful if someone is hurt, upset or feeli			— :		— -	
j. Constantly fidgeting or squirming						
k. Has at least one good friend						
Often fights with other children or bullies						
m. Often unhappy, down-hearted or tearfu						
n. Generally liked by other children						
o. Easily distracted, concentration wande						
p. Nervous or clingy in new situations, ear	•					
q. Kind to younger children						
r. Often lies or cheats						
s. Picked on or bullied by other children					 -	
t. Often volunteers to help others (parents		-				
u. Thinks things out before acting						
v. Steals from home, school or elsewhere						
w. Gets on better with adults than with oth					 -	
x. Many fears, easily scared						
y. Sees tasks through to the end, good at	tention span		🔲 1	2	3	
10 How would you got the Study Chil	d's acadomic norfo	rmanaa in	the follow	ing aross ro	ativo to obild	ron in his
10. How would you rate the Study Chile her age group. [Please tick one box of		illiance ill	uie ioliow	iiiy ai eas <u>rei</u>	auve to crilla	<u> </u>
	Below average A		bove Average	е		
a. Reading						
b. Writing						
c. Comprehensiond. Mathematics		L2	Ыз			
e. Imagination / Creativity						
f. Oral communications						
g. Problem solving						
33	<u> </u>	····	∟∨			
11. Does the Study Child's parent(s) / ç	guardian(s) attend r	parent / tea	cher mee	tings? Yes	s□₁ No	2
- · · · · · · · · · · · · · · · · · · ·	•			-		

8. How often does the Study Child arrive at school with homework not completed?

or 'No' for each]	י ורו	iease lick	165			
	Yes	No				
a. Physical disability or visual or hearing impairment	. 🗀	2				
b. Speech impairment						
c. Learning disability						
d. Emotional or behavioural problem (e.g. Attention Deficit (Hyperactivity) Disorder – ADD, ADHD)						
e. Home environment / problems at home						
f. Have a limited knowledge of the main language of instruction						
g. Discipline problems						
h. Poor attendance						
i. Other (please specify)	=1					
	· [1]	2				
13. If 'yes' to any of the questions at Q.12 above: Does the Study Child receive special help or resources in the school because of this (these) limitation(s)?						
Yes						
14. If yes, what extra services has the Study Child received that are specifically provided throu	gh s	chool				
to support his / her learning? [Please tick all that apply]	_					
Speech therapy Behavioural management programmes	3					
Psychological assessment	_					
Other [please specify]			\sqcup _M			

Teacher-On-Self Questionnaire





Growing Up in Ireland – the national longitudinal study STRICTLY CONFIDENTIAL

TEACHER-ON-SELF QUESTIONNAIRE

School ID]	Schoo	l Roll No.					
Study Child's ID withi	n School			Ro	II Number	of Study C	Child		
Teacher's ID within S	chool			Dat	te:	_day	mth		
Growing Up in Ireland is a major new government study on children. The purpose of the study is to improve our understanding of all aspects of children and their development. It will examine how children develop over time and identify which factors affect a child's development and make for a healthy and happy childhood or for a less happy one. The results of the study will be used by government to develop policies and interventions to support children and their families in the future. The Department of Health & Children is funding the study through the Office of the Minister for Children (OMC) in association with the Department of Social & Family Affairs and the Central Statistics Office. The Department of Education and Science is represented on the Steering Group which oversees the study. A group of researchers led by the Economic & Social Research Institute (ESRI) and The Children's Research Centre at Trinity College Dublin is carrying out the study. All information provided will be treated in the strictest confidence. No one, other than the Study Team, will see the information you complete about the child. This information will not be seen by the child or by his / her parents / guardians. An information sheet outlining in more detail the objectives of the study accompanies this questionnaire.									
	-		-				questionna	ire.	
1. Are you male or fer			1	Fei	male	2			
2. To which age group	do you be	long?							
20 - 29 yrs	_ 1 30	- 39 yrs[_2 40	0 - 49 yrs . [<u>3</u> 5	0 - 59 yrs .	₄ 60 yr	rs or older	5
3. How many years ha	ve you bee	n teaching	g at primai	ry school le	evel?		years		
4. How long have you	been teach	ning in this	s school? .		year	s			
5. Which of the follow	ing qualific	ations do	you hold?	Please ti	ck all that a	apply]			
5. Which of the following qualifications do you hold? [Please tick all that apply] A primary school teaching diploma or certificate, or other primary school qualification									
6. Within your regular classroom, how many children are there in each year group? If you do not teach a									
6. Within your regular particular year group,				ren are th	ere in eac	cn year gr	oup? If y	you ao n	ot teach a
Class	Junior	Senior	First	Second	Third	Fourth	Fifth	Sixth	
	Infants Number of	Infants of pupils	Class	Class	Class	Class	Class	Class	\dashv
_		• •		Ţ	T	T		T	
Boys									
Girls									4
Total	1								

7a. Did you do any pro	ofessional training, in	cluding in-service training, in the	e last 12 m	onths?		
	Yes	No 🗀2				
7b. How many days tra		day	s			
following long-teri	m problems? (Some	our classroom (including the Studential children may belong to more than one of instruction	one categor	ry)	have ar	ny of the
	•					
	•					
-	•					
d.A physical / senso	ory disability			children		
9. In a typical week, classroom?	would you have an	y Special Needs Assistants wo	orking with	you in	the Stu	ıdy Child's
10. For approximately	• •	week? hou	rs per wee	ek		
11. Approximately ho subjects, <u>within no</u> a subject, please v	ormal school hours? write 'none'.	week does the Study Child's c Your best estimate is fine. If the	lass spend e class doe	d on each	ch of the	e following struction in
Subject	No. of hours per week	Subject			hours pe veek	er
English	hrs/wk	Social Personal Health Education	(SPHF)	V	hrs/w	ık
Gaeilge	hrs/wk	Physical Education	1 (OI 11L)		hrs/wk	
Maths	hrs/wk	Drama			hrs/wk	
History	hrs/wk	Visual Arts			hrs/wk	
Geography	hrs/wk	Other 1 (specify)			hrs/wk	
Science	hrs/wk	Other 2 (specify)			hrs/wk hrs/wk	
Religion Music	hrs/wk hrs/wk	Other 3 (specify) Other 4 (specify)		hrs/wk		
Widolo	1110/WK	Curior (opcomy)			1110/11	IV.
12. Below we have a i	number of statements	s about teaching. Please indicate	how frequ	ently the	followi	ng things
happen in the Study C			_	, ,		
			Never or almost never	Some days	Most days	Every day
Pupils copy notes fro	m the board in class		□1	\square_2	\square_3	□ 4
Pupils work in pairs			□1	_2	<u></u>	□ 4
Pupils work individua	lly in class using their t	extbook or worksheets	□ 1	\square_2	<u></u>	□ 4
Homework is checked	d in class		□1	\square_2	\square_3	\Box_4
Homework is taken u	p for correction		□1	\square_2	\square_3	\Box_4
Pupils work in groups	in class		□1	\square_2	\square_3	\Box_4
You ask pupils quest	ions in class		□1	\square_2	\square_3	□ 4
Pupils ask you questi	ons in class		□1	\square_2	\square_3	□ 4
Pupils ask each other	Pupils ask each other questions in class			\square_2	\square_3	□ 4
You read aloud to pu	You read aloud to pupils			\square_2	\square_3	□ 4
Pupils suggest subject	Pupils suggest subjects or topics to be covered in class				<u></u>	□ 4
Pupils are encouraged to find things out for themselves					\square_3	
You use video / DVD or audiotapes / CDs in class				\square_2	\square_3	□ 4
You use play to facilitate pupil learning				\square_2	<u></u>	□ 4
Pupils use computer	□ 1	\square_2	<u></u>	□ 4		
You provide different	iated activities, as appr	opriate, to pupils	□ 1	\square_2	<u></u>	□ 4
	unity to engage in hand		□ 1	\square_2	\square_3	□ 4
		nt is the starting point for learning	□ 1	<u></u>	<u></u>	□ 4
You teach pupils as a	whole class		□ 1	\square_2	\square_3	<u>4</u>

	Never	Once a month	Two or th		Once or	Three or for		aily	
		or less	times a m	onth	twice a week	times a wee	ek		
	1	2	3		4	5		6	
13b. D	o the children in t	he Study Child's cl	ass have	use of	a computer in	n their classr	oom?		
		_			No				
					,	 _			
14. Do	the children in the	e Study Child's cla	ss use a c	comput	ter to access	the Internet?			
	Yes□ ₁ No□ ₂								
15 On	15. On average, how many nights per week do you set homework for the children in the Study Child's class?								
	nights								
	ia typical evening end on homework	during the week, h	ow much	time d	o you expect	children in ti	ne Study	Child's class to	
ъþ	end on nomework	. .							
None			<u>]</u> ₁ 31-60						
					nins				
16-30 i	mins		_l₃ More	e than 1	1hr 30 min	• • • • • • • • • • • • • • • • • • • •	6		
17a. H	ow often would vo	ou assess your pup	il's progr	ess usi	ina:				
	on onton mound ye	access your pup	o p. og.	uo	···• ə·				
			We	ekly	Twice a	Monthly	Every	Never/Almost	
	<u> </u>		 -		month		term	Never	
	eacher observation			_1	2	3	4	5	
	eacher-designed to Vork samples, portf		<u> </u>	<u></u> 1	2	3	4	5	
	eacher's questions			<u></u> 1	<u>2</u>	3	<u>4</u>	<u>5</u>	
<u>'</u>	eacher's questions)	L	1		3	4	5	
18. Ho	w much control d	o you feel you have				— wing areas:	do noto	A susset dead	
				No control	•		derate control	A great deal of control	
a. sele	ctina subiects to be	taught		.∏₁					
b. deci	ding about the cont	ent of subjects to be	taught					5	
c. deci	ding about teaching	techniques		. □1	2	3	🗀 4	5	
d. choo	osing textbooks and	other learning mate	rials	·∐¹	2	3		5	
		you teach			2	3		5	
i. Selec	ung the year group	you leach		· 🗀 1	2		14	🔟 5	
		f statements about			indicate if yοι	ı feel each is	true of n	early all, more t	
half, le	ess than half, or or	nly a few pupils in t	he schoo	I.					
					More than	Less than	<u>, </u>		
	Pupils, in	general:	N	early all		half		a few	
	y being at school				2	3]4	
	well-behaved in cla			1	2	3		4	
	w respect for their to			1	2	3		4	
	rewarding to work v			<u> </u>	2	3	<u> </u>	<u> 4</u>	
e. Are	well behaved in the	playground/school y	/ard	1	2	3		4	
20 In 4	neneral what pror	oortion of parents a	ttend						
	a) parent teacher		IU						
		organised by the	school?						
				Nearl	y More	Less	Only a	Not	
				All	than half	than half	few	Applicable	
	a. Parent-teache	r meetings		1_	2	3	4	5	
	D. Other meeting	s organised by the	school	1	2	3	<u></u> 4	<u></u> 5	

13a. How often do the children in the Study Child's class use a computer(s) in the school?

21.	What proportion of	parents would approa	ch you informally to	o discuss their child's progress?

١	learly	More	Less	Only a
	All	than half	than half	few
	П		П	

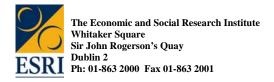
22.	compared with other Primary Schools of your size would you say that, in general, the environment in you	ur
	chool is happier, as happy or less happy for (a) pupils and (b) teachers as in other Primary Schools?	

• • • •		•	` '		•
a. Pupils	Happier	As happy	Le	ess happy	
a. Pupils		2		🔲 3	
b. Teachers	\Box				
D. 100011010		·····		∟.3	
23.In general terms (a) how	w stressed do you	feel by your job a	nd (b) how sat	isfied do you feel v	with your job?
	Ver	y Fairly	Not Very	Not At All	
a. How stressed do you fee	el by your job	 12	3	4	
h Haw estistied do you foo	Jwith your job				
b. How satisfied do you fee	n with your job∟	_ 1 ·····2	3	4	

Thank you very much for having completed this part of Growing Up In Ireland

We would now like you to complete a questionnaire (one of the green ones) in respect of each Study Child who has been selected from your class(es) for inclusion in the project

Principal's Questionnaire





Growing Up in Ireland – the national longitudinal study of children STRICTLY CONFIDENTIAL

PRINCIPAL'S QUESTIONNAIRE

						Г	-					1
School ID			S	School Roll	No.							
Study Child's I	D within Scl	hool			Roll I	Number o	of Study C	Child				
Teacher's ID w	ithin Schoo	ol [Date:		day	mth				
		ı		_			,					
Growing Up in understanding of which factors at results of the stuin the future. The Department association with and Science is read Social Resear Your school is of strictest confident An information of strictest and strictest score in the strictest sc	of all aspects ffect a child's udy will be us t of Health the Departm epresented ch Institute (ne of those r lence.	of children s developmed by government of Socon the Stee (ESRI) and randomly s	and their denent and mernment to is funding cial & Family ering Group The Childre elected to p	evelopment ake for a he develop poli the study Affairs and which overs en's Researd articipate in	. It will exealthy are cies and through the Censees the chart the stud	xamine hond happy I intervent the Office tral Statis study. A ge at Trinit y. All info	ow childre childhood tions to subset of the stics Office group of ry College ormation	n develor for for support che Minister e. The E esearch Dublin i provide	op over a less nildren for Cl Departn ers led s carry	time happy and the hildren nent co by the ing ou	and ic y one. heir fa n (OM of Edu e Eco ut the s	dentify The milies (IC) in cation nomic study.
1. Are you male	e or female?	Male		Female	🗀2							
2. To which age	e group do y	you belon	g?									
20 - 29	yrs □ ₁	30 - 39	- 9 yrs □₂	40 - 49	yrs. \square_3	50	- 59 yrs .	∏₄ 60	yrs or	older		
3. For how mar			-		,		, ,	<u> </u>				
(a) in this so		-			(b) in	other Pri	mary Sch	nools?		yea	ars	
4. How many b	oys and hov	w many gi	rls are enro	olled in the	school?							
	Boys		Girl	s		To	tal Pupils					
5. In addition to	o vour dutie	s as Princ	inal, do voi	u have a tea	 achina c	lass assi	ianed to v	vou?				
	, , c			∏₁	_		-	,				
C. Have many for	. <i>II 4</i> ;maa amal	nout times		_							امداء	
6. How many fu many are fem		part-time	teachers w	ork in this s	school?	Please II	ndicate n	ow man	iy are i	naie a	and n	iow
, ,		Teachers	3	Full-tir	ne	Pa	rt-time					
		Male										
		Female										
		Total										
7. Excluding yo	ourself, how	many <i>full</i>	<i>l-time</i> and μ	o <i>art-tim</i> e ad	ministra	ative staf	f work in	your so	:hool?			
Full-time adr	min. staff			art-time adı				_				
		[If none,	please write	e none. Do r	not leave	blank]						
8. Approximate the number e						in the fo	llowing c	apacitie	es? Ple	ase i	ndica	te
					Full	-time	Par	t-time				
	Learni	na support	/ resource t	teachers	ı uli	anno	i ai	· iiiii				
		age support										
		al needs as										
		teaching as										

9. How many rooms (including prefabs of	etc.) are us	sed as classro	oms in the sch	100l?	_ classrooms
10. Of these, how many portable classro	oms (pref	abs) are there	in the school	?	portable classrooms
11. How many classes (across all year-g	roups) are	e there in the s	chool?		_ classes
12. Approximately how many pupils is the	ne school	designed for?	<u> </u>	children	
13. In which year was the school built?			Yea	r	
14. Compared to other Primary Schools are the school's resources in each of	in the cou	intry how adeq			
a. Number of teachers	Г			0000	
b. Number of classrooms	Γ	, ,			
c. Books and worksheets]		·		4
d. Computing facilities					
e. Arts and crafts facilities					
f. Sports facilities					
g. Music facilities					
h. Playground					
i. Mathematics resources / facilities					
j. Library / media centre					
k. Staff room					
I. Toilet facilities					
m. Learning support provision					
n. After-school facilities (e.g. homework clu					
o. Administrative support					
p. Condition of the school building, classroo					
q. Facilities for children with disabilities	[<u>1</u>	2	3	4
15. Does the school provide		_		_	_
a) a 'breakfast club'		ry day □₁		. —	. No
b) <u>free</u> school meals at lunchtime	Yes, eve	ry day □ ₁	Yes, some d	lays□₂	. No
16. Approximately how many computers17. Of these, how many can be used by				o <i>lely</i> by adm	·
staff:					
	_ used by	the pupils			
18. Does the school have a dedicated co	omputer ro	oom for pupils?	? Yes	1	No2
19. In your opinion, how important is ea	ch of the f Very	ollowing to <u>the</u> Fairly	<u>e ethos</u> of the Not	school? Not	
i	mportant	important	important	sure	
a. Sports	•	•	•	4	
b. Religion					
c. Music				 	
d. Drama				 	
e. Involvement with the community				 	
f. Involvement with parents / guardians				 	
g. Social justice / concern for disadvantage					
h. Environmental awareness					
i. Irish language and culture					

(a) in the evenings during the we			n time?
	Yes 1 Yes 1 Yes 1	No2 No2 No2	
21. Approximately how many of eac If none, please write 'NONE' – do Foreign-national pupils	not leave blank	the same child car	be recorded more than once.
Pupils of families from the Travelling C	community		(Number)
Pupils with language difficulties (where	e native language is	other than English /	Irish) (Number)
Pupils with physical / sensory disabilitie	es		(Number)
Pupils with learning / intellectual disabi	ilities		(Number)
22. Approximately, what is the Aver	age Daily Attenda	nce for your school	this year (2006 / 2007)?
% Average Daily Atter	ndance (OR	Average number attending daily
23. What percentage of pupils misse figures)	ed 20 days or more		academic year (as per the NEWB
24. Approximately what percentage that is, live within about 20 mi	nutes walking dist	ance of the school	%
PrincipalClassroom TeacherLearning support / resource teacher	ee tick all that apply]		en with emotional / behavioural
	nately what propo oural difficulties a e to indicate appro	ortion of pupils in as to adversely important important important in a serie of the contract of the contract in a serie of the co	age of children with each problem
40%	None	e 1688 th	an 10% 10-25% 26-40% More than
a) Literacy Problems b) Numeracy Problems c) Emotional / Behavioural problen	1		
27. Does the school have a Home-S	chool Community	Liaison Co-ordinate	or? Yes
28. Over the past five years, has the	_		
•	eased	•	/ stable□₃
29. Are all of the pupils who apply to	o this school aene	rally accepted? Yes	S ☐ → Go to Q.31 NO ☐ 2 → Go to Q.30
30. What criteria are used to admit p			
Other Parents Proximity siblings attended to the in the the Perfo school school school on	ormance Date of tests application		Other (Please specify below)

31. Are there any other local schools to which pu	pils in y	our school m	ight go? Yes	1 No2
32. In general, do more pupils apply to come to th	is scho	ol than there	are places availa	ıble?
Yes]1	No	2	
33. If there is more than 1 class in any year-group	, on wh	at basis are p	upils in the scho	ol allocated to classes?
Randomly / alphabetically $\underline{\square}_{\underline{1}}$				3
Only 1 class per year-group	Oth	ner [please spe	ecify] .
34. Does the school hold formal parent-teacher m	eetings	at least once	per year? Yes	1 No2
35. Approximately what percentage of parents att	end par	ent-teacher m	neetings?	per cent
36. How important is each of the following in the	school a	as a <i>curricula</i>	r activity?	
Very important	Fairly	important	Not important	Not sure
a. Physical Education / Sport ☐₁		2	3	4
b. Music ₁				
c. Speech and Drama				
d. Environmental Awareness 1			3	
e. Awareness of Social Justice		<u></u>	3	4
f. Scientific education		2	3	4
37. And how important is each of the following in	the sch	ool as an <i>ext</i>	ra-curricular activ	vitv?
Very important				Not sure
a. Physical Education / Sport			3	4
b. Music				
c. Speech and Drama				
d. Environmental Awareness		2	3	4
e. Awareness of Social Justice		2	3	4
f. Scientific education		<u>2</u>		
38. To what extent are the following forms of disc				Never
a. Suspension				
b. Expulsion / permanent exclusion	□1			
c. Extra classwork				
d. Extra homework				
e. Writing of 'lines'				
f. Detention				
g. Exclusion from sports or other popular activities				
h. Verbal (phone or otherwise) report to parents				
i. Written report to parents	1	2	3	4
j. Cancellation of popular lesson e.g. art			3	4
k. Warning card system	1	2	3	4
I. Other (specify)	1	2	3	4
39. Does the school have a written discipline police	cy? Yes	s □1 No	D	.41
40. To what extent were the following involved in	develor	ning this polic	v/2	
•	-	•	٠	
To a great extent To s	some ext	terit NO	ot at all	
a. Teachers	<u> </u> 2			
c. Pupils	2			
d. Board of Management			🗔 3	
41. To what extent is bullying a problem in your s	chool?		.	
A major problem	olem		No problem at a	all□3
42. Does your school have an explicit anti-bullyin			No	
43. Does your school have a written policy on bul	iying?	Yes	□ ₁ No	2

	nearly all	than half	than half	only a few
. Teachers are positive about the school	1	2		4
. Teachers get a lot of help and support from colleagues	1	2		4
. Teachers are open to new developments and challenges	1	2		 4
. Teachers are eager to take part in in-service training		2	3	4
45. Compared with other Primary Schools of your size running the school are? [Please tick one box only]	-	-		
Much greater than in Slightly greater than About t				less than in
other schools in other schools oth	er schools	other schools	s otne	er schools
	3	4	□5	
46. What makes you say that? [Please describe as				
47. Compared with other Primary Schools of your size school is happier, as happy or less happy for pupils a	s in other Pri	imary Schools		ironment in you
	s in other Pri	imary Schools		ironment in you

44. Please indicate the extent to which you believe each of the following to be true of teachers in your school.

True of True for more True for less True of

Thank you very much for having completed this part of Growing Up in Ireland

CONSISTENCY CHECKS IN THE MOTHER/ LONE FATHER QUESTIONNAIRE

Hard checks

About person 1 in Relationship Grid

What is your relationship to the Study Child?

- Mother/Lone Father cannot be the Husband/Wife of the Study Child
- Mother/Lone Father cannot be the Partner of the Study Child
- Mother/Lone Father cannot be the Son/Daughter of the Study Child
- Mother/Lone Father cannot be the Step-Son/Daughter of the Study Child
- Mother/Lone Father cannot be the Adoptive Son/Daughter of the Study Child
- Mother/Lone Father cannot be the Foster Son/Daughter of the Study Child

What best describes your current economic status?

Mother/Lone Father cannot be in Pre-school

About person 2 in Relationship Grid

What is the Study Child's relationship to the respondent?

- Study Child cannot be the Husband/Wife of the respondent
- Study Child cannot be the Partner of the respondent
- Study Child cannot be the Parent of the respondent
- Study Child cannot be the Step-parent of the respondent
- Study Child cannot be the Adoptive Parent of the respondent
- Study Child cannot be the Foster Parent of the respondent
- Study Child cannot be the Parent-in-law of the respondent
- Study Child cannot be the Grandparent of the respondent

MMB19. How many of these accidents involved bone fractures or breaks?

 Number of accidents which were bone fractures or breaks cannot be greater than the total number of accidents at B18

MMC5. Why did the Study Child not get the medical care or treatment?

• Can't all be 'No'. Must choose 'Yes' to at least one option from the list. Alternatively, revise answer to filter question C4

MMC7. Why did the Study Child not get the dental care or treatment?

• Can't all be 'No'. Must choose 'Yes' to at least one option from the list. Alternatively, revise answer to filter question C6

MMC11. Has the Study Child ever been given any treatment for the problem?

- All cells can't be empty. Must CODE at least one option from the list. Alternatively, revise answer to filter question C10
- Can't be 'Laser treatment' and 'No treatment'
- Can't be 'Surgical operation' and 'No treatment'
- Can't be 'Patch' and 'No treatment'
- Can't be 'Glasses' and 'No treatment'
- Can't be 'Other' and 'No treatment'

MMC13. Has the Study Child ever been given any treatment for the problem?

- All cells can't be empty. Must CODE at least one option from the list. Alternatively, revise answer to filter question C12
- Can't be 'Hearing aid' and 'No treatment'
- Can't be 'Grommets' and 'No treatment'
- Can't be 'Cochlear implant' and 'No treatment'
- Can't be 'Other' and 'No treatment'

MMC15. In which area does the child have difficulties? What speech problems does the Study Child have?

 All cells can't be empty. Must CODE at least one option from the list. Alternatively, revise answer to filter question C14

MMC17. What supports does the Study Child require?

• Can't all be 'No'. Must choose 'Yes' to at least one option from the list. Alternatively, revise answer to filter question C16

MMD4. Which of the following does the Study Child usually eat?

• All cells can't be empty. Must CODE at least one option from the list. Alternatively, revise answer to filter question D3

MMD6. Who would usually eat with the Study Child at that meal?

• All cells can't be empty. Must CODE at least one option from the list. Alternatively, revise answer to filter question D5

MMH1. Has the Study Child ever experienced any of the following?

- All cells can't be empty. Must CODE at least one option from the list.
- Can't be 'None of the above' and any other category

MMJ19. What form did the bullying take?

 All cells can't be empty. Must CODE at least one option from the list. Alternatively, revise answer to filter question J18

MMJ20. What form did the bullying take?

• All cells can't be empty. Must CODE at least one option from the list

MMJ22. What is the nature of the difficulty or disorder?

 All cells can't be empty. Must CODE at least one option from the list. Alternatively, revise answer to filter question J21

Soft checks

About person 1 in Relationship Grid

What best describes your current economic status?

• If the Mother/Lone Father indicates that they are in School/Education, this will bring up a soft check

MMB1. How much did the Study Child weigh at birth?

• Entering a blank at 'Pounds' and a blank at 'Kilos' will bring up a soft check

MMB9. For how many months or weeks was the Study Child breastfed?

• Entering a blank at 'Months' and a blank at Weeks will bring up a soft check

MMF9. What is your height without shoes?

• Entering a blank at 'Feet' and a blank at 'Metres' will bring up a soft check

MMF10. What is your weight without clothes and shoes?

• Entering a blank at 'Stone' and a blank at 'Kilos' will bring up a soft check

MML13. How many hours do you normally work per week, including any regular overtime work? If you work at more than one job, please include the hours in all jobs?

• Entering a value of 45 hours or more per week will bring up a soft check

MML22b. On average, how many hours per week do you work in that part-time job?

- Entering a value of 35 hours or more per week will bring up a soft check. If respondent works 35 hours or more per week, check if they are in full-time employment. If so, may need to revise answer to L12
- Entering a value of 35 hours or more per week will bring up a soft check. If respondent works 35 hours or more per week, check if they are in full-time employment. If so, may need to revise answer to L12

CONSISTENCY CHECKS IN THE FATHER/ PARTNER QUESTIONNAIRE

Hard checks

FD5. Parents do many things for their children. Of the list of things below, which 3 do you think are the most important for you as a parent to do? Please rank them from 1 (most important), 2 (second most important) and 3 (third most important)

• This is a ranking check. Can't select the values '1', '2' or '3' more than once.

Soft checks

FE18b. On average, how many hours per week do you work in that part-time job?

Entering a value of 35 hours or more per week will bring up a soft check. If respondent works 35 hours or more per week, check if they are in full-time employment. If so, may need to revise answer to E8

CONSISTENCY CHECKS IN THE CHILD MAIN QUESTIONNAIRE

Hard checks

CQ10. What do you use it for?

• Can't all be 'No'. Must choose 'Yes' to at least one option from the list. Alternatively, revise answer to filter Question 9

CQ12. Here are some things that children could do in their free time. Can you please tell me which of these you like to do best, second best and third best

• This is a ranking check. Can't select the values '1', '2' or '3' more than once

CQ28. What pets do you have?

All cells can't all be empty. Must CODE at least one option from the list. Alternatively, revise answer to filter Question 27